


Hoosier Park - November 30th, 2024 - Races [1](#), [2](#), [3](#), [4](#), [5](#), [6](#), [7](#), [8](#), [9](#), [10](#), [11](#), [12](#), [13](#)

 [Help](#)
Race 1 - Hoosier Park - 11/30/2024


 Purchase past performance programs for this card
 Standard ([Condensed](#) - [10 Line](#)) Platinum ([Condensed](#) - [12 Line](#) - [Xtra](#)) 
GAIT: Trot **DIST:** 1 Mile **PURSE:** \$6,000 **POST TIME:** 7:00

CONDITIONS: N/W 1 Ext PM Race or \$6,500 Lifetime to be claimed for \$16,000 (FM \$17,000)(W/A) (nw last 4 allow 1 win) AE: TM Rating of 66.5 or lower NO. 10 STARTS FROM 2ND TIER OFF TIME 7:08

PP	Horse	M/L Odds	Starts	W	P	S	Year To Date Best Time	Earnings	Driver	Trainer	Claim Price
1	Helpingistheway	20/1	21	1	1	2	2:00.1S	\$9,755	Loney, Logan	Loney, Donna	\$24,000
2	Gold Gem	20/1	10	0	0	2		\$3,450	Peterson, Mike	Miller, Harry	\$37,400
3	Mr Jessies Express	20/1	29	0	2	4		\$12,190	Hostetler, Lavern	Hostetler, Lavern	
4	Helpful Nonna	2/1	29	1	9	7	1:55.3S	\$35,245	Tetrack, Trace	Herrera, Edgar	\$24,650
5	Illini Diva	3/1	24	6	4	2	1:57.2M	\$40,449	Bates, Brandon	Miller, Kevin	\$28,900
6	Navy Steel	15/1	12	0	0	2	Q2:01.0M	\$3,705	Oosting, Michael	Searle, Steven	\$24,000
7	Ya Caught	8/1	2	0	0	1		\$720	Ross, Jordan	Quevedo, Luis	\$24,000
8	Swan Appeal	4/1	7	1	0	1	1:58.0S	\$4,790	Wilfong, Kyle	Miller, Erv	\$24,650
9	Uncle Archie	12/1	33	8	6	3	1:58.0M	\$30,262	Coy, Clint	Rideout, Doug	
10	Thom Cruise	20/1	16	0	3	2		\$26,575	Plano, Luke	Plano, Luke	\$28,900


 **HarnessPro Tip** - Illini Diva has the highest earnings per start lifetime in this race of \$2,038 - Purchase [HarnessPro](#) for this card

 Get free harness selections inside the [Players Club](#)
Race 2 - Hoosier Park - 11/30/2024


 Purchase past performance programs for this card
 Standard ([Condensed](#) - [10 Line](#)) Platinum ([Condensed](#) - [12 Line](#) - [Xtra](#)) 
GAIT: Trot **DIST:** 1 Mile **PURSE:** \$6,500 **POST TIME:** 7:24

CONDITIONS: N/W \$1,601 (FM \$1,751) in last 4 starts (nw L3 allow \$300) (last start can't be in nw \$6,000 L4/L5 or higher) NO COUPLED ENTRIES (IHRC RULES) OFF TIME 7:30

PP	Horse	M/L Odds	Starts	W	P	S	Year To Date Best Time	Earnings	Driver	Trainer	Claim Price
1	Jesse V	20/1	28	1	2	0	1:57.1S	\$10,171	De Long, John	P'Pool, Mark	
2	Lyndy's Navigator	10/1	27	5	2	4	1:55.0S	\$38,455	Peterson, Mike	Kieninger, John Jr	
3	Easter Jack	4/1	27	3	4	3	1:55.0S	\$44,800	Bates, Brandon	Burke, Ron	
4	Land Of Freedom	7/2	24	0	4	3		\$20,434	Ross, Jordan	Reeser, Robert	
5	Nostalgic	12/1	21	1	2	2	1:56.3S	\$13,773	Wilfong, Kyle	Shetler, Dan	
6	Threefiftytwo	6/1	30	2	1	7	1:54.1S	\$31,084	Plano, Rick	Plano, Rick	
7	Kid Tyler	3/1	30	2	4	5	1:53.3S	\$32,253	Tetrack, Trace	Tetrack, Tom T	
8	Dash Of Luck	4/1	23	2	4	2	1:53.2S	\$27,206	Macomber, Ricky Jr	P'Pool, Mark	

 **HarnessPro Tip** - Dash Of Luck has the highest avg speed in this race of 86 - Purchase [HarnessPro](#) for this card

 Check out the hot harness handicappers inside the [Players Club](#)
Race 3 - Hoosier Park - 11/30/2024

 Purchase past performance programs for this card
 Standard ([Condensed](#) - [10 Line](#)) Platinum ([Condensed](#) - [12 Line](#) - [Xtra](#)) 
GAIT: Pace **DIST:** 1 Mile **PURSE:** \$9,500 **POST TIME:** 7:48

CONDITIONS: Fillies & Mares-Winners of 2 but not more than 4 (IS & 3yo 5) Ext PM Races or \$27,500 LT to be claimed for \$27,000 (nw L3 allow 1 win) AE: FM - N/W 2 (IS & 3yo 3) Ext PM Races or \$30,000 LT (no tag) NO. 10 STARTS FROM 2ND TIER OFF TIME 7:52

PP	Horse	M/L Odds	Starts	W	P	S	Year To Date Best Time	Earnings	Driver	Trainer	Claim Price
1	Hungry Girl	2/1	10	6	2	0	1:52.4M	\$27,450	De Long, John	Stohler, Trent	
2	Sweet Tell	6/1	28	1	5	5	1:51.2S	\$36,852	Macomber, Ricky Jr	Macomber, Jamie	\$39,150
3	Bj's Mj	20/1	24	4	2	2	1:53.2S	\$22,187	Putnam, Joey	Putnam, Joe	
4	Sweet Dee	20/1	18	5	2	1	1:53.3S	\$26,840	Wilfong, Kyle	Hochstetler, Jay	
5	Red Clover	10/1	15	0	4	3		\$7,535	Peterson, Mike	Hays, Carroll	
6	Amsterdam	5/2	4	1	1	0	1:53.2S	\$7,885	Bates, Brandon	Miller, Erv	
7	Brooklets Sonic	20/1	15	4	1	0	1:53.0S	\$17,610	Miller, Lewayne	Taylor, Robert	
8	Dry Creek Princess	12/1	15	1	1	3	1:54.0S	\$13,002	Ross, Jordan	Taylor, Robert	
9	Martz Renee	8/1	28	3	6	3	1:52.1S	\$33,612	Oosting, Michael	Eash, Don	\$39,150
10	Specialandiknowit	8/1	12	2	1	1	1:52.4S	\$23,720	Tetrack, Trace	Searle, Steven	\$45,900

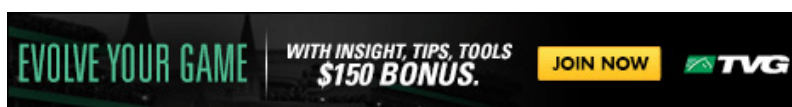
 **HarnessPro Tip** - Sweet Tell has the highest composite pace in this race of 82 - Purchase [HarnessPro](#) for this card

 Access the free StatsMaster utility inside the [Players Club](#)

Purchase past performance programs for this card

Race 4 - Hoosier Park - 11/30/2024Standard ([Condensed](#) - [10 Line](#)) Platinum ([Condensed](#) - [12 Line](#) - [Xtra](#))**GAIT:** Pace **DIST:** 1 Mile **PURSE:** \$8,200 **POST TIME:** 8:12**CONDITIONS:** Winners of 2 but not more than 4 Ext PM Races or \$27,500 LT to be claimed for \$27,000 (W/A) (nw L3 allow 1 win) NO. 10 STARTS FROM 2ND TIER NO COUPLED ENTRIES (IHRC RULES) OFF TIME 8:14

PP	Horse	M/L Odds	Year To Date					Earnings	Driver	Trainer	Claim Price
			Starts	W	P	S	Best Time				
1	Isitlikeittell	15/1	19	1	3	5	1:53.0S	\$18,285	Wilfong, Kyle	Leonard, Ross	\$33,750
2	Shipwrecked	20/1	7	2	1	1	1:54.2S	\$8,970	Ross, Jordan	Herrera, Edgar	\$40,500
3	Soul Rocker	7/2	21	3	3	4	1:51.1S	\$34,146	Wrenn, Peter	Wrenn, Melanie	\$40,500
4	I Understand	25/1	41	16	13	5	1:52.3M	\$56,246	Plano, Luke	Plano, Luke	\$40,500
5	Joy In Mudville	5/2	17	4	5	1	1:51.3S	\$31,334	Oosting, Michael	George, Tyler	\$40,500
6	On Time Ted	9/2	21	2	2	2	1:51.2S	\$22,757	Tetrack, Trace	George, Tyler	\$40,500
7	Rockin Cosette	4/1	27	5	5	5	1:52.2S	\$55,296	De Long, John	Stohler, Trent	\$40,500
8	Jn Wild Flight	20/1	13	2	0	4	1:53.1F	\$13,560	Bates, Brandon	Bowman, Craig	\$33,750
9	Five Smooth Stones	15/1	23	4	2	2	1:51.4S	\$21,991	Taylor, Robert	Taylor, Robert	\$40,500
10	Freds Finale	10/1	14	2	4	2	1:53.0S	\$19,577	Miller, Lewayne	Dillon, Britney	\$40,500

**HarnessPro Tip** - Joy In Mudville has the highest earnings per start lifetime in this race of \$1,885 - Purchase[HarnessPro](#) for this card

Purchase past performance programs for this card

Race 5 - Hoosier Park - 11/30/2024Standard ([Condensed](#) - [10 Line](#)) Platinum ([Condensed](#) - [12 Line](#) - [Xtra](#))**GAIT:** Trot **DIST:** 1 Mile **PURSE:** \$9,500 **POST TIME:** 8:36**CONDITIONS:** N/W \$3,501 (FM \$3,751) in last 4 starts (nw L3 allow \$400) AE: N/W \$975 Per Start in 2024 (min 15 starts) AE: N/W \$5,501 (mares \$6,001) last 4 starts (nw L3 allow \$400) OR N/W \$1,251 P/S in 2024 (min 15 starts) draw outside OFF TIME 8:36

PP	Horse	M/L Odds	Year To Date					Earnings	Driver	Trainer	Claim Price
			Starts	W	P	S	Best Time				
1	Double A Goldrush	12/1	27	3	4	5	1:55.3S	\$37,739	Wilfong, Kyle	Leonard, Ross	
2	Meadowbrook Mark	15/1	23	4	2	2	1:54.3S	\$23,569	Bates, Brandon	Hauck, Nikki	
3	Bluebird Yoshi	8/1	20	0	5	3		\$20,211	Ross, Jordan	Lyons, Darryl	
4	Southwind Cherry	8/5	26	6	4	4	1:52.0S	\$91,780	Tetrack, Trace	Cullipher, Jeff	
5	Sweet Boy Ben	8/1	27	2	3	5	1:54.3S	\$34,410	De Long, John	Cullipher, Jeff	
6	Toy's For You	7/2	33	5	7	6	1:53.3S	\$82,658	Plano, Luke	Plano, Rick	
7	Marys Magic	5/1	26	2	4	4	1:54.0S	\$25,898	Waldron, Kiwon	Reeser, Robert	
8	Graceful Lilly	12/1	30	4	3	4	1:54.3S	\$39,706	Oosting, Michael	Reeser, Robert	

**HarnessPro Tip** - Southwind Cherry has the highest power rating in this race of 87.1 - Purchase [HarnessPro](#) for this cardGet free harness selections inside the [Players Club](#)

Purchase past performance programs for this card

Race 6 - Hoosier Park - 11/30/2024Standard ([Condensed](#) - [10 Line](#)) Platinum ([Condensed](#) - [12 Line](#) - [Xtra](#))**GAIT:** Pace **DIST:** 1 Mile **PURSE:** \$6,000 **POST TIME:** 9:00**CONDITIONS:** TM Classification Rating of 74.5 or lower (winners this class or higher in last start NE) (FM draw ins) NO. 10 STARTS FROM 2ND TIER OFF TIME 8:58

PP	Horse	M/L Odds	Year To Date					Earnings	Driver	Trainer	Claim Price
			Starts	W	P	S	Best Time				
1	Rosarito Beach N	6/1	25	4	1	1	1:53.1S	\$24,295	Peterson, Mike	Stohler, Trent	
2	Pleshette	20/1	15	0	0	0		\$1,890	Oosting, Michael	Crisler, Randy D	
3	Under The Desk	4/1	31	4	3	10	1:52.3F	\$29,002	Ross, Jordan	Stohler, Trent	
4	Cantfindmywayhome	6/1	15	2	1	2	1:57.2S	\$12,052	De Long, John	Schwartz, Ben	
5	Aviator	10/1	30	2	2	3	1:52.2S	\$18,456	Plano, Luke	Plano, Rick	
6	Gamblinforalivin	20/1	2	0	0	0		\$0	Miller, Lewayne	P'Pool, Mark	
7	Winwood Mac	20/1	8	0	1	0	Q1:58.2H	\$5,670	Putnam, Joey	Brewer, Daniel	
8	Indiana Cam	3/1	20	2	1	2	1:53.1F	\$19,267	Tetrack, Trace	Mc Quinn, Scott	
9	Td's Legacy	12/1	21	3	4	4	1:53.3F	\$17,278	Bates, Brandon	Gregory, Art Jr	\$5,000
10	Sugar And Spite	7/2	31	5	8	4	1:53.0S	\$33,404	Wilfong, Kyle	Wolin, Bernie	

**HarnessPro Tip** - Aviator has the highest avg class in this race of 79 - Purchase [HarnessPro](#) for this cardCheck out the hot harness handicappers inside the [Players Club](#)

Race 7 - Hoosier Park - 11/30/2024

Purchase past performance programs for this card
Standard ([Condensed](#) - [10 Line](#)) Platinum ([Condensed](#) - [12 Line](#) - [Xtra](#))

**GAIT:** Pace **DIST:** 1 Mile **PURSE:** \$10,000 **POST TIME:** 9:24

CONDITIONS: **THE CLEOPATRA`S BARGE** FILLIES/MARES with TM classification of 73.5 or lower up to and inc. 11/16/24 (FINAL) (must have raced in elim) NO. 10 STARTS FROM 2ND TIER NO COUPLED ENTRIES (IHRC RULES) OFF TIME 9:20

PP	Horse	M/L Odds	Starts	W	P	S	Year To Date Best Time	Earnings	Driver	Trainer	Claim Price
1	Jd's Queen Lori	8/1	32	4	2	10	1:53.1S	\$24,140	Waldron, Kiwon	Herrera, Hector	
2	Kitty Wampus	12/1	17	1	2	1	1:55.4F	\$10,068	Plano, Luke	Plano, Luke	
3	Straight Denim	20/1	8	0	0	1	Q1:58.0S	\$1,320	Ross, Jordan	Quevedo, Luis	
4	Maddie's Jet Lady	9/2	32	3	5	9	1:53.0S	\$24,634	Tetrick, Trace	Tetrick, Tom T	
5	Northern Lucky Lei	12/1	22	2	1	3	1:56.3M	\$13,062	Taylor, Robert	Poindexter, Larry	
6	Rock Of Angels	12/1	25	1	3	4	1:59.2H	\$15,579	Wilfong, Kyle	Roedl, Jacob	
7	Not So Evil	9/5	35	5	6	5	1:53.3S	\$31,893	De Long, John	Stohler, Trent	
8	Ideal's Nicole	12/1	28	1	2	1	1:55.0M	\$8,599	Peterson, Mike	Herrera, Hector	
9	Fancy Rigglin	20/1	29	1	2	0	1:53.2S	\$10,149	Oosting, Michael	Tetrick, Tom T	
10	Sweet Sandy	7/2	28	3	12	4	1:53.2S	\$43,865	Bates, Brandon	Rucker, Ken	



HarnessPro Tip - Maddie's Jet Lady has the highest avg class in this race of 74 - Purchase [HarnessPro](#) for this card

Access the free StatsMaster utility inside the [Players Club](#)

Race 8 - Hoosier Park - 11/30/2024

Purchase past performance programs for this card
Standard ([Condensed](#) - [10 Line](#)) Platinum ([Condensed](#) - [12 Line](#) - [Xtra](#))

**GAIT:** Pace **DIST:** 1 Mile **PURSE:** \$15,200 **POST TIME:** 9:48

CONDITIONS: Fillies and Mares Open 3 / Open 4 NO. 10 STARTS FROM 2ND TIER (50% of net pool C/O if no single winner) NO COUPLED ENTRIES (IHRC RULES) OFF TIME 9:42

PP	Horse	M/L Odds	Starts	W	P	S	Year To Date Best Time	Earnings	Driver	Trainer	Claim Price
1	Soft Spot	8/1	23	3	4	3	1:51.2S	\$74,745	Putnam, Joey	Haynes, Walter Jr	
2	Longwood Lolly	12/1	29	3	4	4	1:52.0S	\$33,610	Oosting, Michael	Selby, Brett	
3	Defining Moment	5/1	21	3	4	4	1:50.2F	\$140,995	Ross, Jordan	Burke, Ron	
4	Style For A Mile	20/1	31	4	4	6	1:50.3S	\$86,957	Waldron, Kiwon	Cullipher, Jeff	
5	Splash Of Pink	20/1	33	2	4	4	1:52.1S	\$32,828	Plano, Rick	Plano, Rick	
6	Love Me Hill	6/1	33	3	6	5	1:50.4S	\$57,266	Bates, Brandon	Haynes, Walter Jr	
7	Anna Love N	4/1	23	4	6	2	1:50.1S	\$60,288	Wilfong, Kyle	George, Tyler	
8	Grace Rocks	5/1	25	7	3	4	1:51.0F	\$70,411	Miller, Lewayne	Dillon, Britney	
9	A Girl That Twirls	3/1	28	5	8	1	1:50.0S	\$83,816	Tetrick, Trace	George, Tyler	
10	Maluka Miss N	10/1	13	2	5	3	1:51.3	\$29,284	De Long, John	Essig, Melissa	



HarnessPro Tip - A Girl That Twirls has the highest composite pace in this race of 91 - Purchase [HarnessPro](#) for this card

**Race 9 - Hoosier Park - 11/30/2024**

Purchase past performance programs for this card
Standard ([Condensed](#) - [10 Line](#)) Platinum ([Condensed](#) - [12 Line](#) - [Xtra](#))

**GAIT:** Pace **DIST:** 1 Mile **PURSE:** \$10,000 **POST TIME:** 10:12

CONDITIONS: Fillies and Mares-N/W \$5,001 in the L4 starts (nw L3 allow \$400) AE: FM-N/W 6 Ext PM Races or \$55,000 Lifetime AE: FM-IN Sired-Non Winners of \$5,000 in 2024 OFF TIME 10:04

PP	Horse	M/L Odds	Starts	W	P	S	Year To Date Best Time	Earnings	Driver	Trainer	Claim Price
1	Ever A Jk	15/1	2	0	0	1		\$1,920	De Long, John	Miller, Zachary	
2	Jk's Shining Star	5/2	34	5	4	5	1:51.2S	\$59,055	Tetrick, Trace	Crisler, Randy D	
3	Mystical Glance	20/1	20	5	0	3	1:51.0F	\$32,200	Bates, Brandon	Graber, Henry Jr	
4	Blue Point	3/1	20	2	0	5	1:51.3F	\$70,581	Wilfong, Kyle	Cullipher, Jeff	
5	The Pantheist A	2/1	25	4	1	8	1:52.1F	\$59,675	Macomber, Ricky Jr	Macomber, Jamie	
6	Ain't She Special	15/1	27	7	5	3	1:51.4M	\$55,967	Plano, Luke	Plano, Luke	
7	Tell The Dream	7/2	29	4	5	2	1:51.3F	\$44,706	Ross, Jordan	Taylor, Robert	



HarnessPro Tip - Blue Point has the highest earnings per start lifetime in this race of \$5,581 - Purchase [HarnessPro](#) for this card

Get free harness selections inside the [Players Club](#)

Race 10 - Hoosier Park - 11/30/2024Purchase past performance programs for this card
Standard ([Condensed](#) - [10 Line](#)) Platinum ([Condensed](#) - [12 Line](#) - [Xtra](#))**GAIT:** Pace **DIST:** 1 Mile **PURSE:** \$7,000 **POST TIME:** 10:36**CONDITIONS:** **THE CAESAR`S PALACE** TM classification rating of 73.5 or lower up to and inc. 11/16/24 (CONSOLATION) (must have raced in elim) NO. 10 STARTS FROM 2ND TIER NO COUPLED ENTRIES (IHRC RULES) OFF TIME 10:26

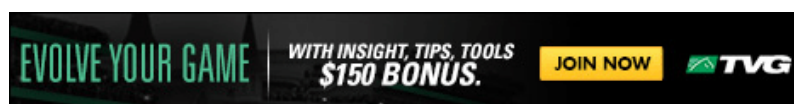
PP	Horse	M/L Odds	Starts	W	P	S	Year To Date Best Time	Earnings	Driver	Trainer	Claim Price
1	Allegheny Hanover	15/1	31	1	3	8	1:56.4M	\$17,603	De Long, John	Herrera, Edgar	
2	Seriously Feared	3/1	27	1	1	3	1:54.1S	\$10,209	Wright, A J	Taylor, Robert	
3	Aracache Can Dance	5/2	26	2	0	2	1:54.3S	\$11,286	Tetrack, Trace	Wolin, Bernie	
4	Friendly's Scooter	20/1	9	0	1	2	Q2:00.1H	\$2,964	Bates, Brandon	Whitsell, Cheryl	
5	Heat Check	20/1	26	2	5	3	1:54.4F	\$23,305	Loney, Logan	Loney, Donna	
6	Topville Alexander	7/2	27	2	2	4	1:51.4S	\$12,973	Peterson, Mike	Hatton, Randy	
7	Jn Dominator	5/1	12	0	3	0		\$5,181	Waldron, Kiwon	Lehman, Davy	
8	Hes All Yourself	20/1	42	2	7	7	1:57.0H	\$21,498	Ross, Jordan	Haimes, Terry	
9	Tint Of Mint	20/1	28	3	3	5	1:53.4S	\$23,196	Coy, Clint	Haimes, Terry	
10	Fox Valley B Gump	20/1	25	2	4	4	1:58.4H	\$5,688	Miller, Lewayne	Miller, Harry	

**HarnessPro Tip** - Friendly's Scooter has the highest composite pace in this race of 73 - Purchase [HarnessPro](#) for this cardCheck out the hot harness handicappers inside the [Players Club](#)**Race 11 - Hoosier Park - 11/30/2024**Purchase past performance programs for this card
Standard ([Condensed](#) - [10 Line](#)) Platinum ([Condensed](#) - [12 Line](#) - [Xtra](#))**GAIT:** Trot **DIST:** 1 Mile **PURSE:** \$21,000 **POST TIME:** 11:00**CONDITIONS:** Open 1 / Open 2 (pp`s 8-9 drawn) NO COUPLED ENTRIES (IHRC RULES) OFF TIME 10:48

PP	Horse	M/L Odds	Starts	W	P	S	Year To Date Best Time	Earnings	Driver	Trainer	Claim Price
1	Er Kelly	15/1	30	6	4	5	1:53.1S	\$67,148	Miller, Lewayne	Eash, Don	
2	Brookview Bolt	6/1	23	6	5	0	1:52.3S	\$71,666	Tetrack, Trace	George, Tyler	
3	Late Nite Hawk	20/1	18	3	4	1	1:53.1S	\$41,315	Oosting, Michael	Wilfong, Brett	
4	Nylander	8/1	28	5	2	5	1:53.3S	\$57,037	Ross, Jordan	Quevedo, Luis	
5	Famous Father	12/1	31	6	8	5	1:53.2S	\$104,104	Plano, Luke	Plano, Rick	
6	Drink Up Drink Up	6/1	31	7	6	3	1:52.1S	\$163,115	Bates, Brandon	Haynes, Walter Jr	
7	Helpfirstedition	5/2	17	4	1	1	1:53.0S	\$115,820	De Long, John	Essig, Melissa	
8	Flagman	7/2	32	8	6	9	1:52.0S	\$169,355	Plano, Rick	Plano, Rick	
9	Ponda Jet	3/1	23	8	6	2	1:50.0S	\$142,950	Wilfong, Kyle	Hochstetler, Jay	

**HarnessPro Tip** - Helpfirstedition has the highest power rating in this race of 89.5 - Purchase [HarnessPro](#) for this cardAccess the free StatsMaster utility inside the [Players Club](#)**Race 12 - Hoosier Park - 11/30/2024**Purchase past performance programs for this card
Standard ([Condensed](#) - [10 Line](#)) Platinum ([Condensed](#) - [12 Line](#) - [Xtra](#))**GAIT:** Pace **DIST:** 1 Mile **PURSE:** \$7,500 **POST TIME:** 11:24**CONDITIONS:** Fillies and Mares-N/W \$2,501 in the L4 starts (nw L3 allow \$400) AE: FM-Non Winners of \$850 Per Start in 2024 (min 15 starts) AE: FM - TM Rating of 77.5 (nwL3: 78.5) or lower OFF TIME 11:10

PP	Horse	M/L Odds	Starts	W	P	S	Year To Date Best Time	Earnings	Driver	Trainer	Claim Price
1	Rose Run Vision	3/1	28	4	2	4	1:50.4S	\$53,434	Miller, Lewayne	Eash, Don	
2	Racing Forthe Mark	10/1	25	1	5	2	1:53.1S	\$18,425	Putnam, Joey	Putnam, Joe	
3	Double Parked	20/1	29	6	4	5	1:51.4M	\$20,152	Bates, Brandon	Miller, Kevin	
4	La Rockin Shania	6/1	30	1	6	4	1:52.1S	\$30,331	Wilfong, Kyle	Tetrack, Tom T	
5	Ultimate Loulou	7/2	42	4	4	2	1:52.2S	\$51,232	Tetrack, Trace	Plano, Rick	
6	Momentstruth	5/1	25	7	2	1	1:52.0S	\$25,826	Macomber, Ricky Jr	Selby, Brett	
7	Fox Valley Exploit	15/1	19	6	1	1	1:51.1M	\$22,354	Ross, Jordan	Husted, Amy	
8	Nebble Hanover	8/1	21	5	0	1	1:52.4S	\$23,876	Plano, Luke	Plano, Luke	
9	Distant Lover	8/1	24	5	10	3	1:53.4S	\$39,628	De Long, John	Essig, Melissa	

**HarnessPro Tip** - Rose Run Vision has the highest avg class in this race of 85 - Purchase [HarnessPro](#) for this card

Purchase past performance programs for this card

**Race 13 - Hoosier Park - 11/30/2024**Standard ([Condensed](#) - [10 Line](#)) Platinum ([Condensed](#) - [12 Line](#) - [Xtra](#))**GAIT:** Pace **DIST:** 1 Mile **PURSE:** \$10,000 **POST TIME:** 11:48**CONDITIONS:** **THE CAESARS PALACE** TM classification rating of 73.5 or lower up to and inc. 11/16/24 (FINAL)
(must have raced in elim) NO. 10 STARTS FROM 2ND TIER OFF TIME 11:32

PP	Horse	M/L Odds	Starts	W	Year To Date			Best Time	Earnings	Driver	Trainer	Claim Price
					P	S						
1	Brandon Hanover	3/1	33	5	3	0		1:52.0S	\$26,891	Tetrack, Trace	Herrera, Hector	
2	Sonic Star	5/1	31	4	6	7		1:53.2S	\$42,653	Ross, Jordan	Hollenback, Mike	
3	Cammills Money Man	4/1	40	4	4	8		1:54.3F	\$28,215	De Long, John	Pacheco, Cristian	
4	April's Big Guy	10/1	35	5	11	7		1:55.2M	\$42,566	Oosting, Michael	Trigg, Roshun	
5	Vertical Speed	5/2	32	12	12	2		1:53.1S	\$42,928	Bates, Brandon	Miller, Kevin	
6	Rockin The Jackpot	8/1	12	2	2	1		1:53.1S	\$10,375	Waldron, Kiwon	Quevedo, Luis	
7	Cc Official	20/1	19	1	1	1		1:55.4F	\$12,143	Miller, Lewayne	Brewer, Daniel	
8	Fox Valley Scampi	20/1	25	1	1	6		1:55.4H	\$8,536	Putnam, Joey	Whitsell, Cheryl	
9	Duncans Ranger	20/1	19	1	4	4		1:55.2M	\$15,914	Plano, Luke	Petri, Allan	
10	Rocket Party	8/1	26	2	2	3		1:56.0H	\$14,061	Wilfong, Kyle	Roedl, Jacob	

**HarnessPro Tip** - Brandon Hanover has the highest avg speed in this race of 74 - Purchase [HarnessPro](#) for this cardGet free harness selections inside the [Players Club](#)**Important Note:** Entries are listed in *post position* order and should not be used for wagering purposes. For official program numbers, download a [past performance program](#).