

4

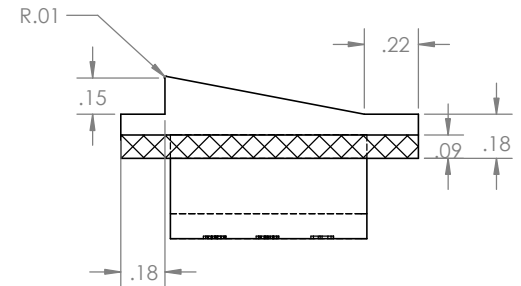
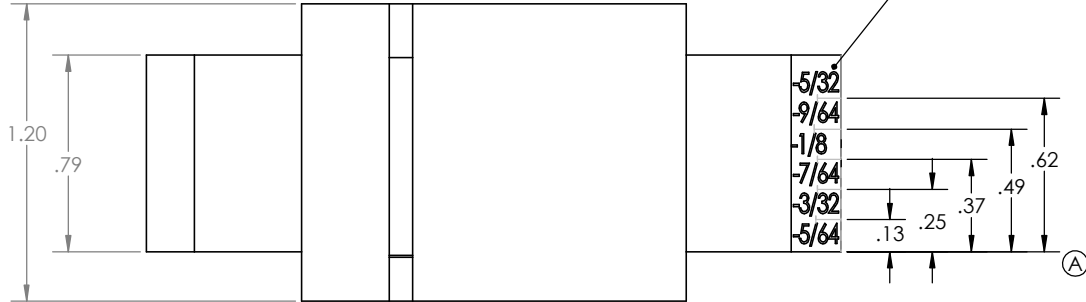
3

2

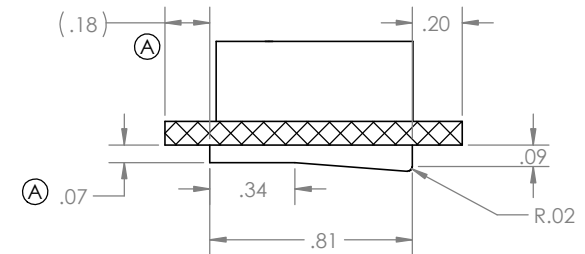
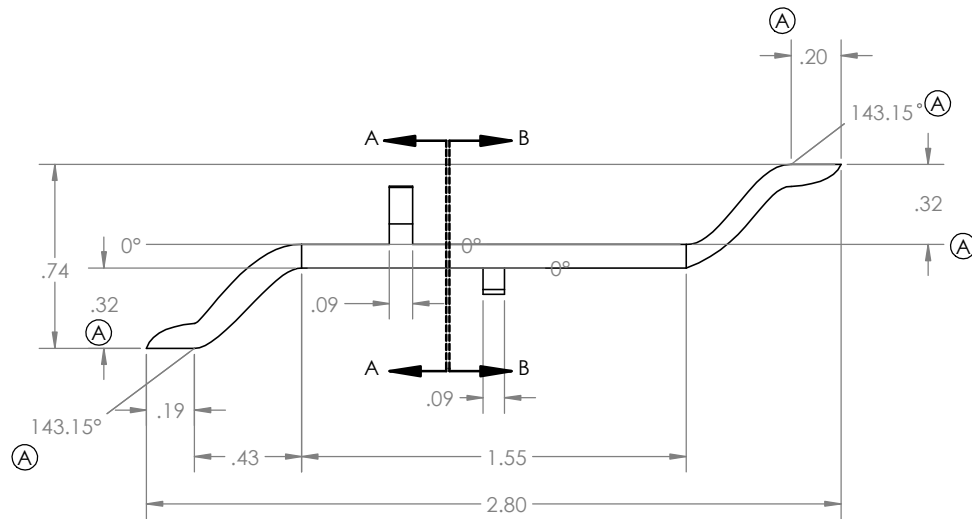
1

REVISIONS				
ZONE	REV.	DESCRIPTION	DATE	APPROVED
A1, A2, A3, A4, B2, B3	A	ADDED DIMS IN ZONE B2 & B3 FOR SPACING DIM ADDED DIM IN ZONE B3 '.20' ADDED DIM IN ZONE A3 '143.14°' ADDED DIM IN ZONE A3 '.32' ADDED DIM IN ZONE A2 '.07' UPDATED DIM '.18' TO BE REF. UPDATED DWG NO. TO 'MP-1'	12/10/2023	RH

TEXT EXTRUDED CUT
DEPTH .25MM



SECTION A-A



SECTION B-B

PROPRIETARY AND CONFIDENTIAL

THE INFORMATION CONTAINED IN THIS DRAWING IS THE SOLE PROPERTY OF Vigrum Tech. ANY REPRODUCTION IN PART OR AS A WHOLE WITHOUT THE WRITTEN PERMISSION OF Vigrum Tech IS PROHIBITED.

NEXT ASSY	USED ON	APPLICATION

UNLESS OTHERWISE SPECIFIED:		NAME	DATE
DIMENSIONS ARE IN INCHES		DRAWN	11/17/2023
TOLERANCES:		CHECKED	
FRACTIONAL: 1/16		ENG APPR.	
ANGULAR: MACH ± .5 BEND ± 1		MFG APPR.	
TWO PLACE DECIMAL ± .03		Q.A.	
THREE PLACE DECIMAL ± .01		COMMENTS:	
INTERPRET GEOMETRIC TOLERANCING PER:			
MATERIAL			
ABS			
FINISH			
NONE			
DO NOT SCALE DRAWING			

Vigrum Tech			
TITLE:			
MIDDLE PLATE			
SIZE	DWG. NO.	REV	
B	MP-1	A	
SCALE: 2:1	WEIGHT: 0.01	SHEET 1 OF 1	

4

3

2

1