



# BANK LOAN REPORT | SUMMARY



summary

overview

Details

State

All

Grade

E

Purpose

Multiple selections

Total Loan Applications

1156

MTD

0.2K

MoM

64....

Total Loan Applications

\$16.6M

MTD

\$2.6M

MoM

118.9%

Total Amount Received

\$18.3M

MTD

\$2.8M

MoM

129.8%

AVG Interest Rate

17.6%

MTD

18.0%

MoM

0.3%

AVG DTI

12.8%

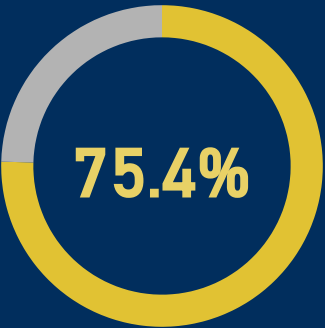
MTD

13.6%

MoM

4.4%

GOOD LOAN ISSUED

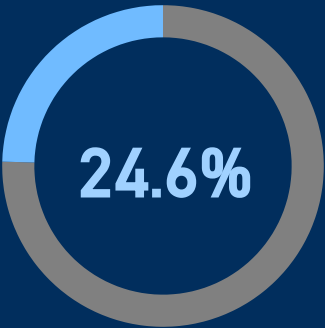


Good Loan %  
75.43%

Good Loan Funded Amount  
\$16.0M

Good Loan Received Amount  
\$16.0M

BAD LOAN ISSUED



Bad Loan Application  
24.57%

Bad Loan Funded Amount  
\$2.3M

Bad Loan Received Amount  
\$2.3M

loan_status	Total Loan Applications	Total Funded Amount	MTD Funded Amount	Total Amount Received	MTD Total Amount Received	Avg Interest Rate	Avg DTI
Charged Off	284	\$4,050,175	\$707,400	\$2,285,235	\$374,250	17.76%	12.87%
Current	81	\$1,417,825	\$402,000	\$1,937,526	\$536,837	18.94%	13.71%
Fully Paid	791	\$11,164,450	\$1,534,775	\$14,106,561	\$1,884,179	17.46%	12.72%
Grand Total	1156	\$16,632,450	\$2,644,175	\$18,329,322	\$2,795,266	17.63%	12.83%



# BANK LOAN REPORT | OVERVIEW



summary

overview

Details

Select Measure

Total Loan Applicat...

State

All

Grade

E

Good vs Bad Loans

All

Total Loan Applications

2786

MTD

0.3K

MoM

33....

Total Loan Applications

\$44.2M

MTD

\$6.0M

MoM

49.1%

Total Amount Received

\$49.2M

MTD

\$6.7M

MoM

52.9%

AVG Interest Rate

17.7%

MTD

18.3%

MoM

0.6%

AVG DTI

14.1%

MTD

14.5%

MoM

1.0%

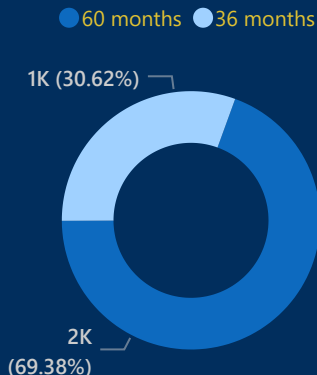
Total Loan Applications by Month



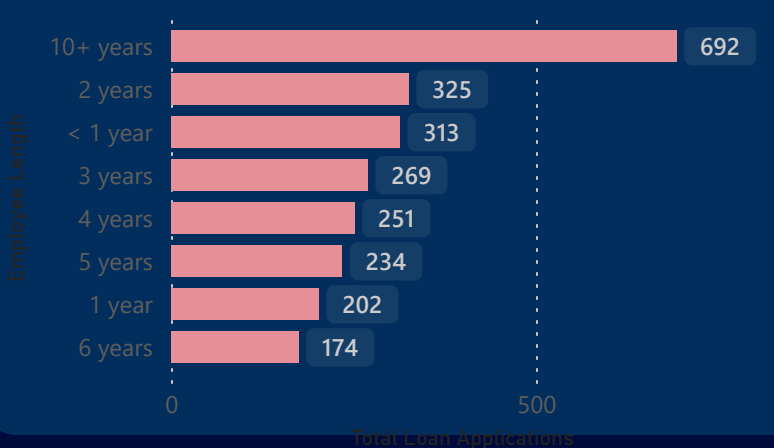
Total Loan Applications by State



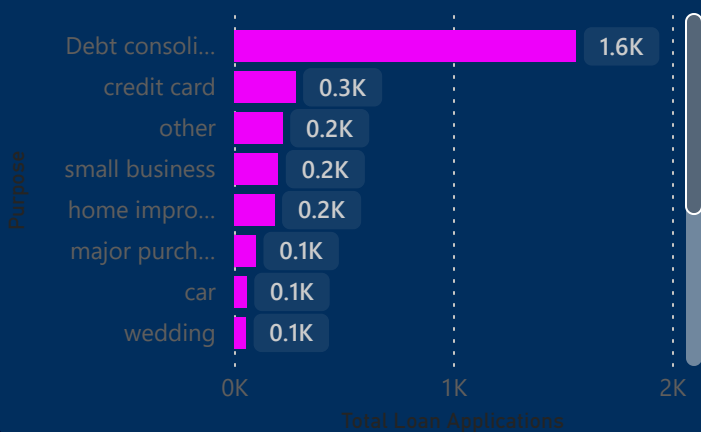
Total Loan Applications by Term



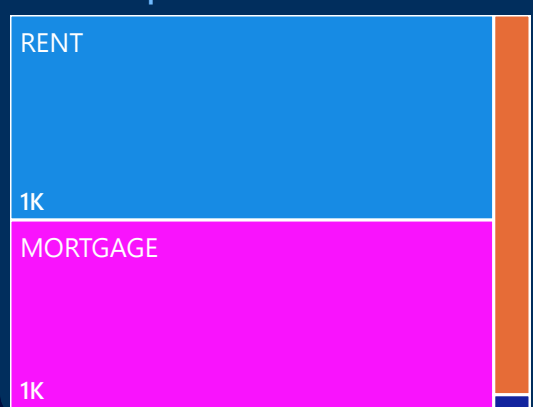
Total Loan Applications by Employee Length



Total Loan Applications by Purpose



Total Loan Applications by Home Ownership





# BANK LOAN REPORT | DETAILS



summary

overview

Details

Select Measure

Total Loan Applicat...

State

All

Grade

E

Good vs Bad Loans

All

Total Loan Applications

2786

MTD

0.3K

MoM

33....

Total Loan Applications

\$44.2M

MTD

\$6.0M

MoM

49.1%

Total Amount Received

\$49.2M

MTD

\$6.7M

MoM

52.9%

AVG Interest Rate

17.7%

MTD

18.3%

MoM

0.6%

AVG DTI

14.1%

MTD

14.5%

MoM

1.0%

ID	PURPOSE	HOME OWNERSHIP	GRADE	SUB GRADE	ISSUE DATE	Funded Amount	Interest Rate	Installment Amount	Amount Received
69168	major purchase	RENT	E	E4	08 April 2021	\$5,000	0.15	173.65	\$6,251
87023	Debt consolidation	OWN	E	E2	07 June 2021	\$7,500	0.14	255.43	\$9,195
111227	credit card	MORTGAGE	E	E1	07 August 2021	\$20,000	0.13	678.08	\$20,340
116582	Debt consolidation	RENT	E	E2	07 August 2021	\$10,000	0.14	340.57	\$12,260
130735	Debt consolidation	RENT	E	E4	07 October 2021	\$10,250	0.14	352.22	\$11,444
131782	Debt consolidation	RENT	E	E2	07 October 2021	\$7,725	0.14	263.09	\$6,138
132062	Debt consolidation	RENT	E	E5	07 October 2021	\$7,200	0.15	248.43	\$8,943
137042	small business	MORTGAGE	E	E4	07 October 2021	\$25,000	0.14	194.15	\$6,989
151607	other	RENT	E	E5	07 November 2021	\$1,500	0.15	51.78	\$1,665
175147	other	RENT	E	E2	07 December 2021	\$2,400	0.14	81.74	\$2,942
176995	small business	MORTGAGE	E	E4	07 December 2021	\$25,000	0.14	859.07	\$12,771
180614	credit card	MORTGAGE	E	E2	07 December 2021	\$24,625	0.14	842.47	\$20,320