



# Social Buzz Content Analysis



# Today's agenda



- Project recap
- Problem
- The Analytics team
- Process
- Insights
- Summary

# Project Recap

Social Buzz, a rapidly expanding technology unicorn, is navigating the challenges of rapid global growth. To support their strategic objectives, Accenture has initiated a three-month Proof of Concept (POC) focused on:

- Auditing Social Buzz's extensive big data infrastructure.
- Developing recommendations for a successful Initial Public Offering (IPO).
- Identifying Social Buzz's top five most popular content categories

# Problem

- Social Buzz needs to understand which content categories resonate best with their audience.
- Identify the top-performing content categories to inform future content strategy.



# The Analytics team



**Marcus Rompton:**  
Senior Principal



**Andrew Fleming:**  
Chief Technical Architect



**Rishabh Singh:**  
Data Analyst



# Process

1

Data understanding

2

Data cleaning

3

Data modeling

4

Data Analysis

5

Findings

# Insights

A total of 16 unique categories are there.

```
[10] # Find the most popular category
     most_popular_category = final_data['Category'].value_counts().index[0]


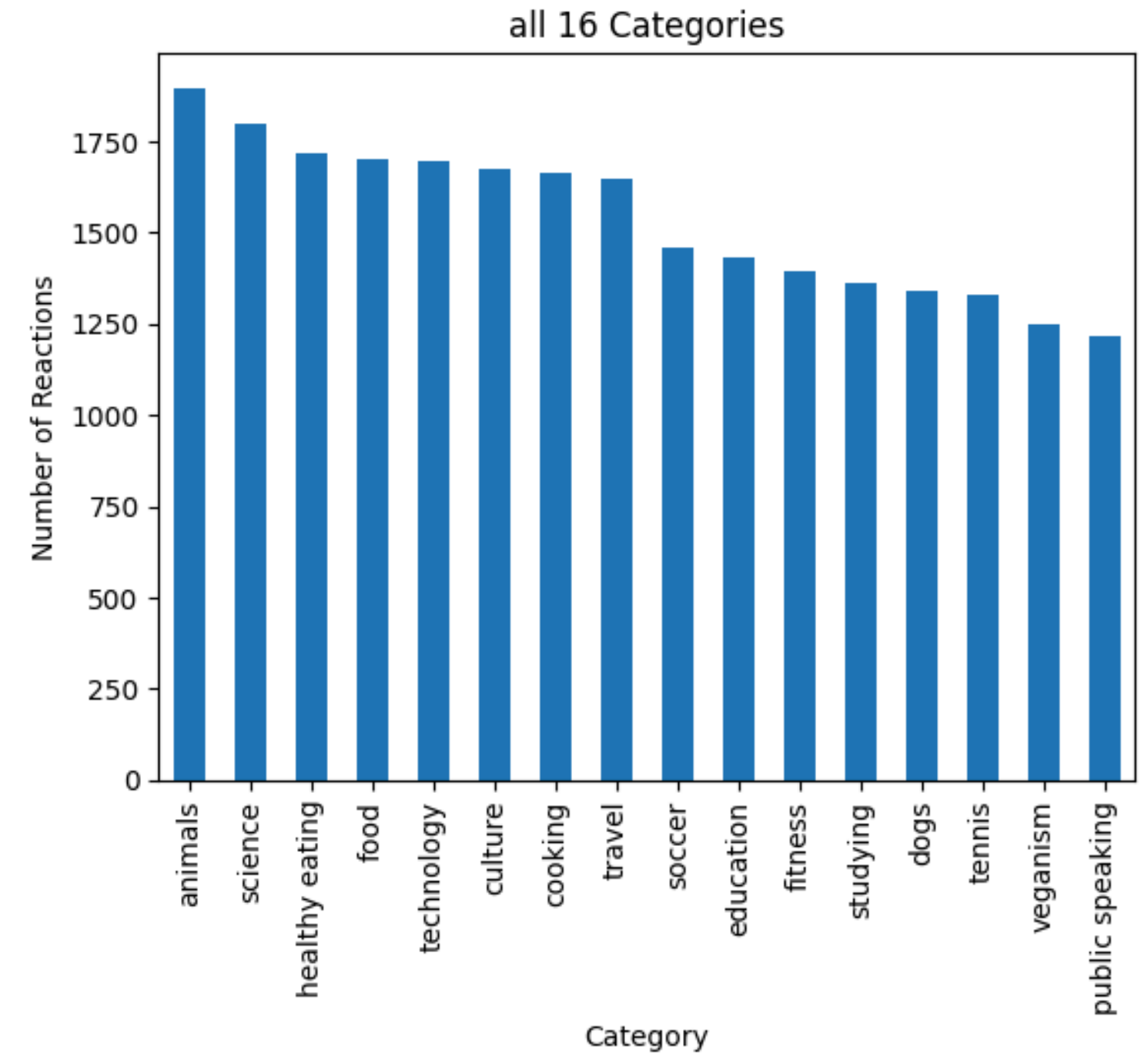
     # Filter the dataframe to only include reactions to the most popular category
     filtered_data = final_data[final_data['Category'] == most_popular_category]

     # Count the number of reactions
     num_reactions = filtered_data.shape[0]

     print(num_reactions)
```

1897

1897 reactions are there to the most popular category (animals).

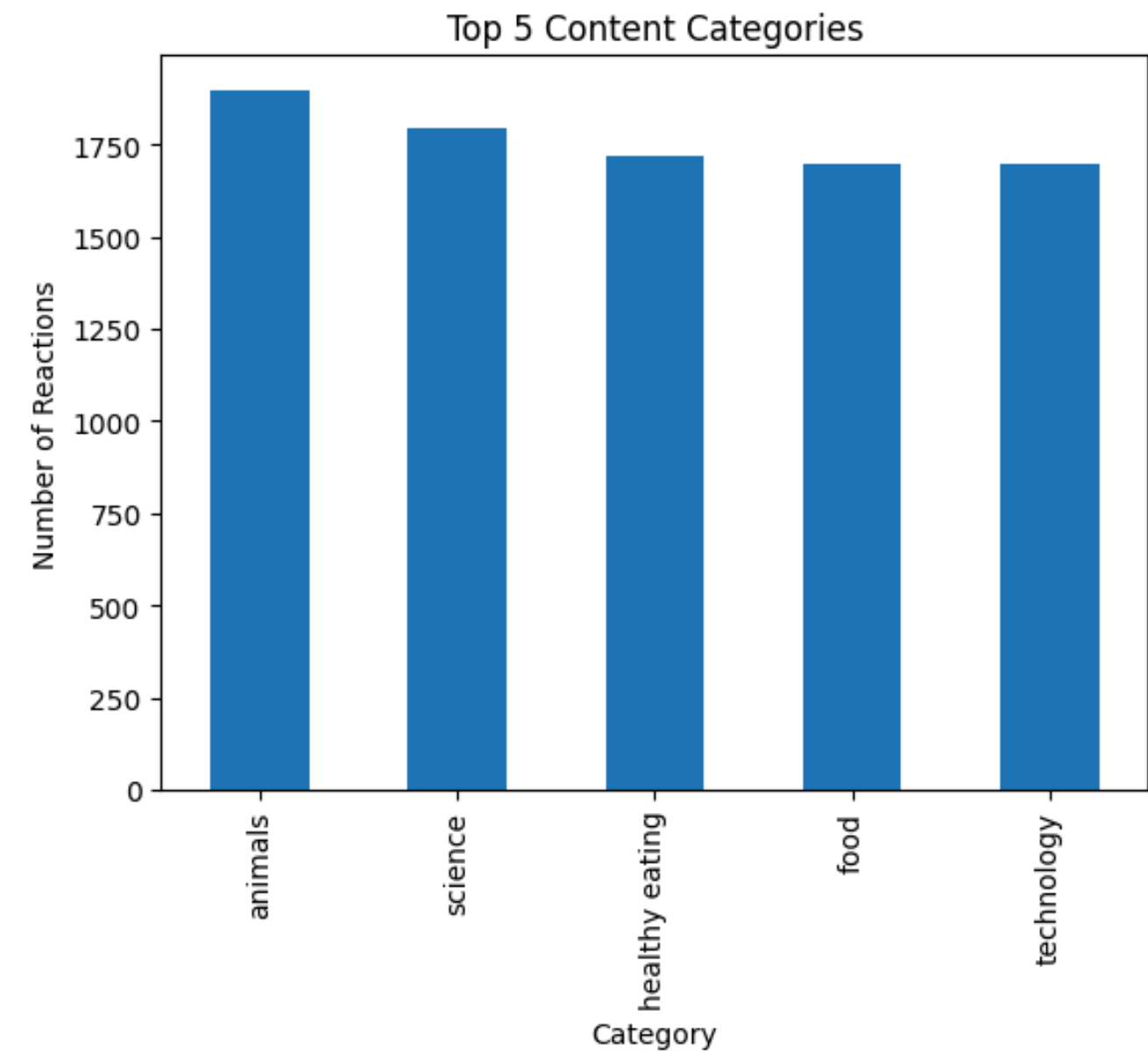


```
[5] topfive = final_data['Category'].value_counts().head(5)
topfive
```

The top 5 Categories  
are -

- animals
- science
- healthy eating
- food
- technology

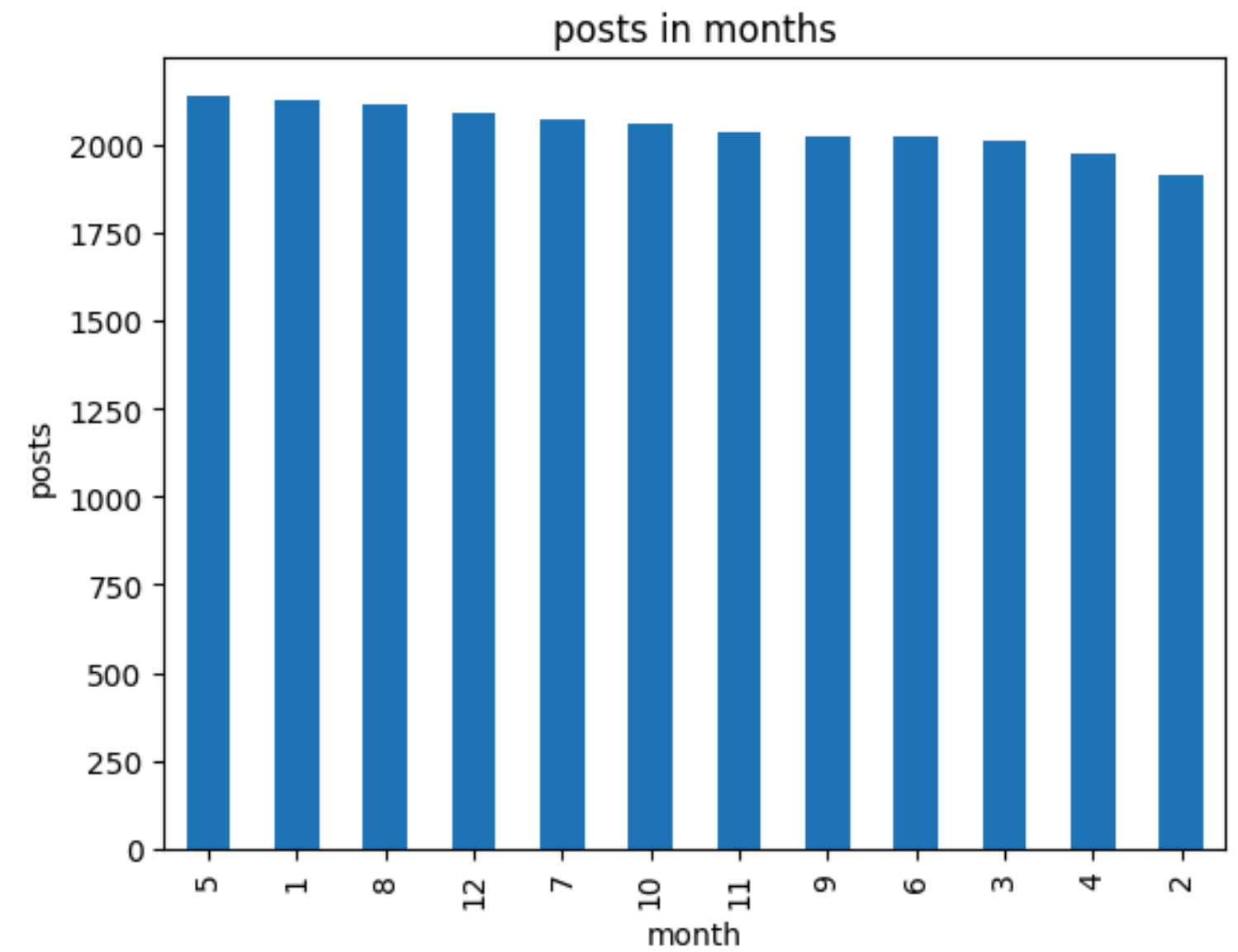
Category	
animals	1897
science	1796
healthy eating	1717
food	1699
technology	1698





May is the month with the most number posts that is 2138 posts.


```
[↕] Month
5      2138
1      2126
8      2114
12     2092
7      2070
10     2056
11     2034
9      2022
6      2021
3      2012
4      1974
2      1914
Name: Content ID, dtype: int64
```



# Summary

- Total Categories: There are 16 distinct content categories.
- Most Popular Category: The "animals" category received the most reactions, with a total of 1897 reactions.
- Top 5 Categories: The top 5 most popular categories are animals, science, healthy eating, food, and technology.
- Month with Most Posts: May had the highest number of posts with 2138.





# Thank you!

ANY QUESTIONS?