

SALES DASHBOARD

Order Date

1/1/2018



12/31/2018



1M

Revenue

500

Orders

653K

Profit

Category

All

State

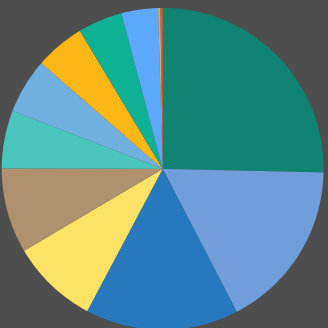
All

City

All

Category	Revenue	Cost	Profit
Shoes	353046	149918	203128
Phones	306318	124222	182096
Clothes	194235	80359	113876
Laptop	130559	57628	72931
Earphones	87225	42194	45031
Tables	59359	23099	36260
Total	1130742	477420	653322

Profit by City



City

Kohima

Mumbai

Indore

Pune

Kolkata

Thiruvananth...

Profit by Category



Category

Shoes

Phones

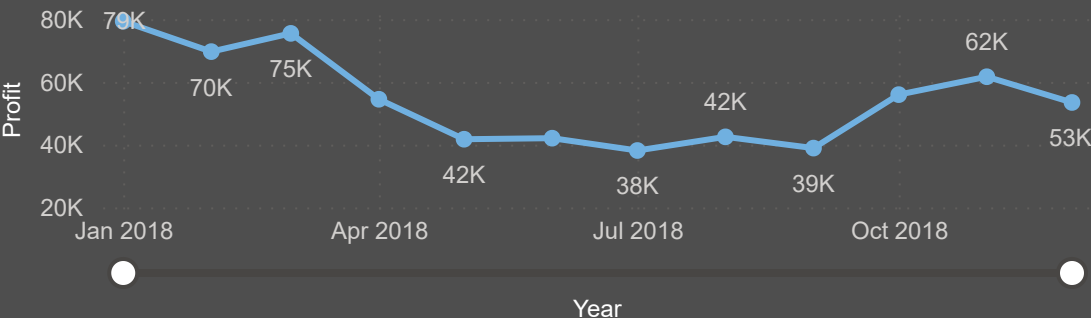
Clothes

Laptop

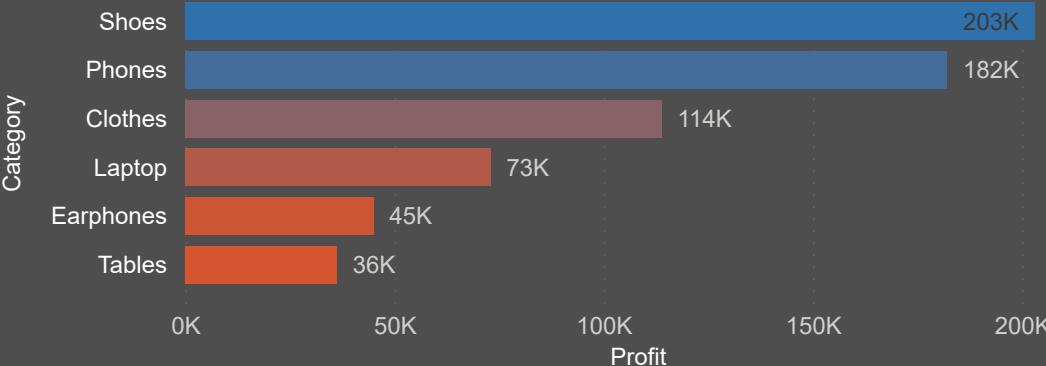
Earphones

Tables

Profit by Year and Month



Profit by Category



Profit by State

