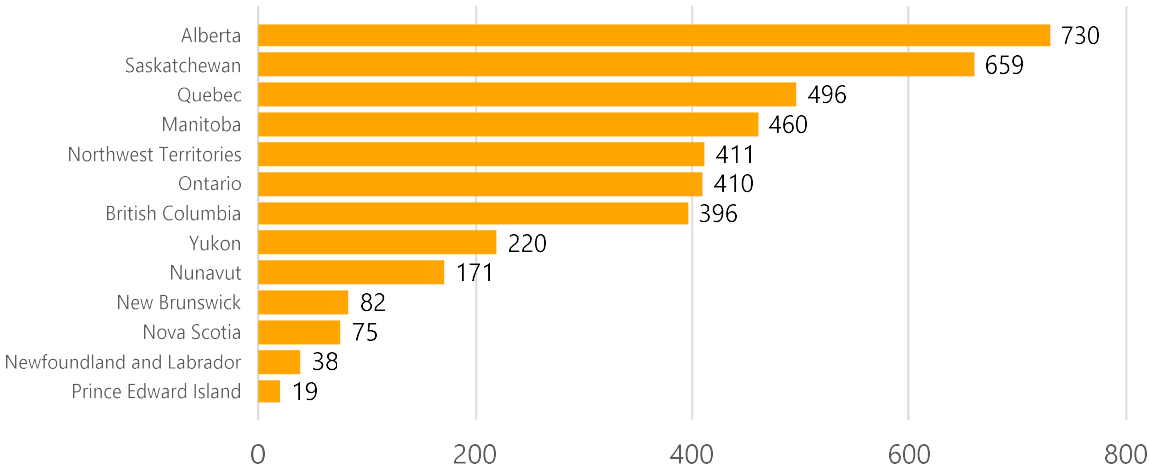
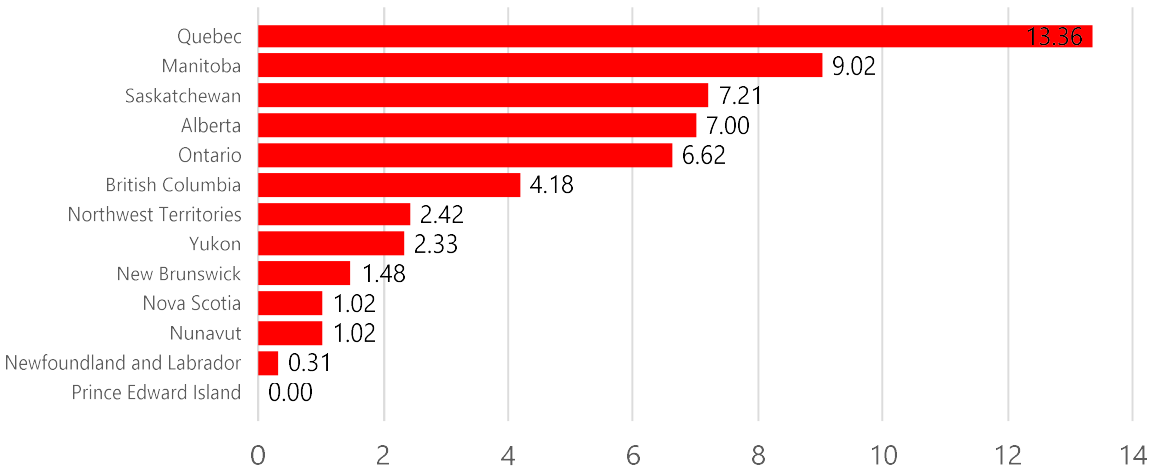


Covid Status in Canada (Last Date: 2021-11-01)

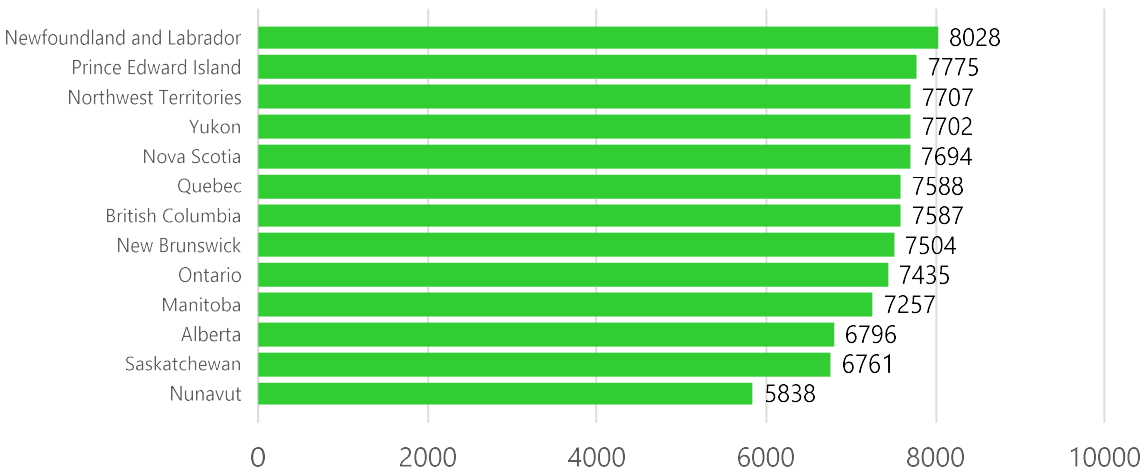
Cases (per 10,000)



Deaths (per 10,000)

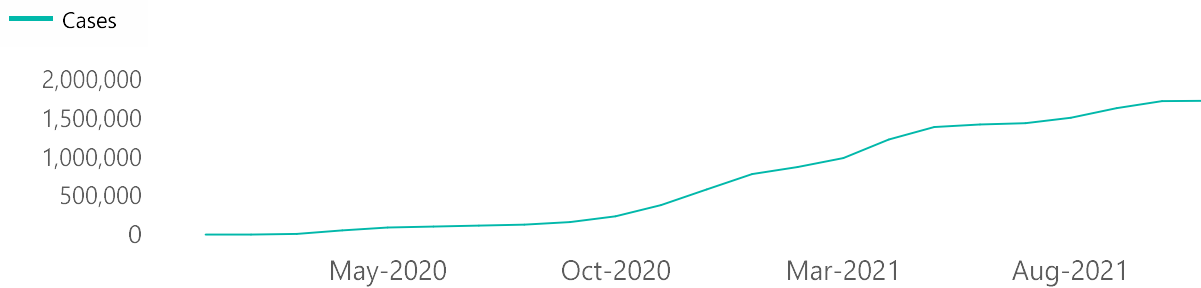


Fully Vaccinated (per 10,000)



| Month | Cases | Deaths | Recovered |
|----------|---------|--------|-----------|
| Jan-2020 | 4 | 0 | 0 |
| Feb-2020 | 20 | 0 | 7 |
| Mar-2020 | 8589 | 126 | 1306 |
| Apr-2020 | 54210 | 3278 | 21437 |
| May-2020 | 92397 | 7356 | 48892 |
| Jun-2020 | 105963 | 8639 | 67592 |
| Jul-2020 | 118140 | 8971 | 101227 |
| Aug-2020 | 130780 | 9162 | 114158 |
| Sep-2020 | 160958 | 9337 | 134971 |
| Oct-2020 | 237048 | 10180 | 195876 |
| Nov-2020 | 381440 | 12158 | 299972 |
| Dec-2020 | 584461 | 15665 | 489813 |
| Jan-2021 | 783160 | 20043 | 705663 |
| Feb-2021 | 871087 | 21985 | 813783 |
| Mar-2021 | 988375 | 22952 | 911298 |
| Apr-2021 | 1228244 | 24218 | 1111893 |
| May-2021 | 1388308 | 25518 | 1322282 |
| Jun-2021 | 1421813 | 26268 | 1381913 |
| Jul-2021 | 1437361 | 26552 | 1397756 |
| Aug-2021 | 1506050 | 26883 | 1440940 |
| Sep-2021 | 1630686 | 27800 | 1558733 |
| Oct-2021 | 1721021 | 28897 | 1666879 |
| Nov-2021 | 1725521 | 28956 | 1672336 |

Cumulative Cases



Cumulative Deaths

