







Rule: Post it when you start using parts		CARD KANBAN K00000028-1		Supplier		Import		
Supply Market Information				↔	BULK Store Information			
Supply No		Location (Row No)			Location (Row No)		Picking No	
		S1Z1			BK			
Location (Shelf No)					Location (Shelf No)			
000001					994			
Part Number				Package Type	20	SNP	20	
D10043110				Part Name				
				BRACKET FOOT THROTTLE				
No Of Bin				1/10				
SM Location				ENGINE				


Rule: Post it when you start using parts		CARD KANBAN K00000028-10		Supplier		Import		
Supply Market Information				↔	BULK Store Information			
Supply No		Location (Row No)			Location (Row No)		Picking No	
		S1Z1			BK			
Location (Shelf No)					Location (Shelf No)			
000001					994			
Part Number				Package Type	20	SNP	20	
D10043110				Part Name				
				BRACKET FOOT THROTTLE				
No Of Bin				10/10				
SM Location				ENGINE				


Rule: Post it when you start using parts		CARD KANBAN K00000028-2		Supplier		Import		
Supply Market Information				↔	BULK Store Information			
Supply No		Location (Row No)			Location (Row No)		Picking No	
		S1Z1			BK			
Location (Shelf No)					Location (Shelf No)			
000001					994			
Part Number				Package Type	20	SNP	20	
D10043110				Part Name				
				BRACKET FOOT THROTTLE				
No Of Bin				2/10				
SM Location				ENGINE				



Rule: Post it when you start using parts		CARD KANBAN K00000028-3		Supplier		Import	
Supply Market Information			<div>↔</div> <div></div>	BULK Store Information			
Supply No	Location (Row No)			Location (Row No)		Picking No	
	S1Z1			BK			
Location (Shelf No)				Location (Shelf No)			
000001				994			
Part Number				Package Type	20	SNP	20
D10043110				Part Name			
				BRACKET FOOT THROTTLE			
No Of Bin				3/10			
SM Location				ENGINE			


Rule: Post it when you start using parts		CARD KANBAN K00000028-4		Supplier		Import	
Supply Market Information			<div>↔</div> <div></div>	BULK Store Information			
Supply No	Location (Row No)			Location (Row No)		Picking No	
	S1Z1			BK			
Location (Shelf No)				Location (Shelf No)			
000001				994			
Part Number				Package Type	20	SNP	20
D10043110				Part Name			
				BRACKET FOOT THROTTLE			
No Of Bin				4/10			
SM Location				ENGINE			

Rule: Post it when you start using parts		CARD KANBAN K00000028-5		Supplier		Import	
Supply Market Information			↔	BULK Store Information			
Supply No	Location (Row No)			Location (Row No)		Picking No	
	S1Z1			BK			
Location (Shelf No)				Location (Shelf No)			
000001				994			
Part Number				Package Type	20	SNP	20
D10043110				Part Name			
				BRACKET FOOT THROTTLE			
No Of Bin				5/10			
SM Location				ENGINE			

Rule: Post it when you start using parts		CARD KANBAN K00000028-6		Supplier		Import	
Supply Market Information			<div>↔</div> <div></div>	BULK Store Information			
Supply No	Location (Row No)			Location (Row No)		Picking No	
	S1Z1			BK			
Location (Shelf No)				Location (Shelf No)			
000001				994			
Part Number				Package Type	20	SNP	20
D10043110				Part Name			
				BRACKET FOOT THROTTLE			
No Of Bin				6/10			
SM Location				ENGINE			

Rule: Post it when you start using parts		CARD KANBAN K00000028-7		Supplier		Import	
Supply Market Information			<div>↔</div> <div></div>	BULK Store Information			
Supply No	Location (Row No)			Location (Row No)		Picking No	
	S1Z1			BK			
Location (Shelf No)				Location (Shelf No)			
000001				994			
Part Number				Package Type	20	SNP	20
D10043110				Part Name			
				BRACKET FOOT THROTTLE			
No Of Bin				7/10			
SM Location				ENGINE			

Rule: Post it when you start using parts		CARD KANBAN K00000028-8		Supplier		Import	
Supply Market Information				BULK Store Information			
Supply No	Location (Row No)			Location (Row No)		Picking No	
	S1Z1			BK			
Location (Shelf No)				Location (Shelf No)			
000001				994			
Part Number				Package Type	20	SNP	20
D10043110				Part Name			
				BRACKET FOOT THROTTLE			
No Of Bin			8/10				
SM Location			ENGINE				

Rule: Post it when you start using parts		CARD KANBAN K00000028-9		Supplier		Import	
Supply Market Information			<div>↔</div> <div></div>	BULK Store Information			
Supply No	Location (Row No)			Location (Row No)		Picking No	
	S1Z1			BK			
Location (Shelf No)				Location (Shelf No)			
			994				
Part Number				Package Type	20	SNP	20
D10043110				Part Name			
				BRACKET FOOT THROTTLE			
No Of Bin				9/10			
SM Location				ENGINE			