

Year, Quarter, Month, D... ▾

All ▾

hotel ▾

All ▾

country ▾

All ▾

\$10.23M

Revenue

\$104.47

Average of adr

367.78K

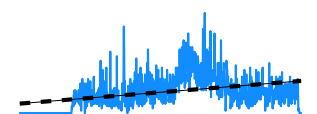
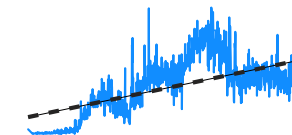
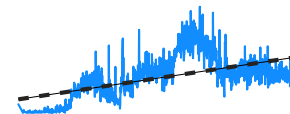
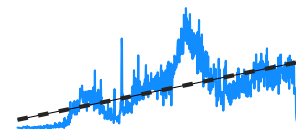
Total Nights

25.81%

Average of Discount

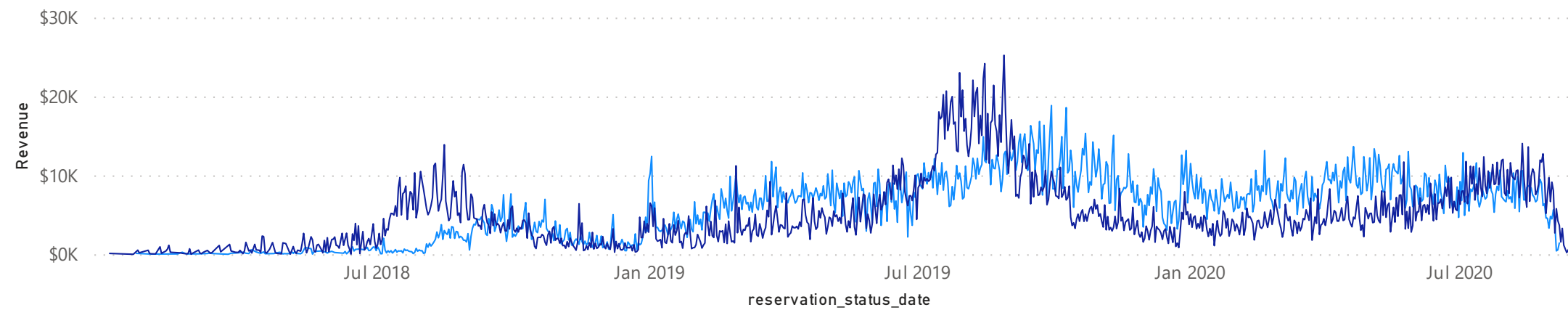
8.69K

car_parking_spaces



Revenue by reservation_status_date and hotel

hotel ● City Hotel ● Resort Hotel



Year	Revenue	required_car_parking_spaces	Parking Percentage	hotel
2018	\$425,283.0550000015	185.00	0.95%	City Hotel
2018	\$802,370.4565000002	1,098.00	3.43%	Resort Hotel
2019	\$3,035,949.013499984	1,384.00	1.29%	City Hotel
2019	\$2,454,212.441999978	3,777.00	3.80%	Resort Hotel
2020	\$2,023,758.283499975	532.00	0.88%	City Hotel
2020	\$1,488,463.842000013	1,716.00	3.51%	Resort Hotel
Total	\$10,230,037.09249995	8,692.00	2.36%	

Revenue by hotel

