

# Analysis of Company Performance

\$11.99M

Sales

169K

Quantity

4.18

Average of Delivery Days

1079

Count of Return Orders

Year

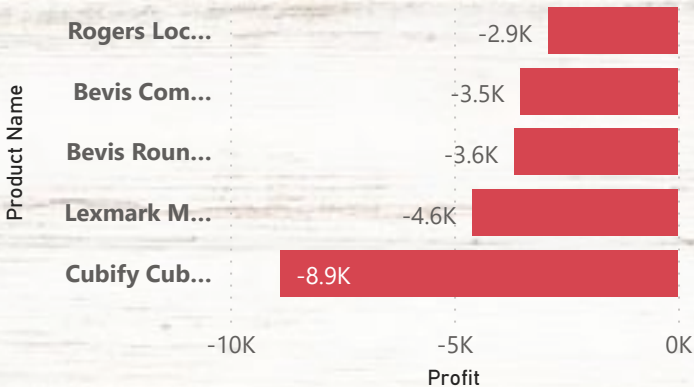
2012

2013


2014

2015

Bottom 5 Product Name wrt Profit



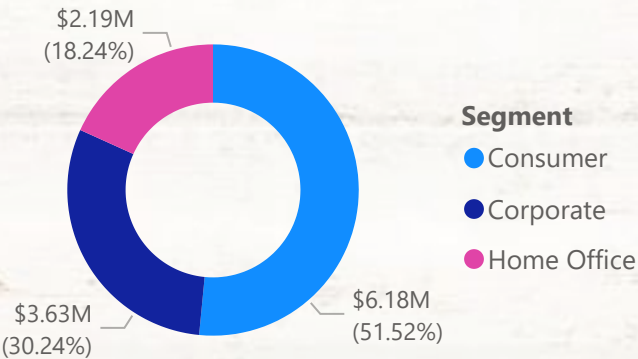
Top 5 Product Name wrt Profit



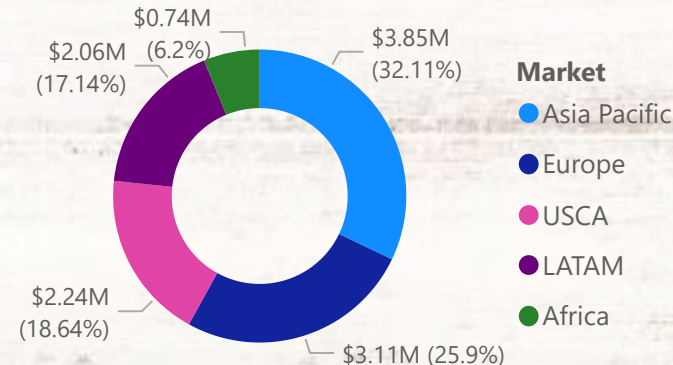
Sales by Region



Sales by Segment



Sales by Market



Top 5 Customer

Tamara Chand	Sanjit Chand	Bill Eplett
9.11K	8.21K	
Raymond Buch	Hunter Lopez	
8.49K	7.70K	7.26K