

# VRSR GROUP OF COMPANIES

## Survey Analysis On Coffee & Tea Provided in the workplace

Analysis  
By  
HR Department



## Overall Participants

41

## Female

17

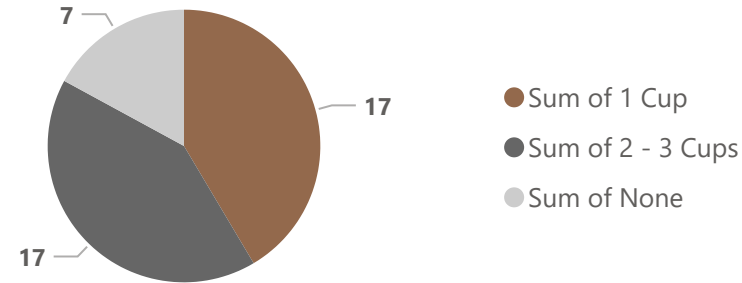


## Male

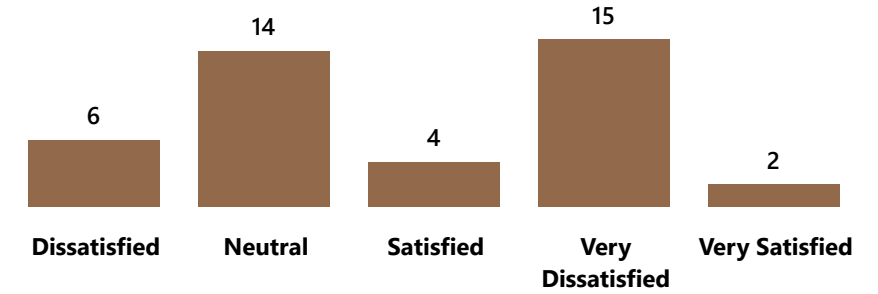
24



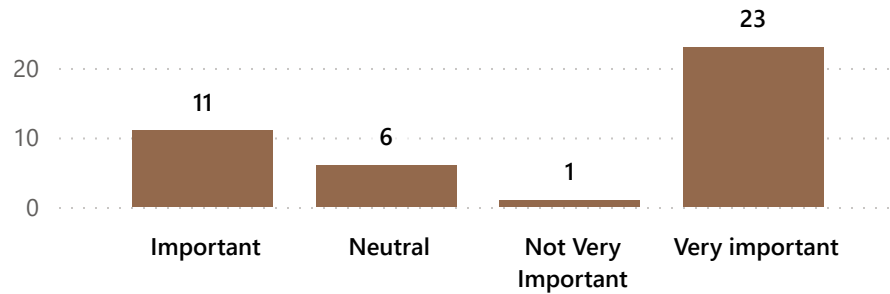
### How many cups of coffee/Tea do you consume at Office



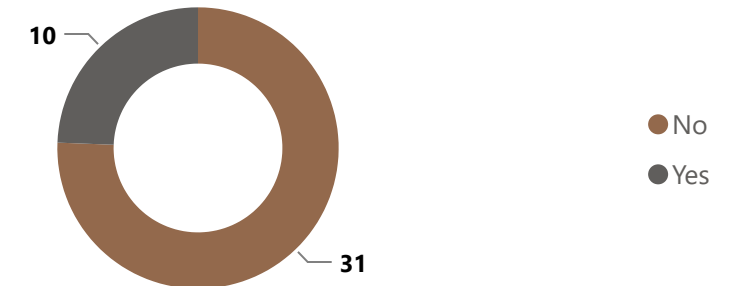
### How satisfied are you with the quality of Coffee/Tea provided in the workplace



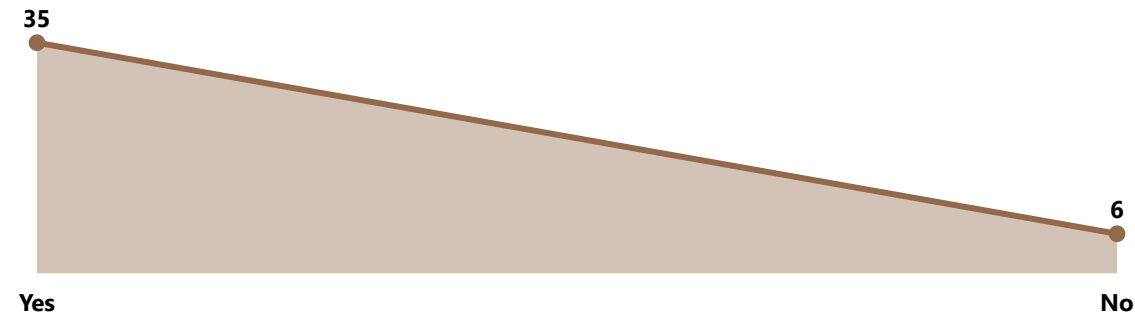
### How important is having access to Coffee/Tea during work hours to your overall job satisfaction



### Do you like Godrej machine coffee/Tea.



### Do you prefer House Keeping Aunties hand made coffee/Tea.? They will prepare.



## Major insights of the Survey :

- Overall 41 Employees Participated in this survey
- Almost 35 employees preferring for House keeping aunties hand made Coffee/Tea where 6 employees preferred for Machine.
- Nearly More than 75% of the employees saying that it is important to have Coffee/Tea during working hours where 24% employees remain neutral.
- Approximately Only 25% percent of the employees are satisfied towards Godrej machine coffee/Tea, Remaining employees are dissatisfied with Machine.

## Note:

Kautech and VRSR Admin employees participated in this Survey.