




|      |   |
|------|---|
| B1B2 |  A 9x9 heatmap for the B1B2-B4B5 section. The top row (B1B2) is entirely red. The second row (B1B3) is mostly red with a small blue square at the bottom right. The third row (B1B4) is mostly red with a small yellow square at the bottom right. The remaining rows (B1B5, B2B3, B2B4, B2B5, B3B4, B3B5, B4B5) are entirely red. |
| B1B3 |   |
| B1B4 |   |
| B1B5 |   |
| B2B3 |   |
| B2B4 |   |
| B2B5 |   |
| B3B4 |   |
| B3B5 |   |
| B4B5 |   |
| P1P2 |  A 6x6 heatmap for the P1P2-P3P4 section. All cells in this section are red.  |
| P1P3 |   |
| P1P4 |   |
| P2P3 |   |
| P2P4 |   |
| P3P4 |   |
| L1L2 |  A single red cell for the L1L2 section.  |
|      | 2311 .  |
|      | 2490 .  |
|      | 2623 .  |
|      | 2704 .  |
|      | 2924 .  |
|      | 3202 .  |
|      | 3282 .  |
|      | 3538 .  |
|      | chrom.:   |