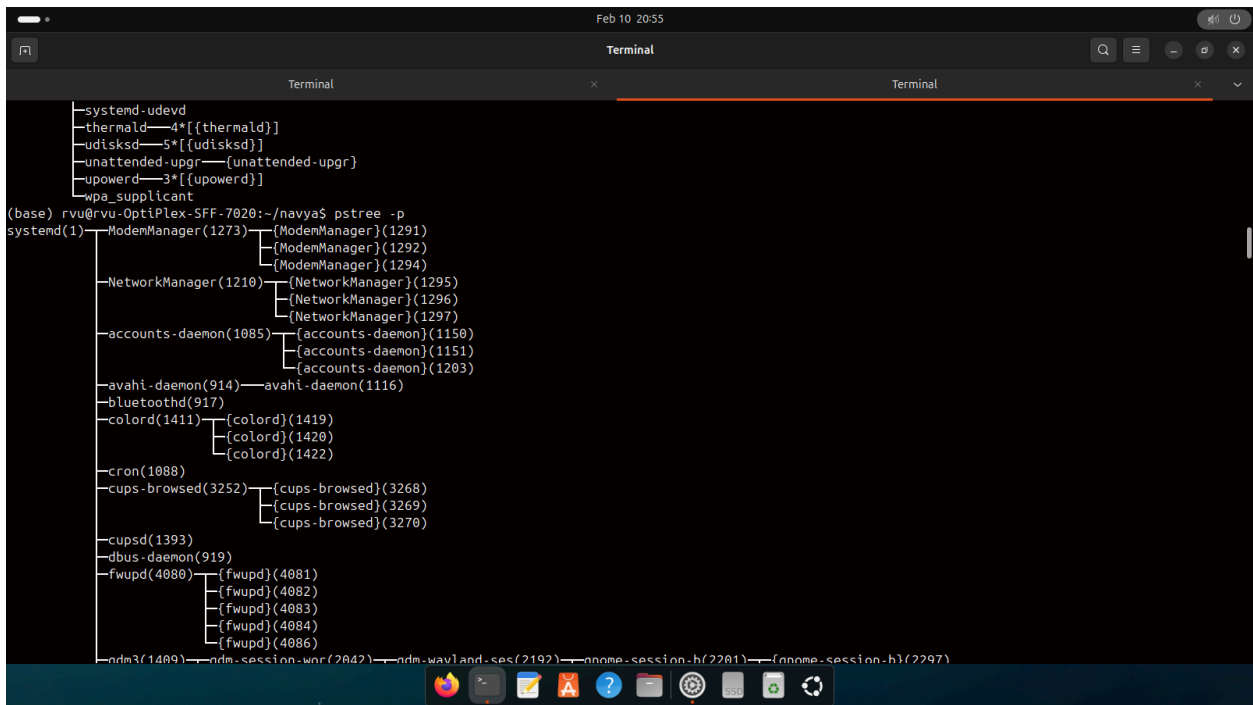
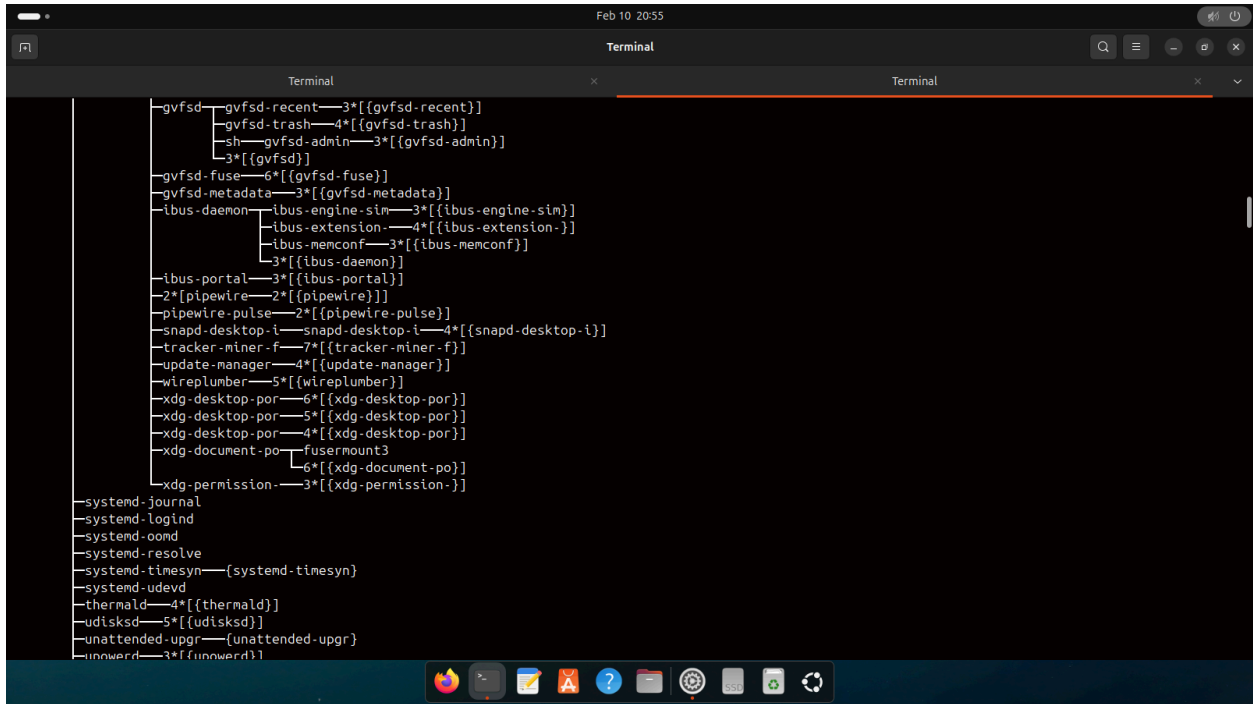


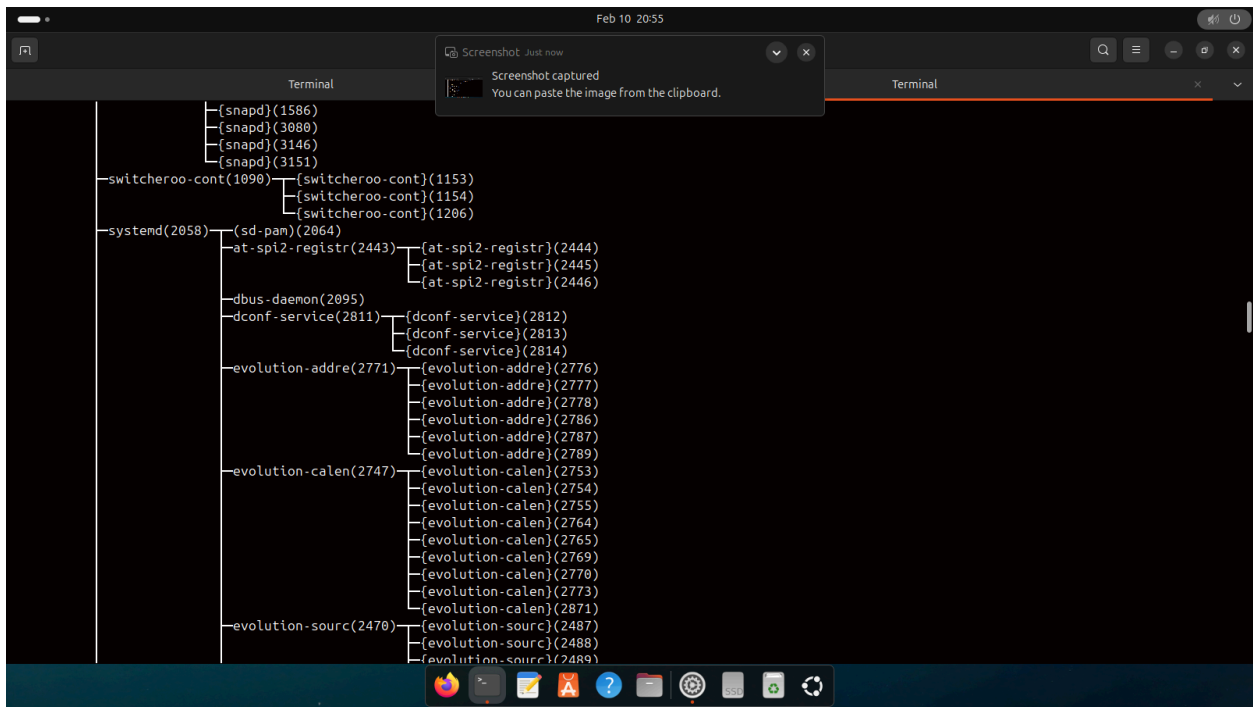
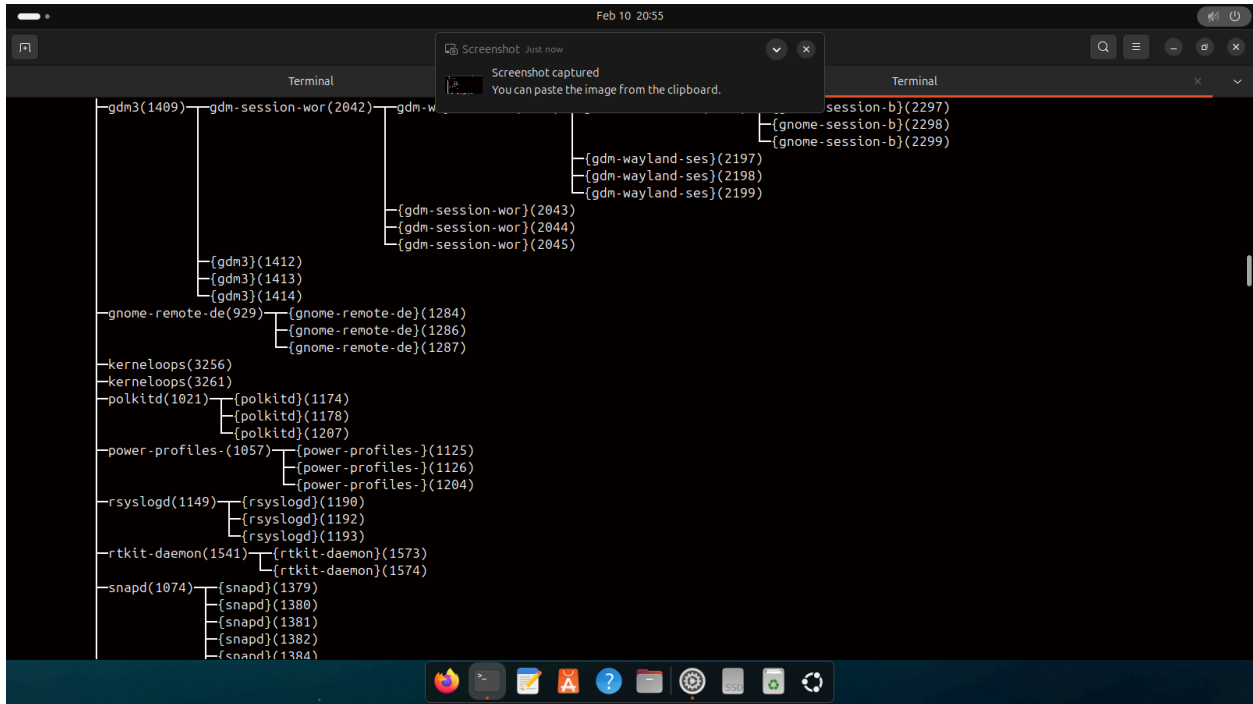
```
Feb 10 20:51
Terminal

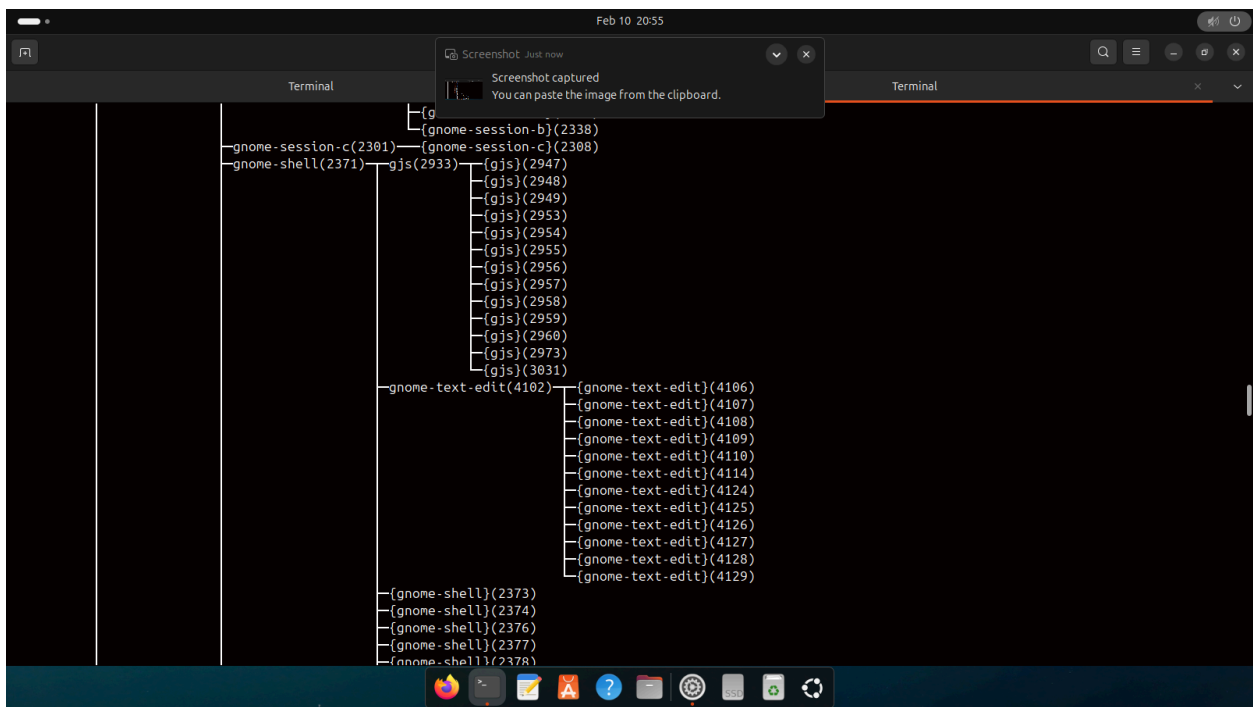
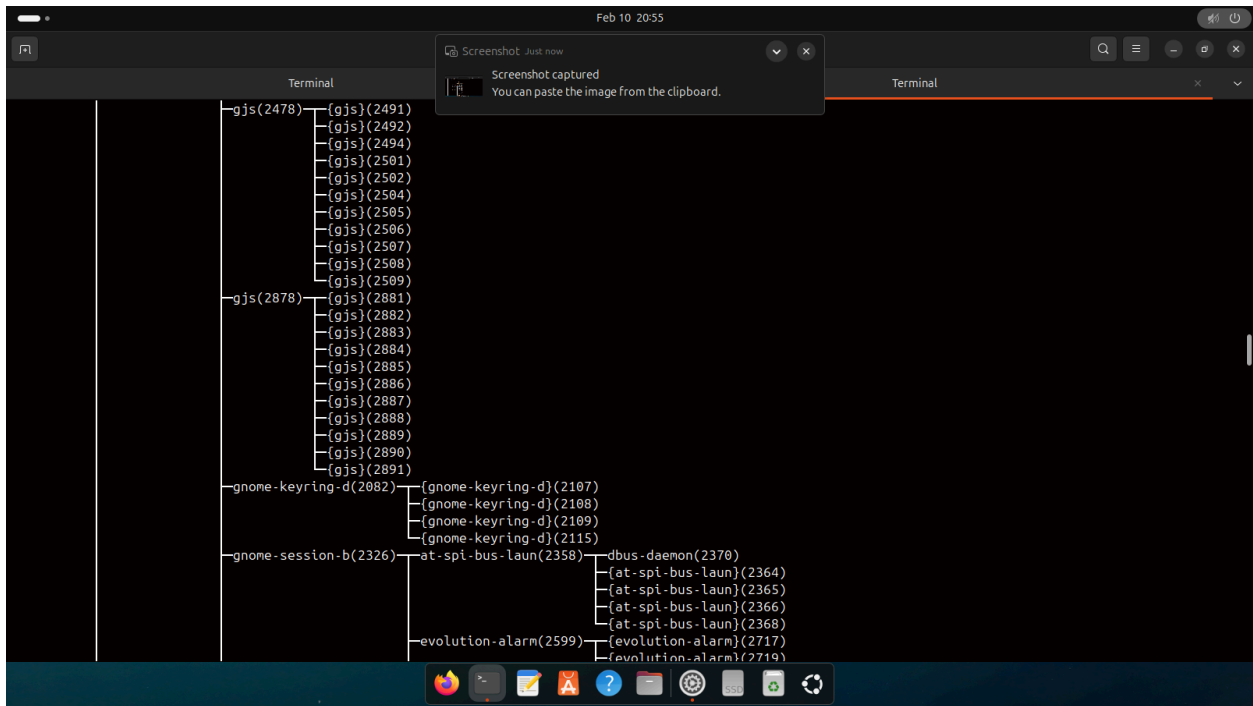
(base) rvu@rvu-OptiPlex-SFF-7020:~$ mkdir navya
(base) rvu@rvu-OptiPlex-SFF-7020:~$ cd navya
(base) rvu@rvu-OptiPlex-SFF-7020:~/navya$ cd ..
(base) rvu@rvu-OptiPlex-SFF-7020:~$ ls
anaconda3  Documents  h.awk  nam  Pictures  Public  shell.n  spoorthi  support_lab.sh  user_data.txt
Desktop    Downloads  Many  navya  project  records  snap  suppor_lab.sh  support_log.txt
(base) rvu@rvu-OptiPlex-SFF-7020:~$ cd navya
(base) rvu@rvu-OptiPlex-SFF-7020:~/navya$ cd Destop
bash: cd: Destop: No such file or directory
(base) rvu@rvu-OptiPlex-SFF-7020:~/navya$ pwd
/home/rvu/navya
(base) rvu@rvu-OptiPlex-SFF-7020:~/navya$ ls -l
total 0
(base) rvu@rvu-OptiPlex-SFF-7020:~/navya$ ls -a
.  ..
(base) rvu@rvu-OptiPlex-SFF-7020:~/navya$ nano
(base) rvu@rvu-OptiPlex-SFF-7020:~/navya$ nano
(base) rvu@rvu-OptiPlex-SFF-7020:~/navya$ nano
(base) rvu@rvu-OptiPlex-SFF-7020:~/navya$ nano n1.sh
(base) rvu@rvu-OptiPlex-SFF-7020:~/navya$ chmod +x n1.sh
(base) rvu@rvu-OptiPlex-SFF-7020:~/navya$ ./n1.sh
./n1.sh: line 3: syntax error near unexpected token '('
./n1.sh: line 3: 'tnt main()'
(base) rvu@rvu-OptiPlex-SFF-7020:~/navya$ nano n1.sh
(base) rvu@rvu-OptiPlex-SFF-7020:~/navya$ nano n1.c
(base) rvu@rvu-OptiPlex-SFF-7020:~/navya$ gcc n1.c -o output
n1.c:2:10: fatal error: conio.h: No such file or directory
   2 | #include <conio.h>
     |          ^~~~~~
compilation terminated.
(base) rvu@rvu-OptiPlex-SFF-7020:~/navya$ nano n1.c
(base) rvu@rvu-OptiPlex-SFF-7020:~/navya$ gcc n1.c -o output
(base) rvu@rvu-OptiPlex-SFF-7020:~/navya$ ./output
```

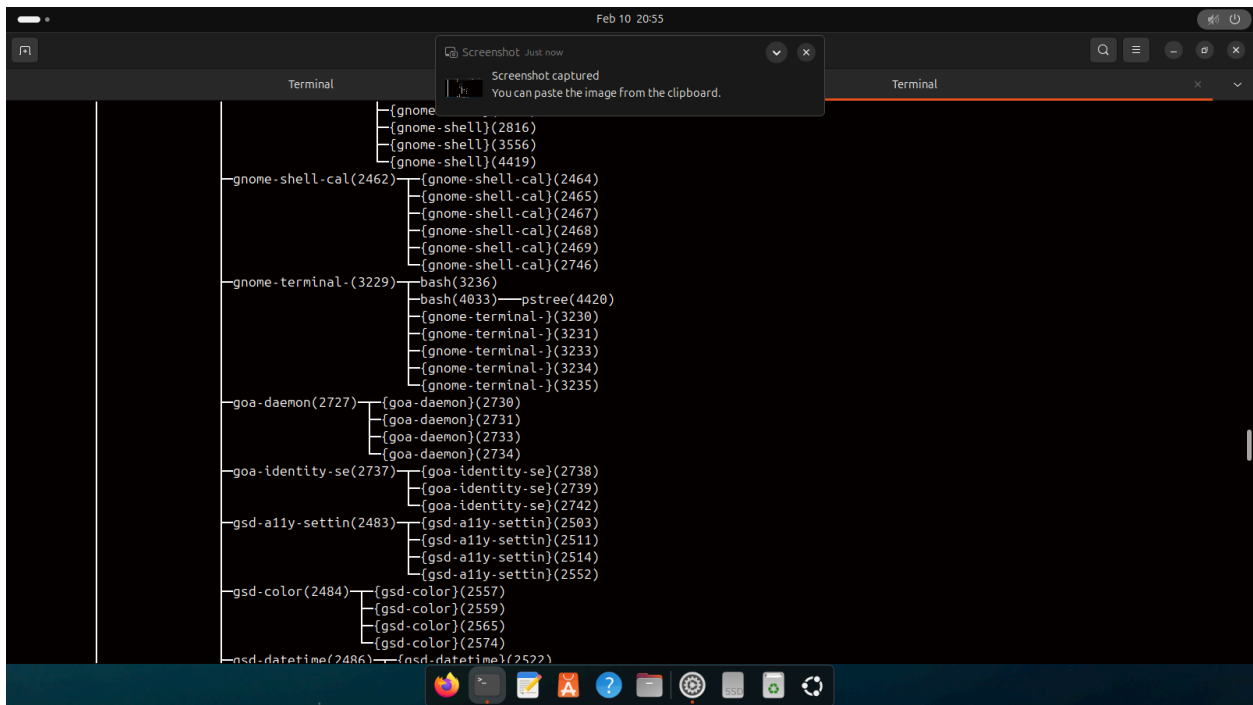
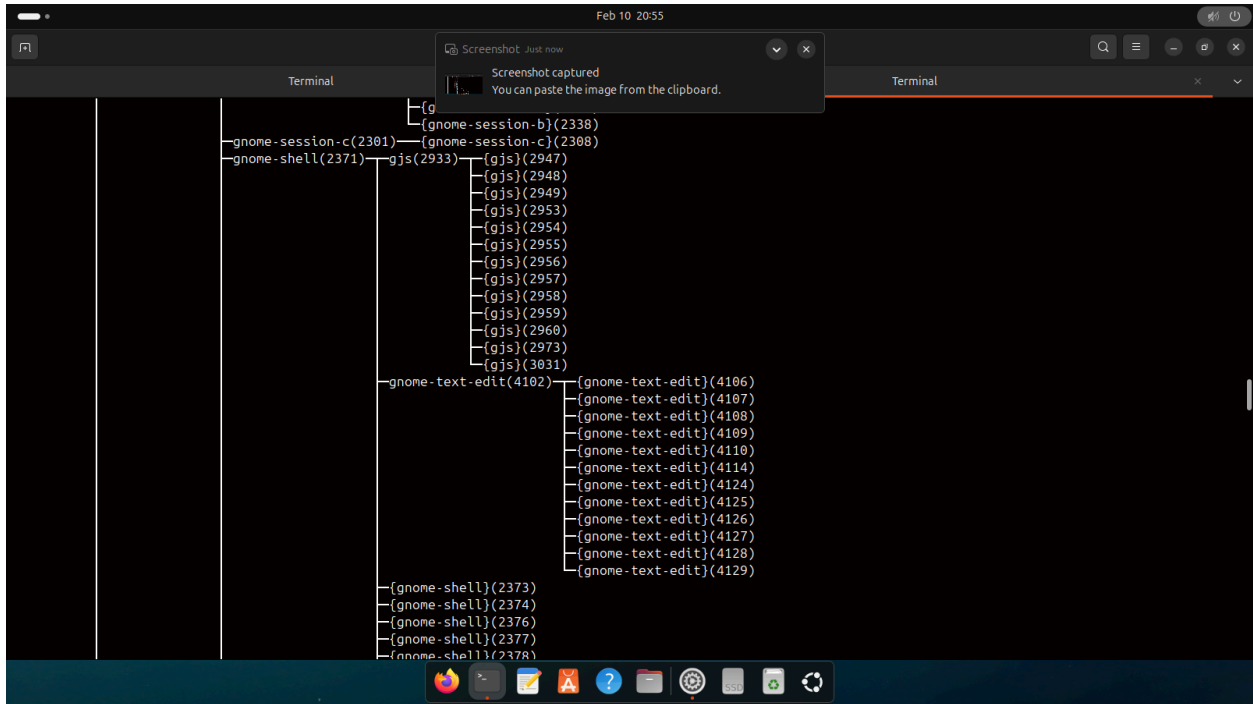
```
Feb 10 20:54
Terminal

bash: export: '=': not a valid identifier
bash: export: '/u:/w >>': not a valid identifier
(base) rvu@rvu-OptiPlex-SFF-7020:~/navya$ sleep 30 &
[1] 4044
(base) rvu@rvu-OptiPlex-SFF-7020:~/navya$ sleep 40 &
[2] 4049
[1] Done sleep 30
(base) rvu@rvu-OptiPlex-SFF-7020:~/navya$ jobs
[2]+ Done sleep 40
(base) rvu@rvu-OptiPlex-SFF-7020:~/navya$ notepad.exe
notepad.exe: command not found
(base) rvu@rvu-OptiPlex-SFF-7020:~/navya$ jobs
(base) rvu@rvu-OptiPlex-SFF-7020:~/navya$ ls
n1.c  n1.sh  output
(base) rvu@rvu-OptiPlex-SFF-7020:~/navya$ cat n1.c
#include <stdio.h>
int main()
{
printf("Hello");
return 0;
}
(base) rvu@rvu-OptiPlex-SFF-7020:~/navya$ jobs
(base) rvu@rvu-OptiPlex-SFF-7020:~/navya$ fg
bash: fg: current: no such job
(base) rvu@rvu-OptiPlex-SFF-7020:~/navya$ bg
bash: bg: current: no such job
(base) rvu@rvu-OptiPlex-SFF-7020:~/navya$ ps
PID TTY TIME CMD
4033 pts/1 00:00:00 bash
4211 pts/1 00:00:00 ps
(base) rvu@rvu-OptiPlex-SFF-7020:~/navya$ pstree
systemd--ModemManager--3*[{ModemManager}]
--NetworkManager--3*[{NetworkManager}]
```







```
Feb 10 20:56
Terminal
Terminal
Terminal

└─{upowerd}(1311)
└─wpa_supplicant(1211)
(base) rvu@rvu-OptiPlex-SFF-7020:~/navya$ \\\
> ^C
(base) rvu@rvu-OptiPlex-SFF-7020:~/navya$ ps -o pid,ppid,cmd
error: process ID list syntax error

Usage:
ps [options]

Try 'ps --help <simple|list|output|threads|misc|all>'
or 'ps --help <s|l|o|t|m|a>'
for additional help text.

For more details see ps(1).
(base) rvu@rvu-OptiPlex-SFF-7020:~/navya$ ps -o pid,ppid,cmd
  PID  PPID  CMD
  4033   3229  bash
  5369   4033  ps -o pid,ppid,cmd
(base) rvu@rvu-OptiPlex-SFF-7020:~/navya$ nano n2.sh
(base) rvu@rvu-OptiPlex-SFF-7020:~/navya$ chmod +x n2.sh
(base) rvu@rvu-OptiPlex-SFF-7020:~/navya$ ./n2.sh
Parent PID:5517
  PID  PPID  CMD
  4033   3229  bash
  5517   4033  /bin/bash ./n2.sh
  5518   5517  sleep 20
  5519   5517  ps -o pid,ppid,cmd
(base) rvu@rvu-OptiPlex-SFF-7020:~/navya$ nano n2.sh
(base) rvu@rvu-OptiPlex-SFF-7020:~/navya$
```