

SUPERSTORE MONTHLY ANALYSIS

2020 (Year) + Februa... ▾

\$23.51K

Sum of Sales

\$2.05K

Sum of Profit

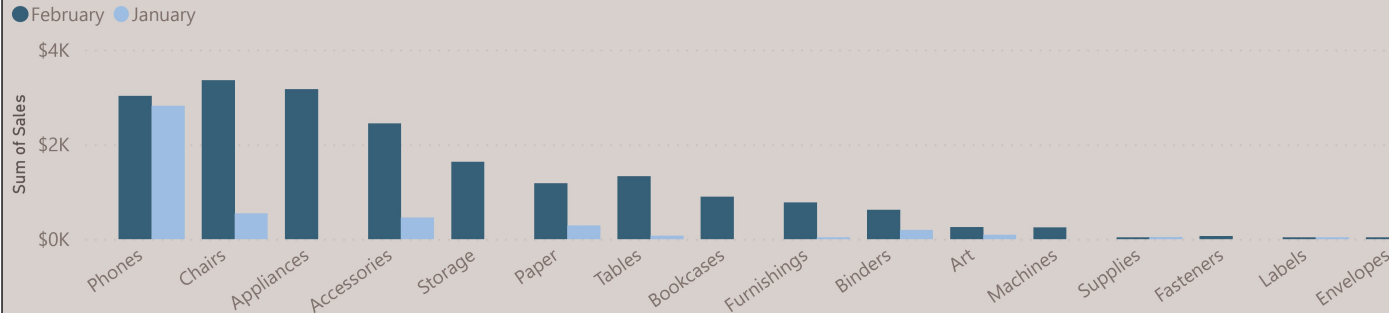
403

Sum of Quantity

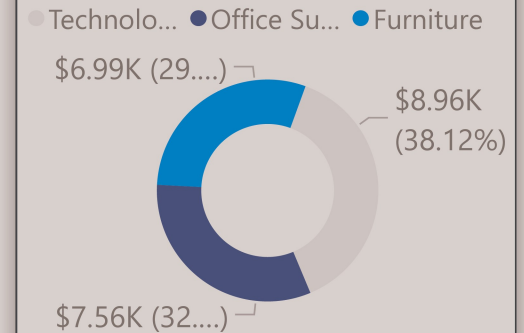
17.6%

Average of Discount

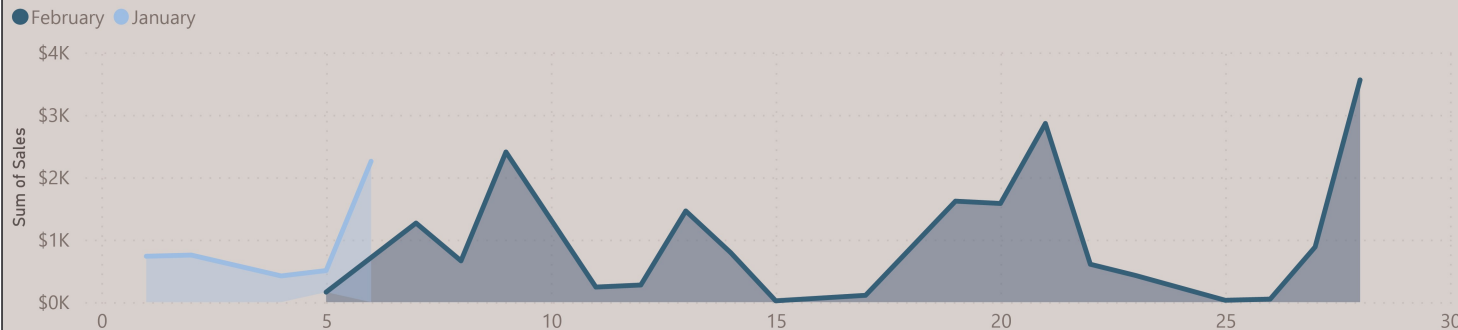
Sum of Sales by Sub-Category and Order Month



Sum of Sales by Category



Sum of Sales and First Order Month by Day and Order Month



Top 10 Customers

Customer Name	Sum of Sales
Liz Preis	\$2,113.6
Bradley Talbott	\$2,110.6
Fred Chung	\$2,011.9
Christine Kargatis	\$1,448.8
Erin Smith	\$1,443.7
Nicole Hansen	\$1,245.9
Total	\$13,928.6