


Build visuals with your data

Select or drag fields from the **Data** pane onto the report canvas.



Loan Report | Details



Total Loan Application

38.6K

MTD MoM
4.31K 6.9%

Total Funded Amount

435.76M

MTD MoM
54.0M 13.0%

Total Received Amount

473.07M

MTD MoM
58.1M 15.8%

Average Interest rate

12.05%

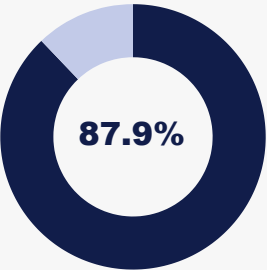
MTD MoM
12.4% 3.5%

Average DTI

13.33%

MTD MoM
13.7% 2.7%

Good Loan Issued



Good Loan Applications

33.9K

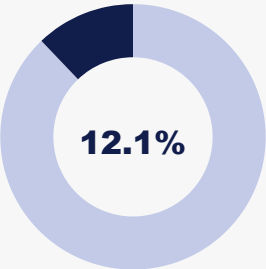
Good Loan Funded Amount

377.6M

Good Loan Received Amount

444.4M

Bad Loan Issued



Bad Loan Applications

4.7K

Bad Loan Funded Amount

58.2M

Bad Loan Received Amount

28.6M

Loan Status

| loan_status | Total Loan Application | Total Funded Amount | Total Amount Received | MTD(Total Funded Amount) | MTD(Total Received Amount) | Average Interest Rate | Average DTI |
|-------------|------------------------|---------------------|-----------------------|--------------------------|----------------------------|-----------------------|-------------|
| Charged Off | 5.33K | 65.53M | 37.28M | 8.73M | 5.32M | 13.9% | 14.0% |
| Current | 1.10K | 18.87M | 24.20M | 3.95M | 4.93M | 15.1% | 14.7% |
| Fully Paid | 32.15K | 351.36M | 411.59M | 41.30M | 47.82M | 11.6% | 13.2% |
| Total | 38.58K | 435.76M | 473.07M | 53.98M | 58.07M | 12.0% | 13.3% |

Introduction

Overview

Detail

State

All



Grade

All



Good Loan vs Bad Loan

All



Loan Report | Overview

Total Loan Application

38.6K

MTD MoM

4.31K 6.9%

Total Funded Amount

435.76M

MTD MoM

54.0M 13.0%

Total Received Amount

473.07M

MTD MoM

58.1M 15.8%

Average Interest rate

12.05%

MTD MoM

12.4% 3.5%

Average DTI

13.33%

MTD MoM

13.7% 2.7%



Introduction

Summary

Detail

State

All



Grade

All

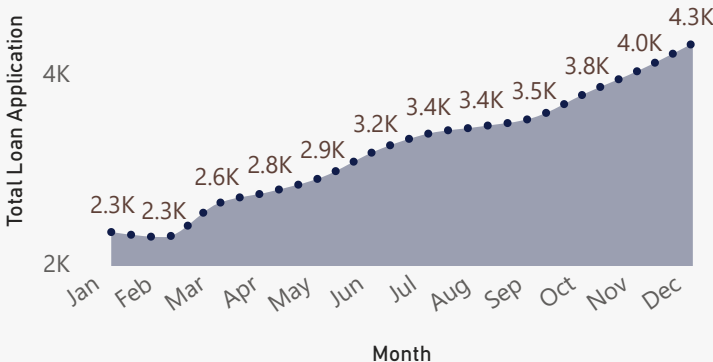


Good Loan vs Bad Loan

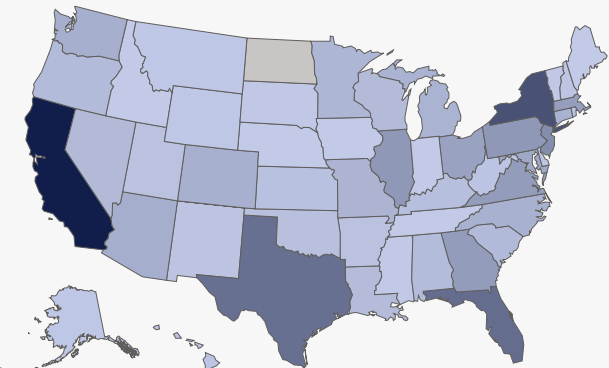
All



Total Loan Application by Month

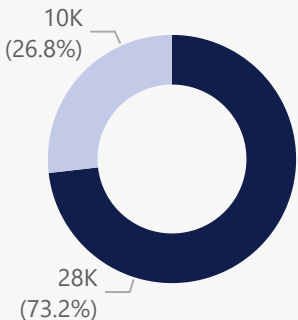


Loan Application by State

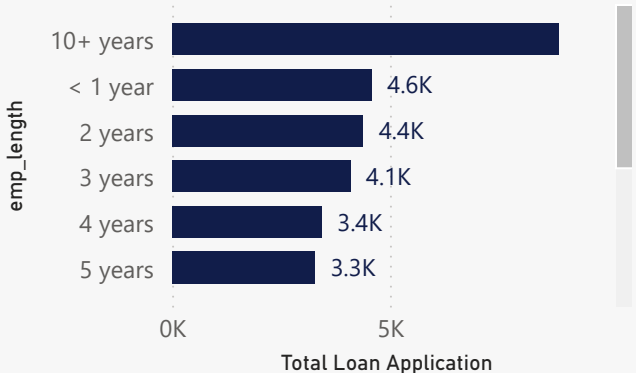


Total Loan Application by term

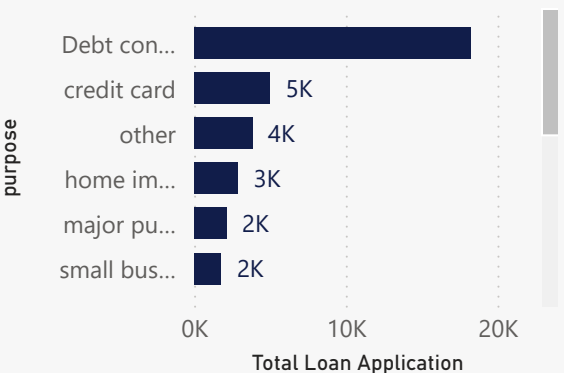
term ● 36 months ● 60 months




Total Loan Application by emp_length



Total Loan Application by purpose



Total Loan Application by home_ownership



Loan Report | Details



Total Loan Application

38.6K

MTD MoM

4.31K 6.9%

Total Funded Amount

435.76M

MTD MoM

54.0M 13.0%

Total Received Amount

473.07M

MTD MoM

58.1M 15.8%

Average Interest rate

12.05%

MTD MoM

12.4% 3.5%

Average DTI

13.33%

MTD MoM

13.7% 2.7%

| id | purpose | home_ownership | grade | sub_grade | issue_date | Total Funded Amount | int_rate | installment | Total Amount Received |
|-------|--------------------|----------------|-------|-----------|-------------------|---------------------|----------|-------------|-----------------------|
| 54734 | Debt consolidation | RENT | B | B4 | 09 August 2021 | \$25,000.0 | 11.89% | 829.10 | \$29,330.00 |
| 55742 | credit card | RENT | B | B5 | 08 May 2021 | \$7,000.0 | 10.71% | 228.22 | \$8,216.00 |
| 57245 | Debt consolidation | OWN | C | C2 | 10 March 2021 | \$1,200.0 | 13.11% | 40.50 | \$1,458.00 |
| 57416 | Debt consolidation | RENT | C | C3 | 09 November 2021 | \$10,800.0 | 13.57% | 366.86 | \$13,208.00 |
| 58915 | Debt consolidation | RENT | B | B3 | 08 April 2021 | \$7,500.0 | 10.08% | 162.34 | \$5,844.00 |
| 59006 | credit card | MORTGAGE | C | C5 | 09 September 2021 | \$3,000.0 | 14.26% | 102.92 | \$3,705.00 |
| 61390 | credit card | MORTGAGE | A | A5 | 10 February 2021 | \$4,000.0 | 7.88% | 125.13 | \$4,452.00 |
| 61419 | Debt consolidation | RENT | D | D2 | 10 February 2021 | \$5,600.0 | 14.96% | 194.02 | \$6,475.00 |
| 62102 | Debt consolidation | RENT | B | B1 | 10 April 2021 | \$3,200.0 | 9.88% | 103.08 | \$3,414.00 |
| 65426 | car | MORTGAGE | B | B1 | 09 August 2021 | \$4,000.0 | 11.14% | 131.22 | \$2,755.00 |
| 65640 | home improvement | MORTGAGE | C | C2 | 08 May 2021 | \$5,000.0 | 11.34% | 87.19 | \$3,154.00 |
| 66431 | Debt consolidation | RENT | B | B5 | 09 February 2021 | \$2,525.0 | 12.21% | 84.12 | \$3,028.00 |
| 66749 | Debt consolidation | MORTGAGE | C | C4 | 08 December 2021 | \$10,625.0 | 13.47% | 360.43 | \$12,975.00 |
| 66943 | Debt consolidation | RENT | B | B4 | 10 August 2021 | \$2,800.0 | 11.49% | 61.57 | \$3,144.00 |
| 66964 | Debt consolidation | MORTGAGE | D | D3 | 08 June 2021 | \$7,500.0 | 13.24% | 253.58 | \$9,129.00 |
| 67503 | Debt consolidation | MORTGAGE | A | A4 | 09 October 2021 | \$10,000.0 | 8.59% | 316.11 | \$11,280.00 |
| 68163 | small business | MORTGAGE | A | A3 | 10 February 2021 | \$3,000.0 | 7.14% | 92.82 | \$3,342.00 |
| 68381 | Debt consolidation | RENT | A | A5 | 08 March 2021 | \$6,625.0 | 8.63% | 209.54 | \$7,542.00 |
| Total | | | | | | \$43,57,57,075.0 | | | \$47,30,70,933.00 |

Introduction

Summary

Overview

State

All



Grade

All



Good Loan vs Bad Loan

All

