

Credit Card Transaction

Revenue

55M

Total Transaction

45M

Earned Interest

8M

Trans_Count

656K

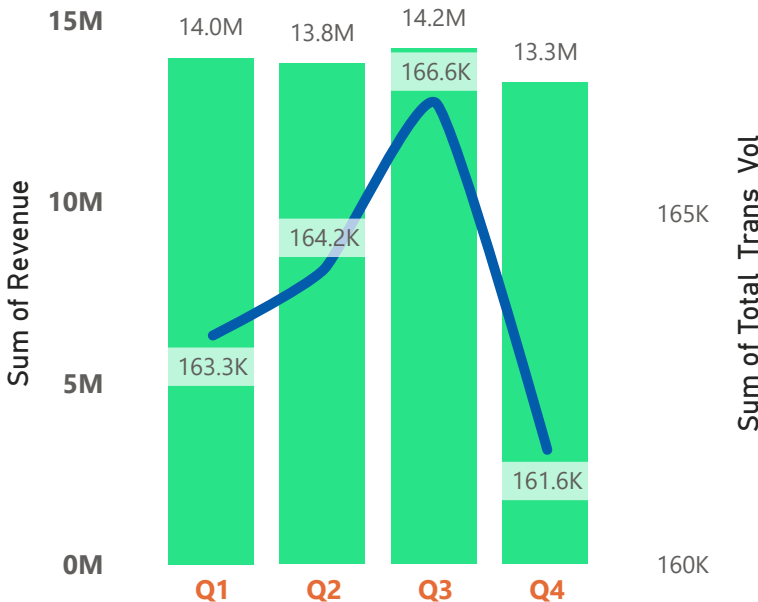
Q4

Q3

Q2

Q1

QTR Revenue and total Trans Count

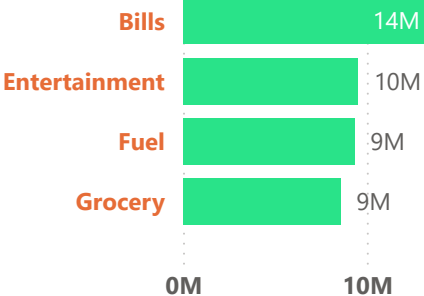


Week Start Days

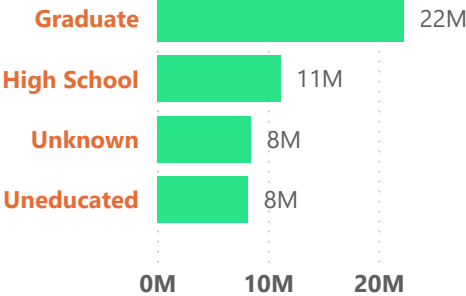
All

Card_Category	Sum of Revenue	Sum of Total_Trans_Amt	Sum of Interest_Earned
Blue	46139398	36957875	6495888
Silver	5586332	4586746	812081
Gold	2454072	2024078	373784
Platinum	1135608	953314	161629
Total	55315410	44522013	7843382

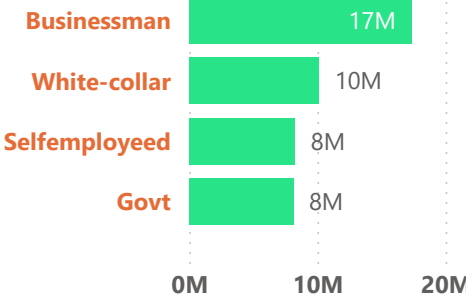
Revenue By Exp_Type



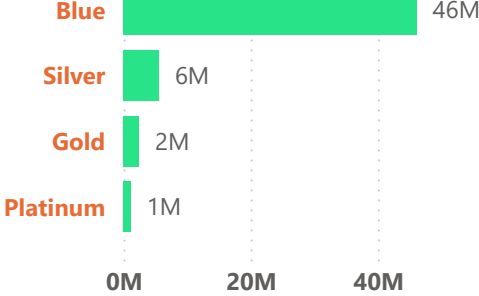
Revenue By Education



Revenue By Job_Type



Revenue By Card_Type



Customer Report

Q4

Q3

Q2

Q1

Week Start Days

All

M

F

Revenue

55M

Total Transaction

45M

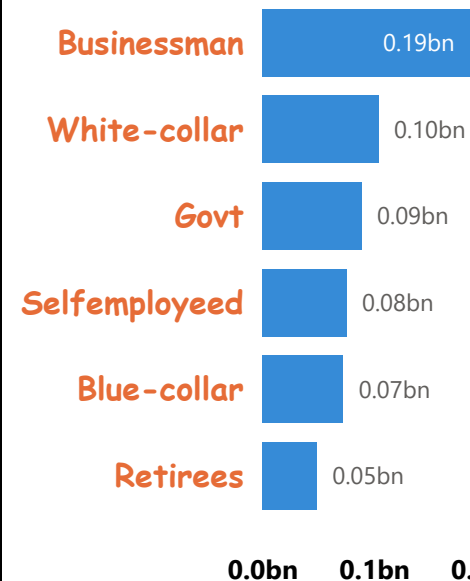
Income

576M

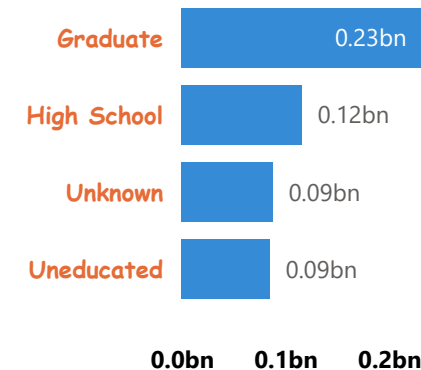
Satisfaction

3.19

Income By Job

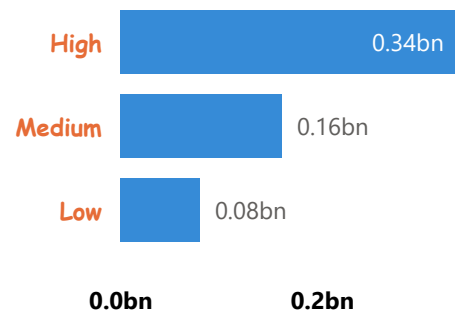


Income By Education

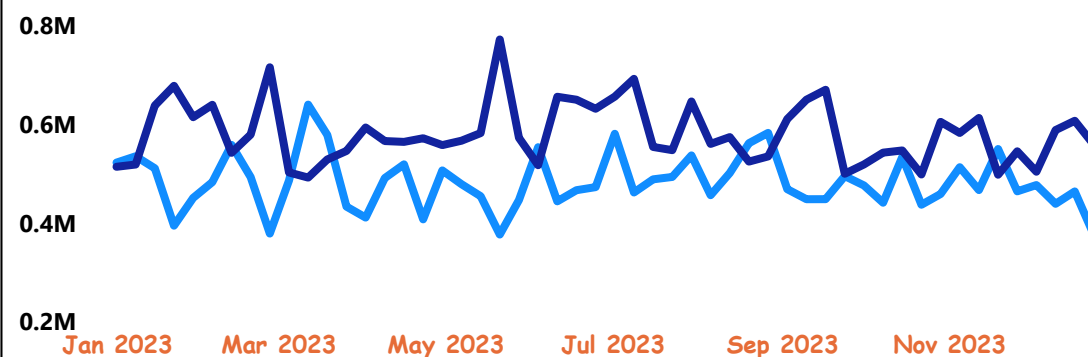


Customer_Job	Sum of Revenue	Sum of Income	Sum of Interest_Earned
Businessman	17387832	186959919	2539390
White-collar	10114656	103930055	1441074
Selfemployed	8261758	75313288	1119742
Govt	8111701	88773989	1160016
Blue-collar	6904279	72262158	952801
Retirees	4535184	48675030	630359
Total	55315410	575914439	7843382

Income By Income_Grp



Revenue By Week



Income By Age_Grp

