

SALE

## SALES ANALYSIS

\$2.18M

YTD Sales

\$811.09K

QTD Sales

27.75K

YTD Product Sold

\$19.42M

YTD review

Product Cat...

All

Qtr

☐ Select all

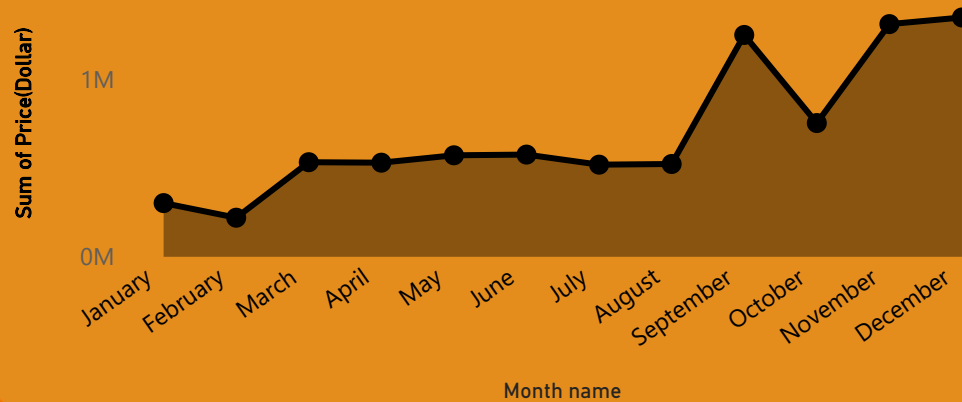
☐ Qtr 1

☐ Qtr 2

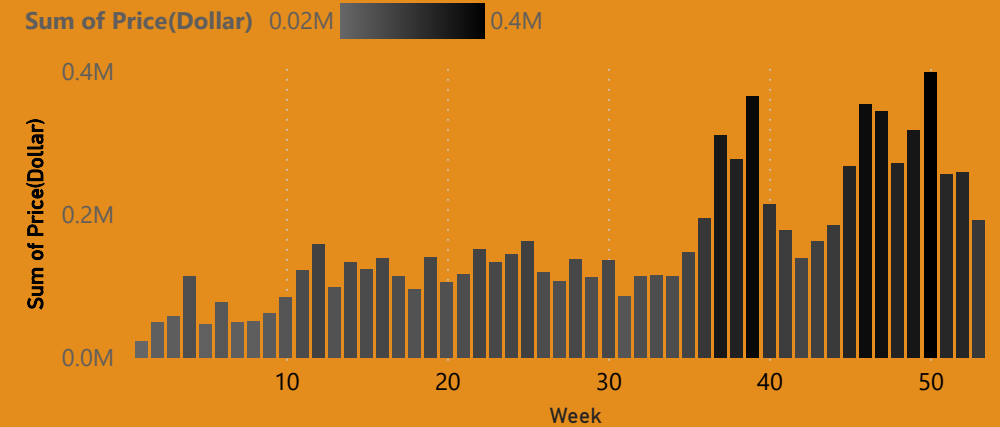
☐ Qtr 3

☐ Qtr 4

### Sales by Month



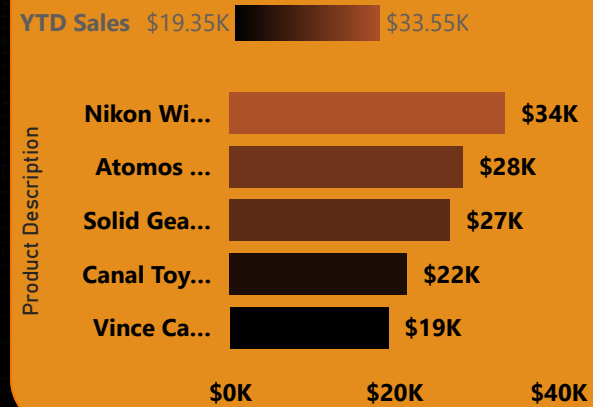
### Sales by Week



### Sales by the Product Category

Product Category	YTD Sales	QTD Sales	%GT YTD Sales
Camera	\$492,521	\$188,381	22.62%
Car Accessories	\$237,290	\$91,359	10.90%
Men Clothes	\$357,644	\$136,700	16.42%
Men Shoes	\$940,266	\$325,090	43.18%
Mobile & Accessories	\$39,178	\$39,178	1.80%
Toys	\$110,839	\$30,382	5.09%
Total	\$2,177,738	\$811,090	100.00%

### Top 5 Product by YTD Sales



### Top 5 Product by YTD Review

