

OFFICE SUPPLY ANALYSIS REPORT

Sum of Profit

¥13.83M

Sum of Revenue

¥121.22M

Sum of Gross Sales

¥127.93M

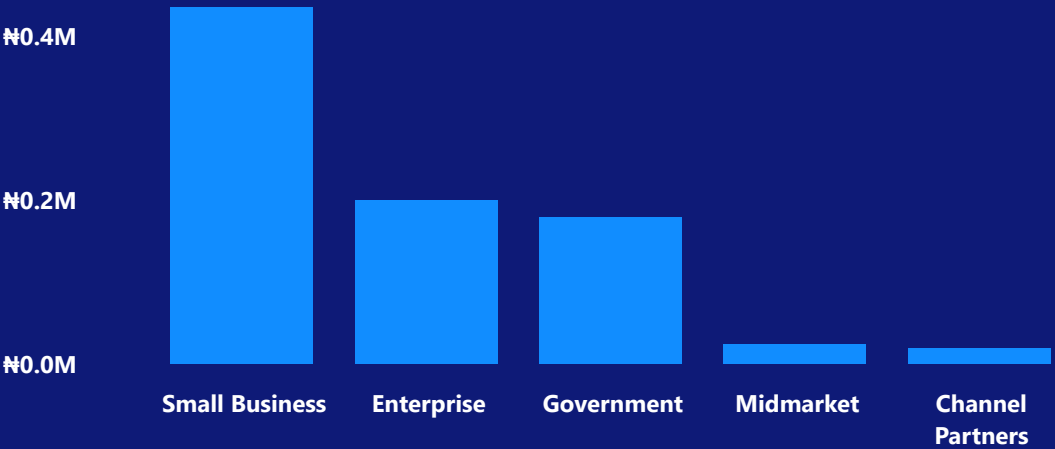
Sum of Tax on Profit

Segment	Sum of Tax on Profit	% of Total Tax
Small Business	1,295,519.20	1.87
Government	437,448.60	0.63
Enterprise	225,284.49	0.33
Midmarket	-551,670.03	-0.80
Channel Partners	-715,180.31	-1.03

Sum of Gross Sales by Product



Segment by Sum of Revenue per Order



Quarter

- ☐ Q1
- ☐ Q2
- ☐ Q3
- ☐ Q4

MONTHLY TREND ANALYSIS REPORT

Sum of Profit

¥13.83M

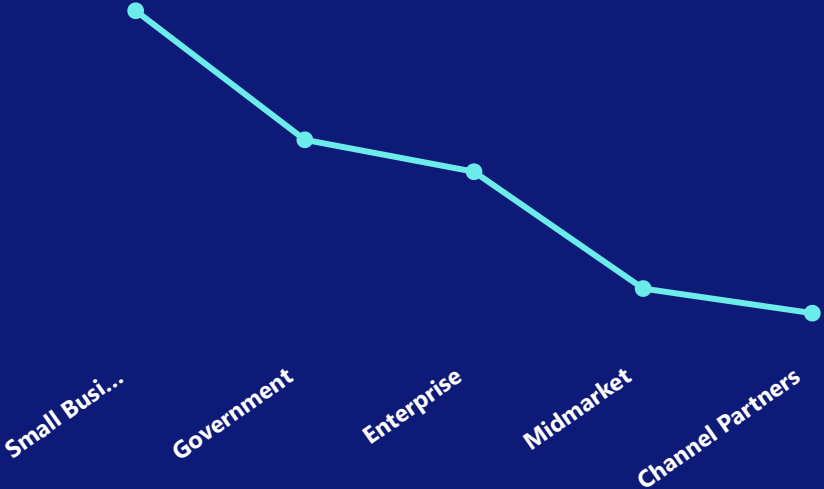
Sum of Revenue

¥121.22M

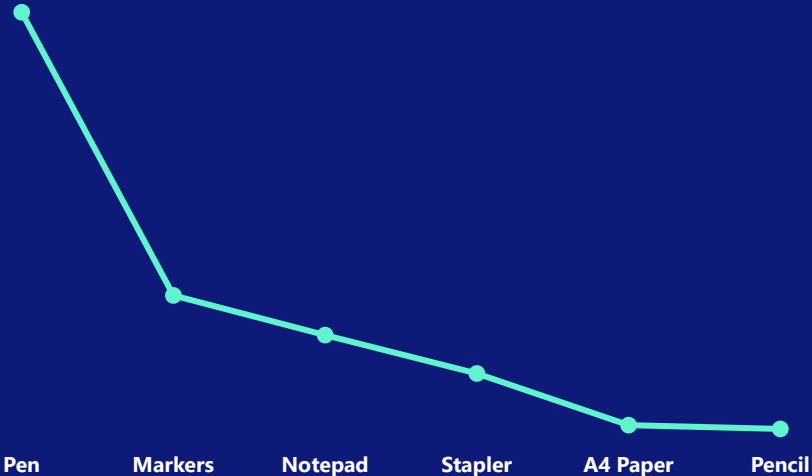
Sum of Gross Sales

¥127.93M

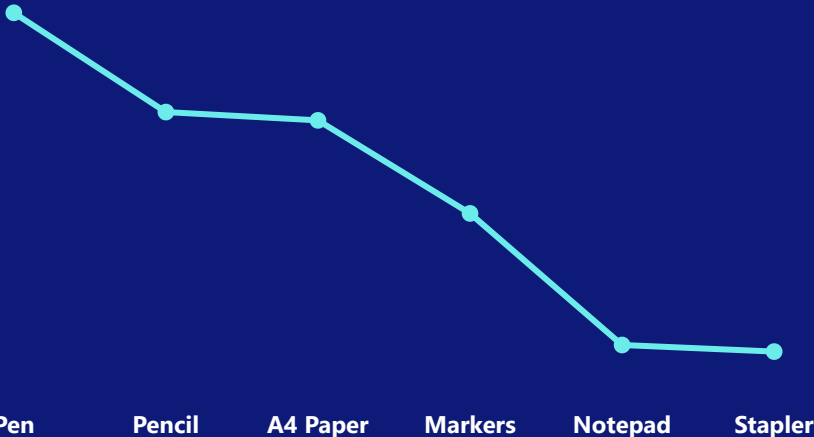
Sum of Profit by Segment



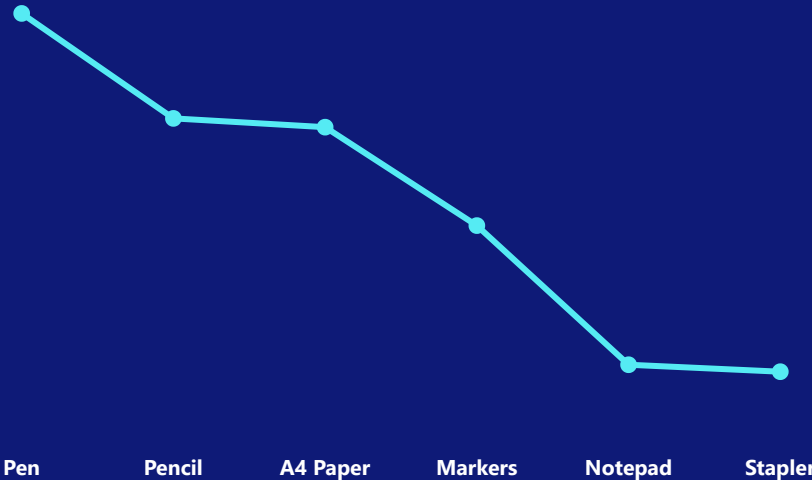
Sum of Discount by Product



Sum of Profit before Tax by Product



Sum of Profit after Tax by Product



Year

☐ 2013

☐ 2014

Month

☐ January

☐ February

☐ March

☐ April

☐ May

QUARTERLY ANALYSIS REPORT

Sum of Profit

¥13.83M

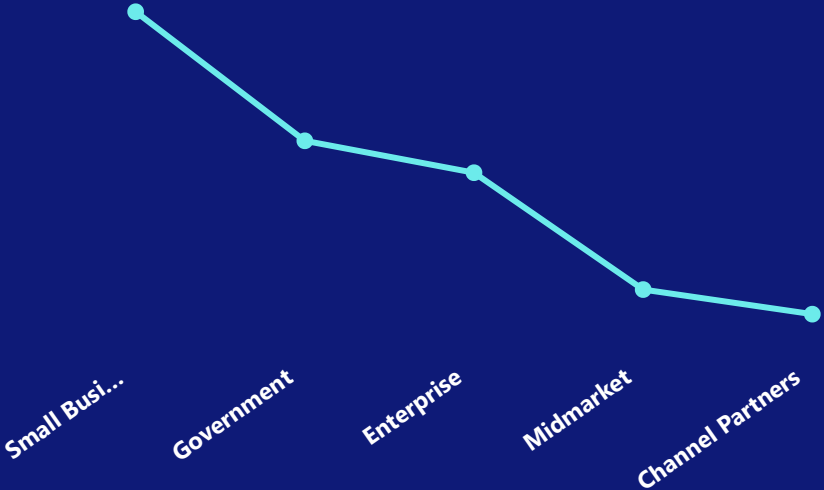
Sum of Revenue

¥121.22M

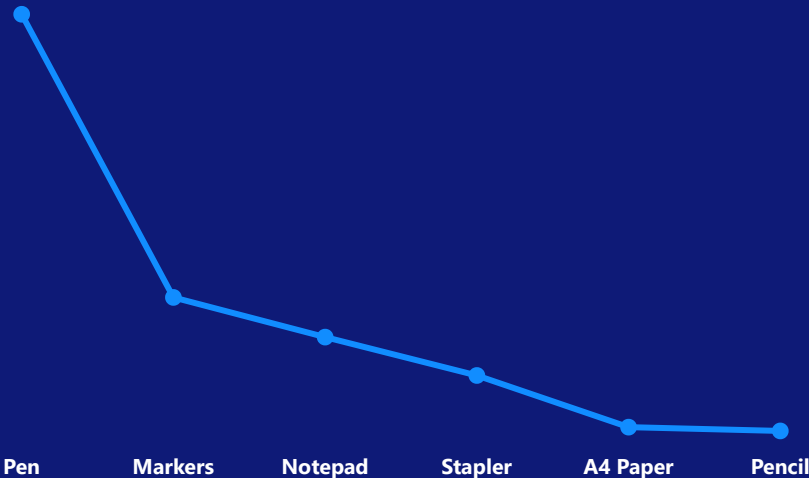
Sum of Gross Sales

¥127.93M

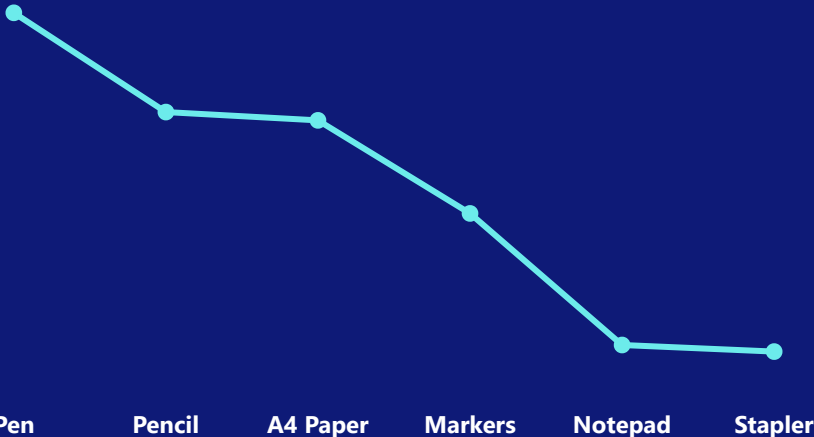
Sum of Profit by Segment



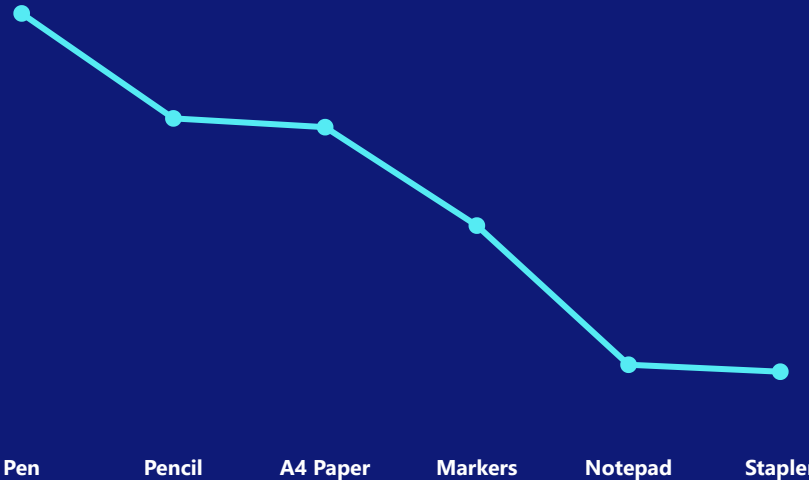
Sum of Discount by Product



Sum of Profit before Tax by Product



Sum of Profit after Tax by Product



Year

☐ 2013

☐ 2014

Quarter

☐ Q1

☐ Q2

☐ Q3

☐ Q4

HIGHER ANALYSIS REPORT

Sum of Profit

₦13.83M

Sum of Revenue

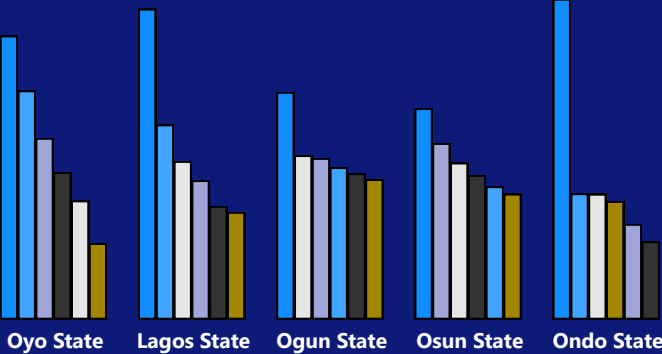
₦121.22M

Sum of Gross Sales

₦127.93M

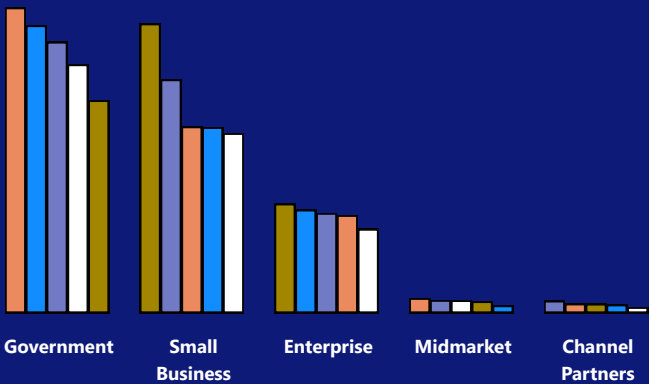
and Sum of Gross Sales by State and Product

Product ● Stapler ● Pencil ● Pen ● Notepad ● Markers ● A4 Paper



Sum of Revenue by Segment and State

State ● Lagos St... ● Ogun St... ● Ondo St... ● Osun St... ● Oyo State



Year

☐ 2013

☐ 2014

Quarter

☐ Q1

☐ Q2

☐ Q3

☐ Q4

Sum of Profit before Tax by Product

