

# Workforce Demographics Dashboard

☒ Gender

☒ Female

☒ Male

☒ Department

☒ IT

☒ Engineering

☒ Sales

☒ Human Resources

☒ Finance

☒ Marketing

☒ Accounting

☒ Business Unit

☒ Manufacturing

☒ Speciality Products

☒ Corporate

☒ Research & Development

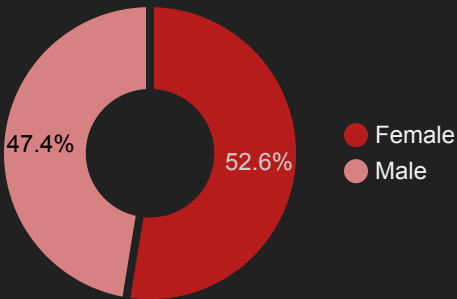
☒ Country

☒ United States

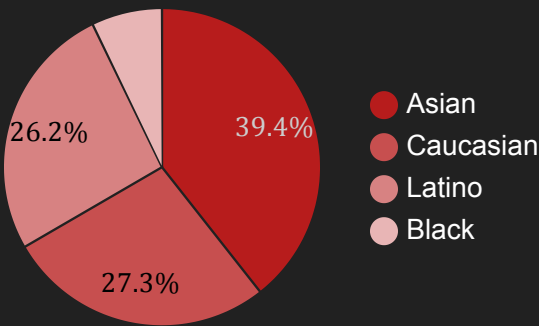
☒ China

☒ Brazil

Employee Gender Distribution



Employee Distribution by Country



Employee Count

911

Active Employees

833

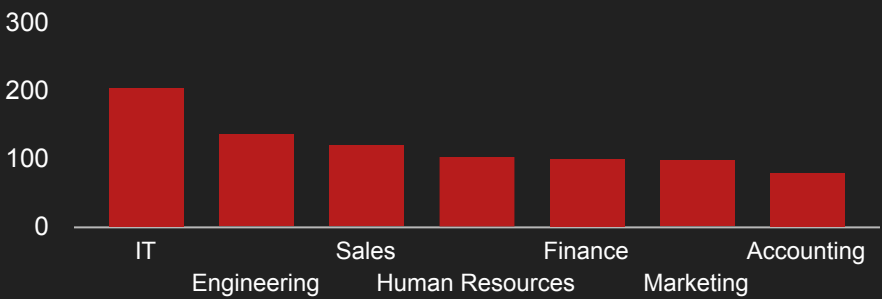
Average Age

44

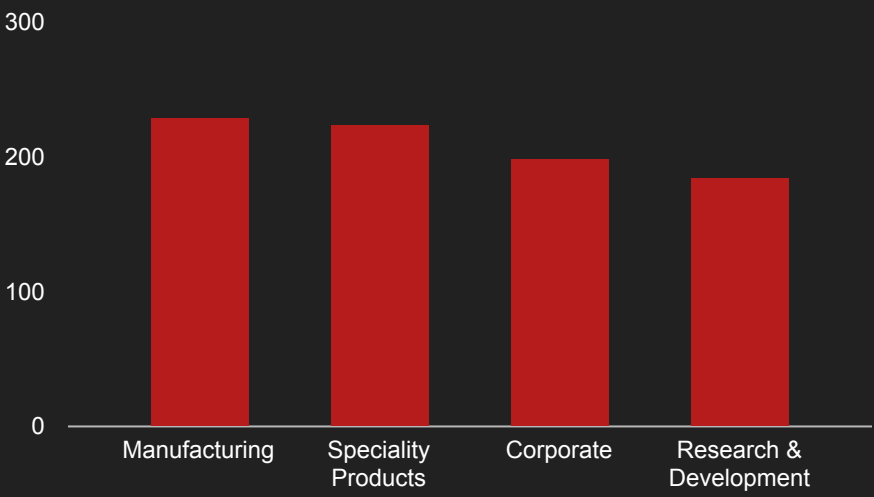
Average Annual Salary

113K

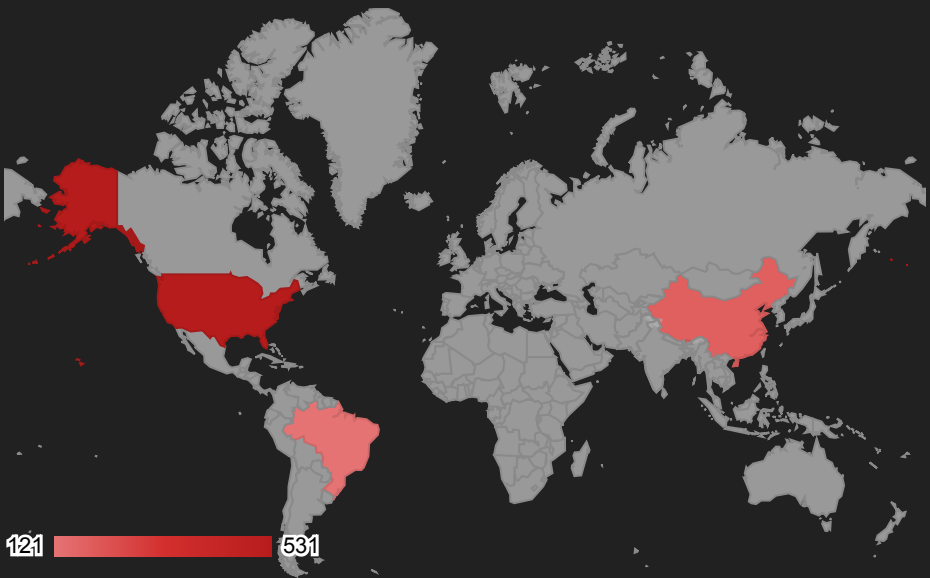
Employees by Department



Employees by Business Unit



Geographic Distribution



Active Employees by City

All					
Seattle	Phoenix	Miami	Chongqing	Ch...	Beij...
Columbus	Austin	Chicago	Shanghai	Rio de Janerio	
			Sao Paulo	Manaus	

# Remuneration Analytics Dashboard

☒ Job Title

☒ Director

☒ Vice President

☒ Sr. Manger

☐

☒ Department

☒ IT

☒ Engineering

☒ Sales

☒ Human Resources

☒ Finance

☒ Marketing

☒ Business Unit

☒ Manufacturing

☒ Speciality Products

☒ Corporate

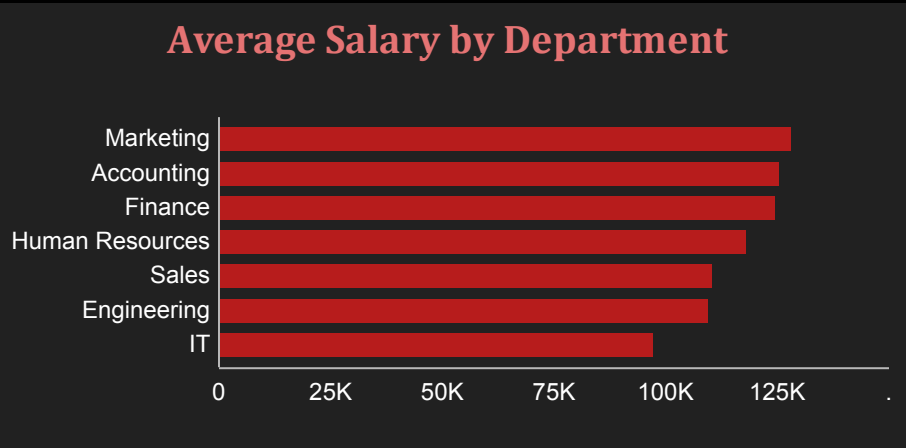
☒ Research & Devel...

☒ Country

☒ United States

☒ China

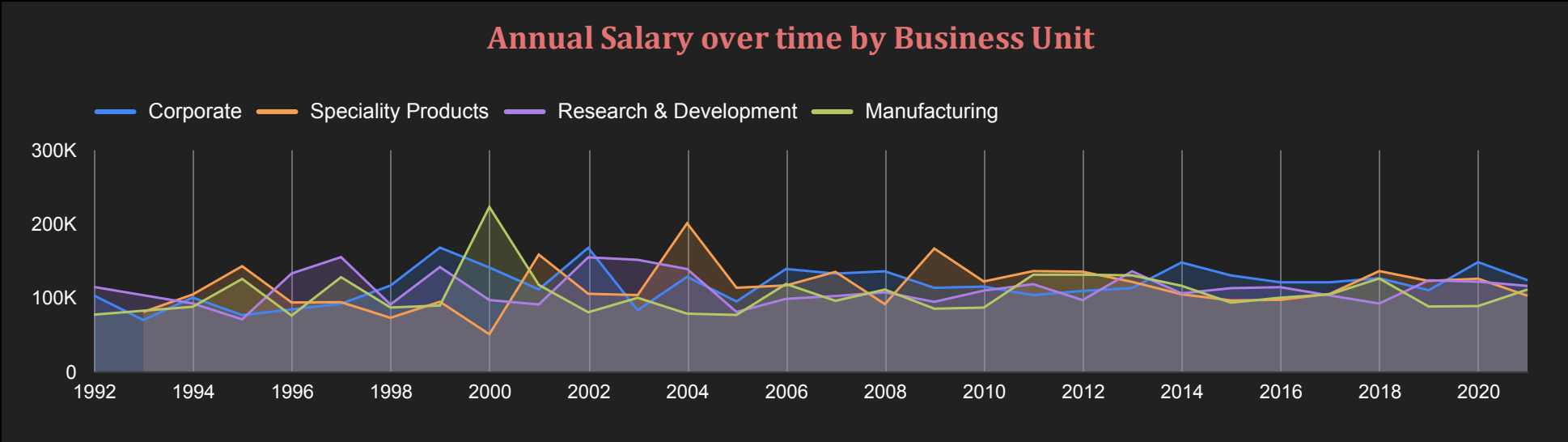
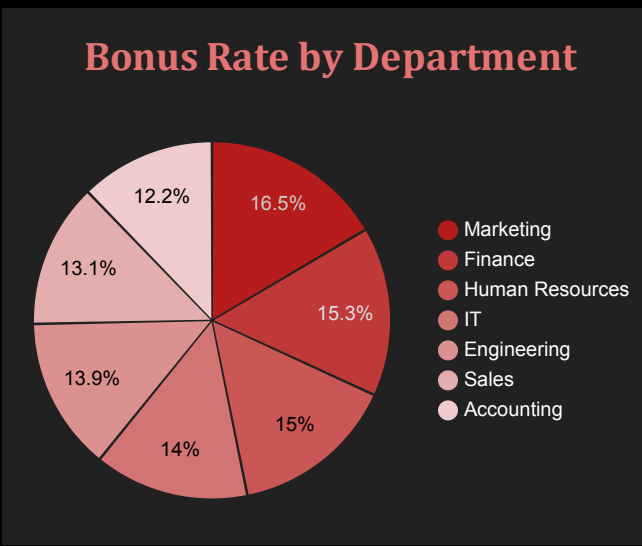
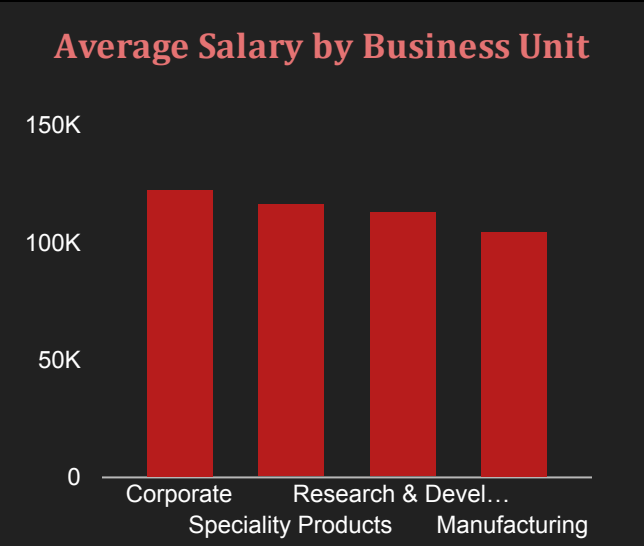
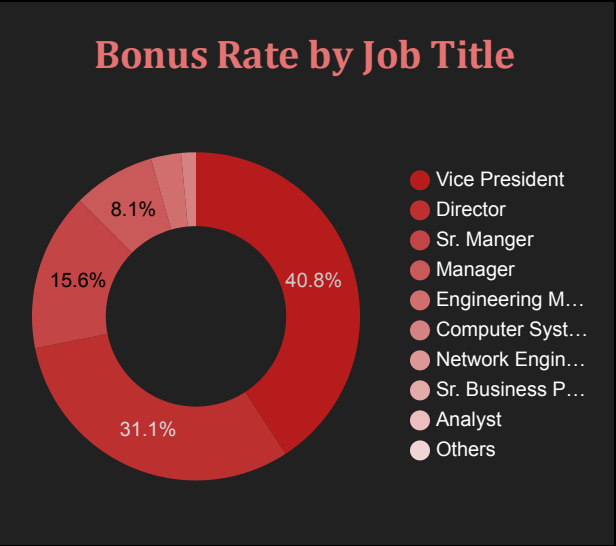
☒ Brazil



### Average Salary by Job Title and Country

	Job Title ▾	Country	Annual Salary
1.	Vice President	Brazil	225,611.62
2.	Vice President	China	224,495.39
3.	Vice President	United States	220,980.91
4.	Test Engineer	China	86,858

1 - 90 / 90 < >



# Attrition Analytics Dashboard

☒ Job Title

☒ Director

☒ Vice President

☒ Sr. Manger

☒ Department

☒ IT

☒ Engineering

☒ Sales

☒ Human Resources

☒ Finance

☒ Marketing

☒ Business Unit

☒ Manufacturing

☒ Speciality Products

☒ Corporate

☒ Research & Devel...

☒ Country

☒ United States

☒ China

☒ Brazil



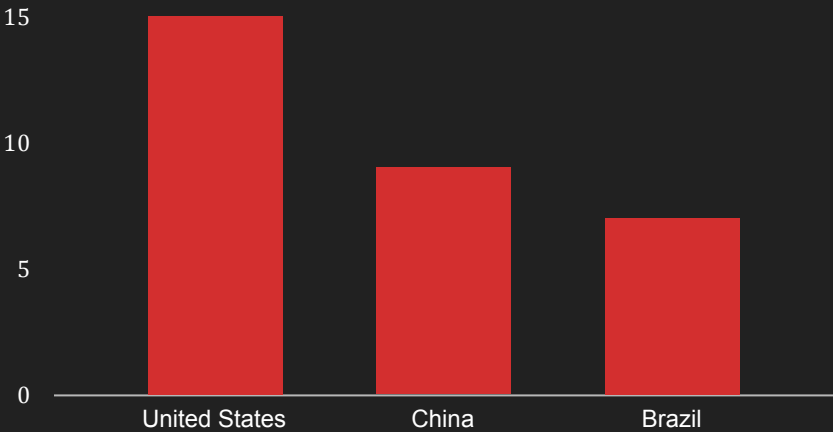
Average Tenure  
4.7



Attrition Rate by Department

	Department	Attrition ▾
1.	Engineering	15
2.	Marketing	12
3.	IT	10
4.	Sales	8
5.	Finance	7
6.	Human Resources	6
7.	Manufacturing	5
8.	Speciality Products	4
9.	Corporate	3
10.	Research & Development	2

Average Tenure by Country



Attrition by Exit year

