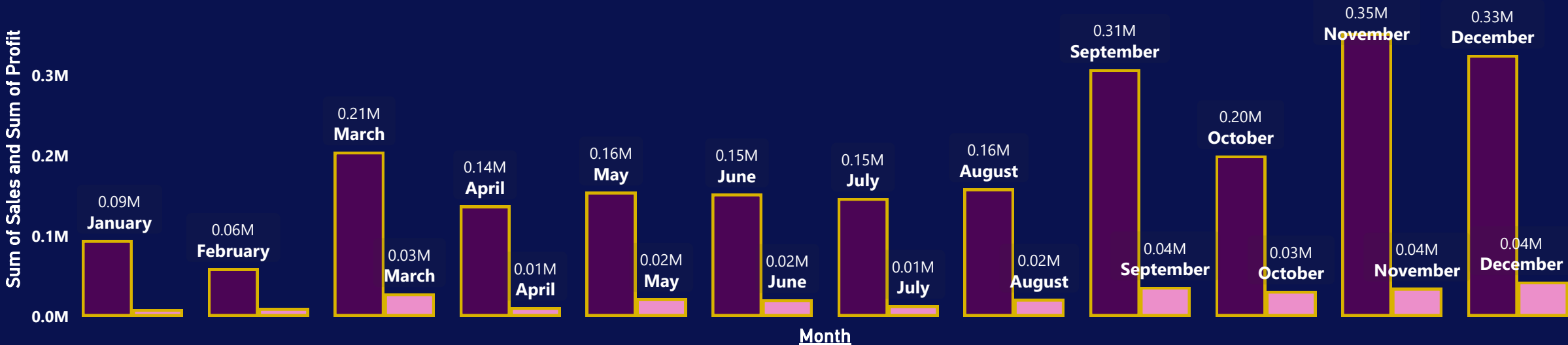


# Sum of Sales and Profit by Month and Day Name


## Sum of Sales and Profit by Month Name

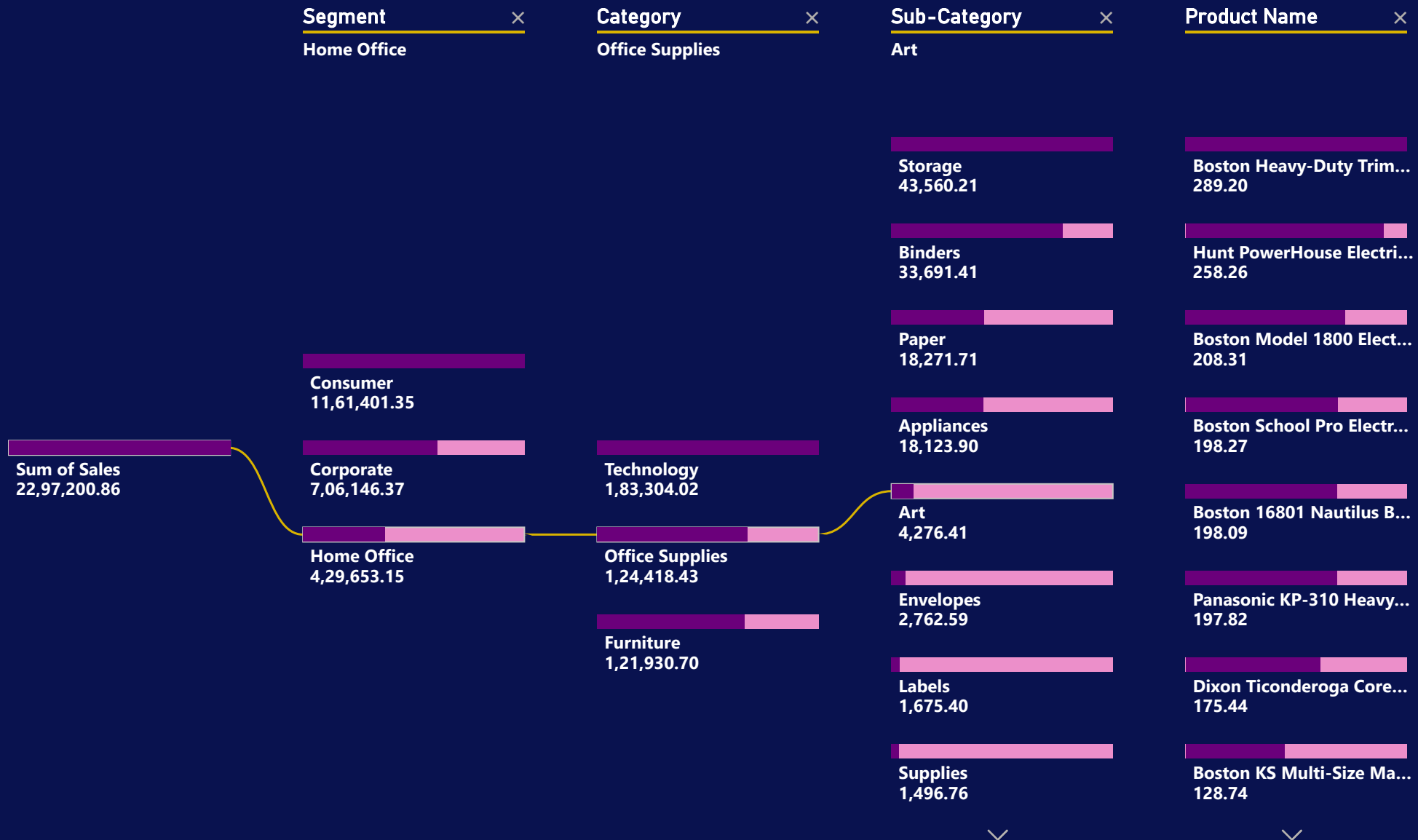
Sum of Sales Sum of Profit



## Sum of Sales and Profit by Day Name

Sum of Sales Sum of Profit





Country ×  
United States

Region ×  
West

State ×  
California

City ×

Sum of Sales  
22,97,200.86

United States  
22,97,200.86

West  
7,25,457.82

East  
6,78,781.24

Central  
5,01,239.89

South  
3,91,721.91

California  
4,57,687.63

Washington  
1,38,641.27

Arizona  
35,282.00

Colorado  
32,108.12

Oregon  
17,431.15

Nevada  
16,729.10

Utah  
11,220.06

Montana  
5,589.35

Los Angeles  
1,75,851.34

San Francisco  
1,12,669.09

San Diego  
47,521.03

Anaheim  
7,986.87

Fresno  
7,888.53

Sacramento  
7,311.28

San Jose  
6,071.23

Oakland  
5,964.42