

Credit Card Transactions Report

Revenue

55M

Amount

45M

Total Interest

7.84M

Count

656K

Silver	Blue	Gold	Platinum
740.41M	738.99M	738.42M	729.88M

card_category	Sum of revenue	Sum of total_trans_amt	Sum of interest_earned
Blue	46139398	36957875	64,95,887.74
Gold	2454072	2024078	3,73,784.16
Platinum	1135608	953314	1,61,629.05
Silver	5586332	4586746	8,12,081.28
Total	55315410	44522013	78,43,382.23

F
739.07M

M
738.93M

week_start_date

All

med
739.7M

low
739.0M

high
737.9M

Q4

796.7M

Q3

734.0M

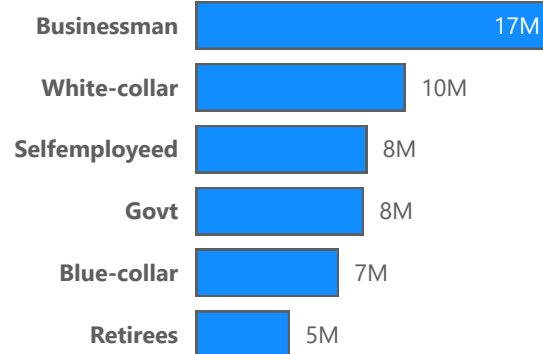
Q2

715.4M

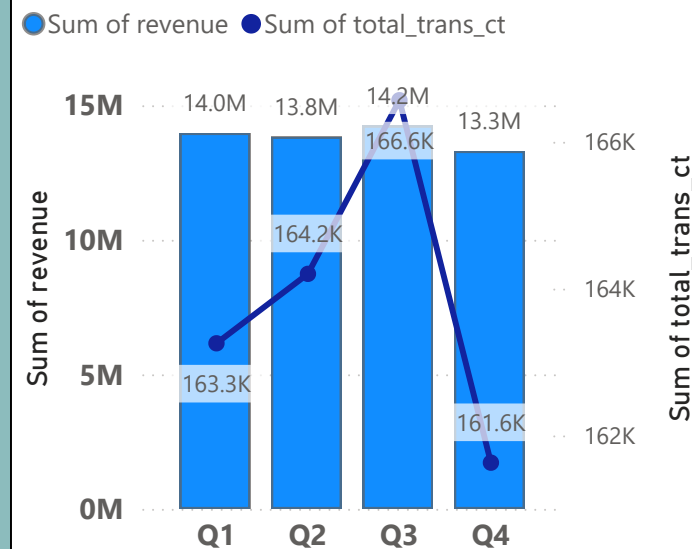
Q1

710.6M

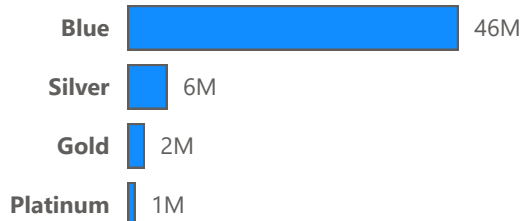
Sum of revenue by customer_job



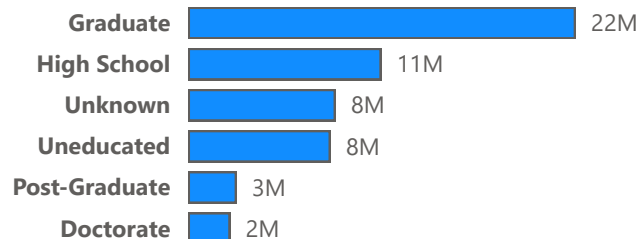
QTR Revenue and Total_trans_count



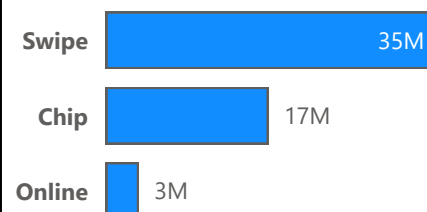
Revenue by card_category



Revenue by education_level



Revenue by use_chip



Revenue by exp_type

