

17/20

8/8

Performance

Best Practices

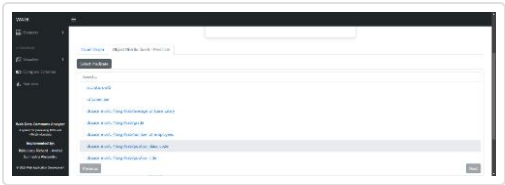
17/20

Performance

 0–49

50–89

90–100



METRICS

Expand view

Total Blocking Time


0 ms


Cumulative Layout Shift

0

Interaction to Next Paint

50 ms

 View Treemap

 View Trace



Show audits relevant to: All TBT CLS INP

DIAGNOSTICS

Minify CSS — Potential savings of 10 KiB



Enable text compression — Potential savings of 11 KiB



- Minimize main-thread work — 2.2 s
- Avoid non-composited animations — 16 animated elements found
- Avoids enormous network payloads — Total size was 29 KiB
- JavaScript execution time — 1.2 s
- Minimizes work during key interaction — 50 ms spent on event 'pointerup'

More information about the performance of your application. These numbers don't [directly affect](#) the Performance score.

PASSED AUDITS (18)

Show

8/8

Best Practices

PASSED AUDITS (8)

Show

Captured at Feb 3, 2025, 10:27 PM GMT+2

User interactions timespan

Emulated Desktop with Lighthouse 12.2.1

Custom throttling

Single page session

Using Chromium 132.0.0.0 with devtools