
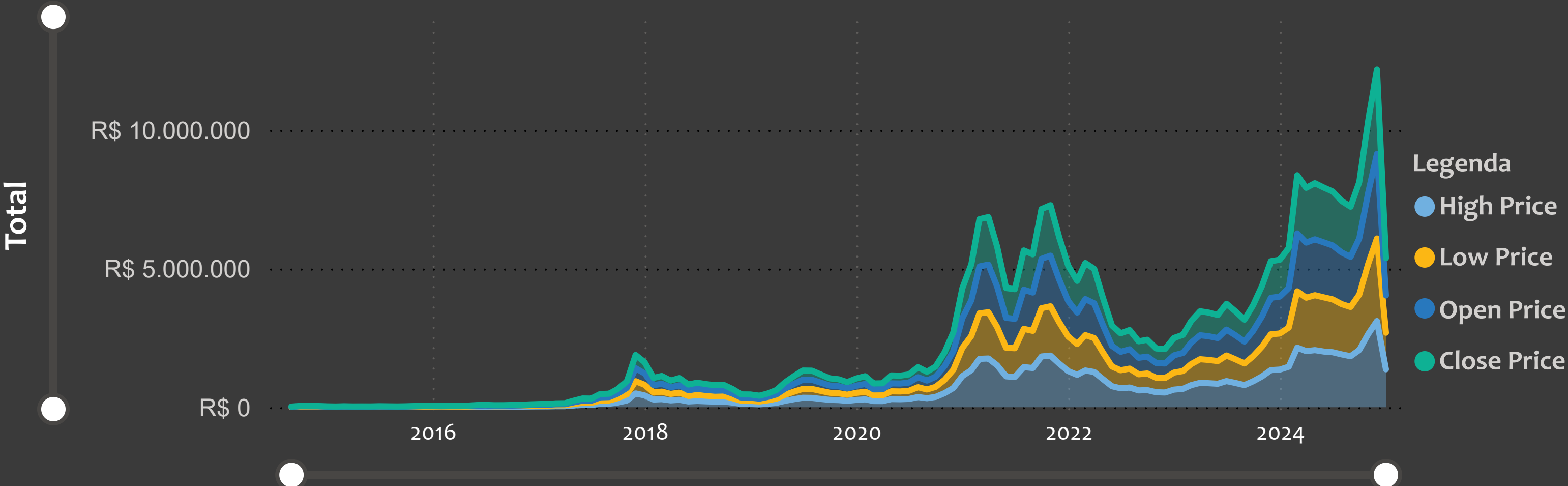


# Dashboard criptomoeda BTC USD

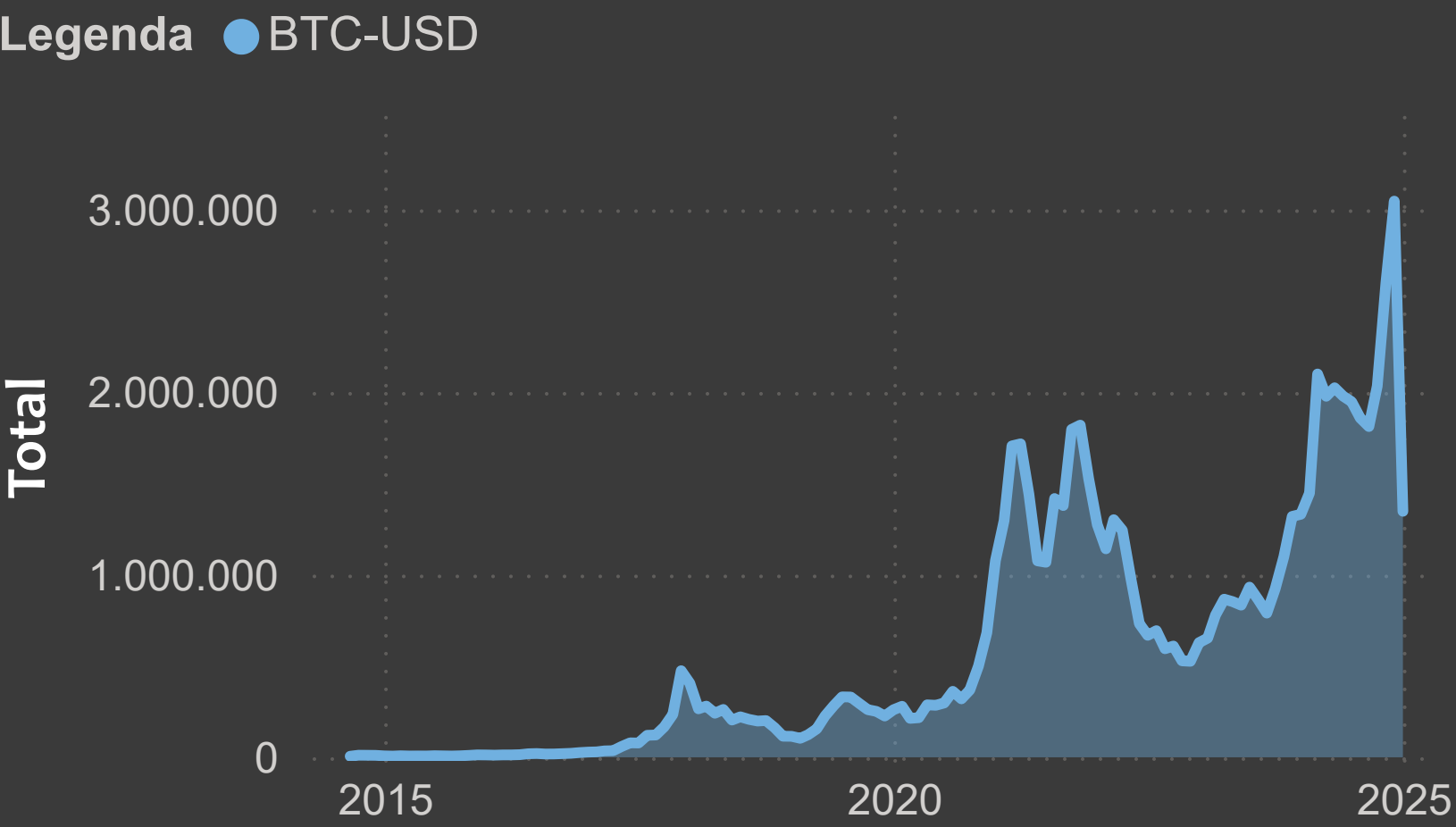


Evolução Preços



Evolução preços bitcoin

Bitcoin fechado



Bitcoin fechado

Tabela

Symbol	Ano	Close Price	High Price	Low Price	Open Price	Volume
BTC-USD	2015	R\$ 199,26	R\$ 211,731	R\$ 194,875	R\$ 207,834	23.469.700
BTC-USD	2015	R\$ 211,315	R\$ 215,241	R\$ 205,153	R\$ 212,907	24.051.100
BTC-USD	2015	R\$ 214,861	R\$ 216,728	R\$ 207,318	R\$ 211,471	18.658.300
BTC-USD	2015	R\$ 210,339	R\$ 218,695	R\$ 194,506	R\$ 200,05	30.085.100
BTC-USD	2015	R\$ 208,097	R\$ 221,591	R\$ 199,771	R\$ 209,07	38.421.000
BTC-USD	2015	R\$ 219,839	R\$ 221,807	R\$ 215,332	R\$ 220,282	21.115.100
BTC-USD	2015	R\$ 221,764	R\$ 222,199	R\$ 217,614	R\$ 219,208	15.206.200
BTC-USD	2015	R\$ 219,185	R\$ 223,406	R\$ 218,074	R\$ 219,732	17.201.900
BTC-USD	2015	R\$ 223,833	R\$ 223,833	R\$ 218,649	R\$ 219,073	22.562.000
BTC-USD	2015	R\$ 178,103	R\$ 223,894	R\$ 171,51	R\$ 223,894	97.638.704
BTC-USD	2015	R\$ 220,11	R\$ 222,077	R\$ 217,010	R\$ 222,200	27.701.200

Indicador

