



Project by
Md Rafi Islam

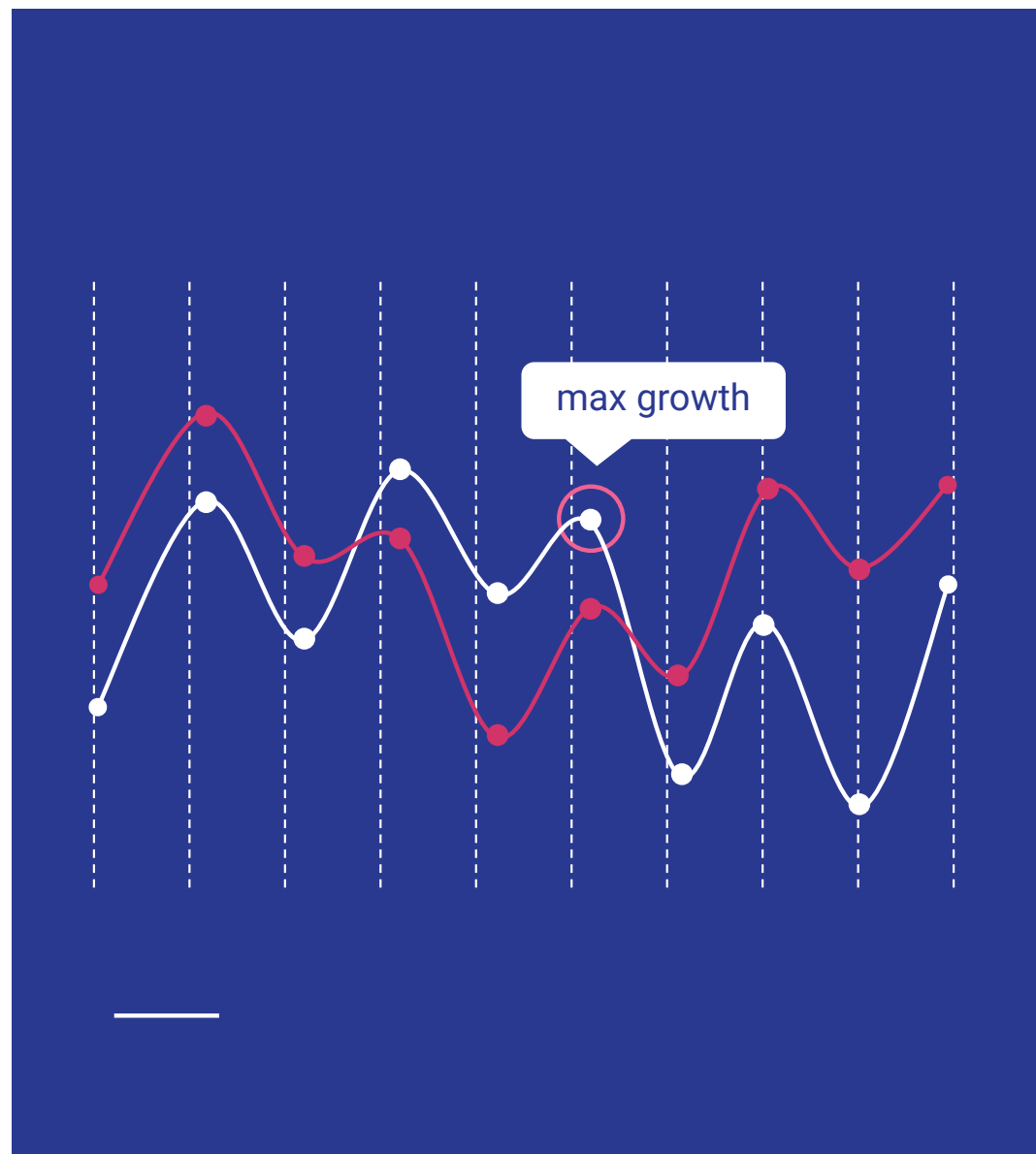


Contact

Email: rakars23@gmail.com



[Github](#)





SALES DASHBOARD

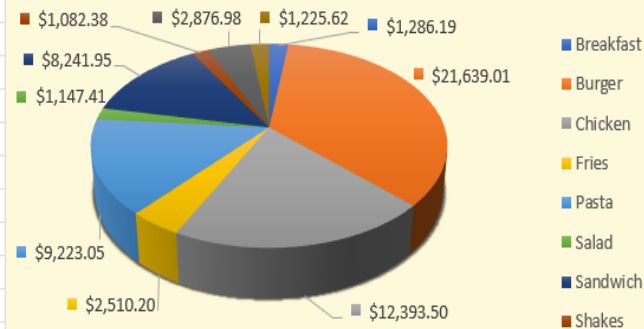
\$61,626.29
Total Revenue

5370
Total Orders

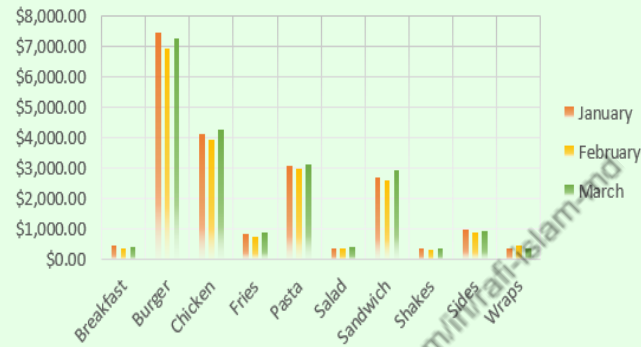
Side Salad
Most Orderd Item

1.06
Avg Items per Order

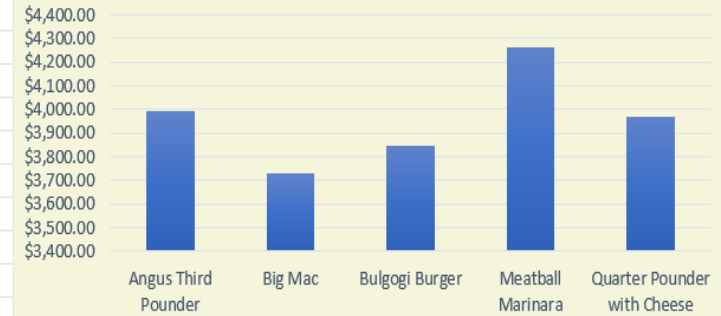
TOP EARNING CATEGORIES



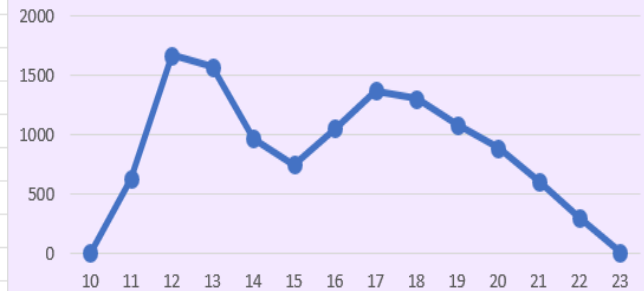
MONTHLY REVENUE TRENDS



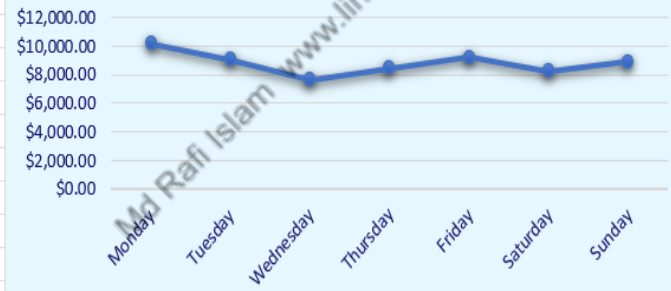
BEST-SELLING DISHES



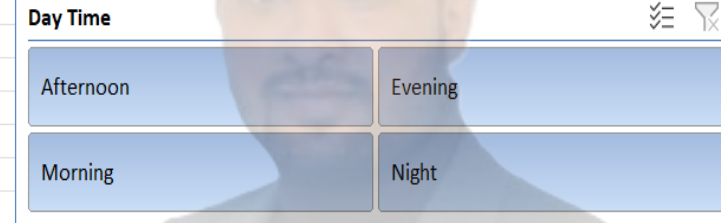
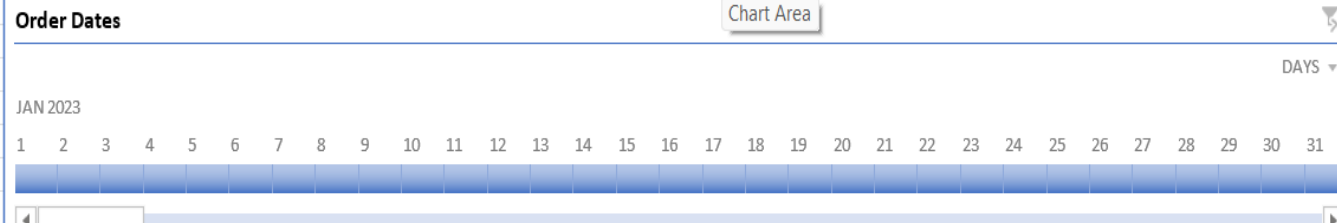
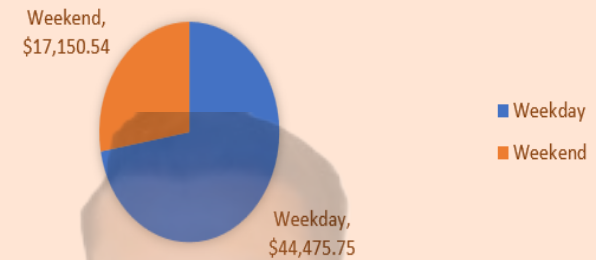
WHEN CUSTOMERS ORDER MOST



DAILY SALES INSIGHTS



WEEKDAY V/S WEEKEND PERFORMANCE





SALES DASHBOARD

\$598.60

Total Revenue

55

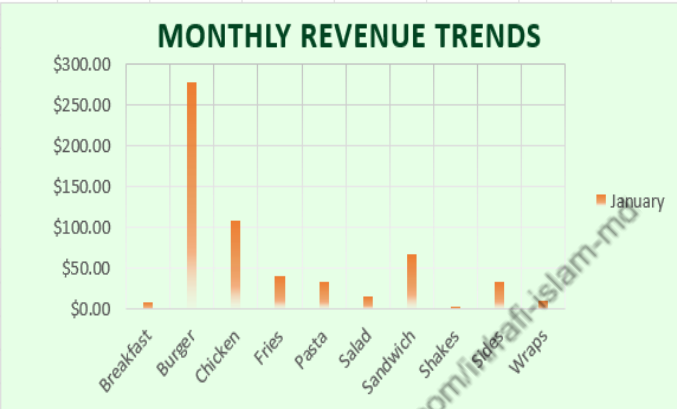
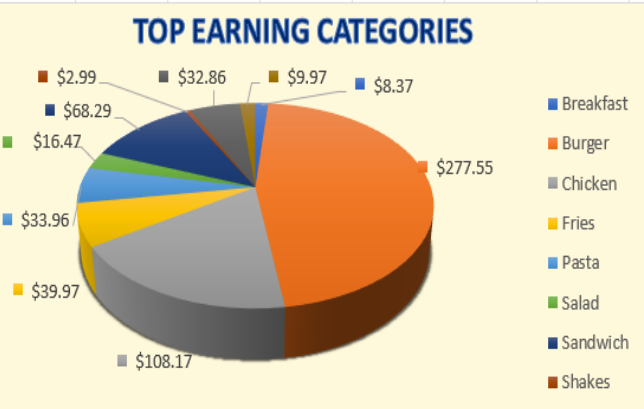
Total Orders

Big Mac

Most Orderd Item

1.10

Avg Items per Order



Order Dates

JAN 2023

1 2 3 4 5 6 7 8 9 10 11 12 13 14 15 16 17 18 19 20 21 22 23 24 25 26 27 28 29 30 31

Day Time

Afternoon

Morning

Evening

Night



SALES DASHBOARD

\$652.74

Total Revenue

51

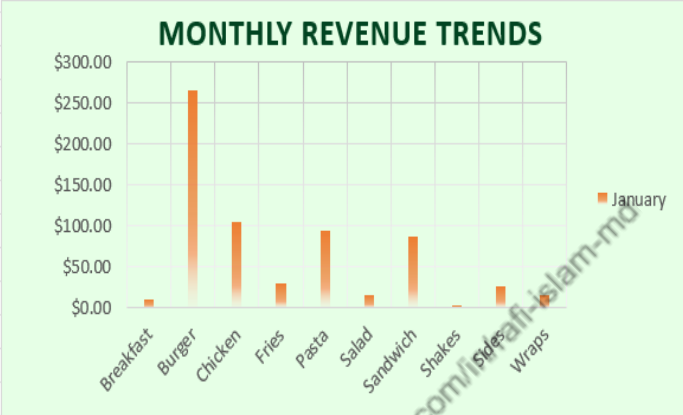
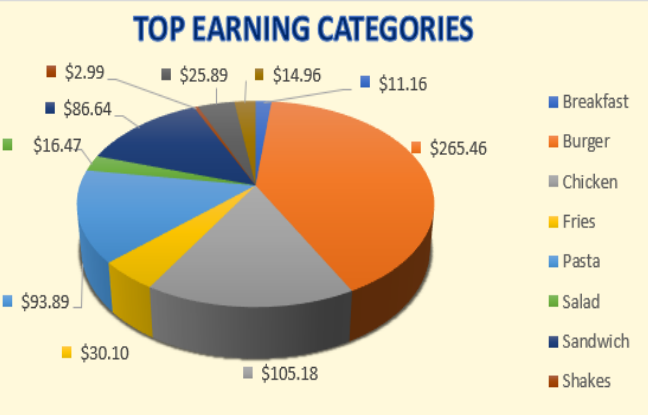
Total Orders

Angus Third Pounder

Most Orderd Item

1.33

Avg Items per Order



Order Dates

JAN 2023

1 2 3 4 5 6 7 8 9 10 11 12 13 14 15 16 17 18 19 20 21 22 23 24 25 26 27 28 29 30 31

21

Day Time

Afternoon

Morning

Evening

Night

McDonald's Business Insights Report

This professionally curated report highlights key trends and performance insights from McDonald's operations, focusing on revenue generation, top-selling items, and customer behaviour patterns.

1. Top Earning Categories:

- Breakfast and Burgers consistently lead in revenue generation, contributing significantly to monthly sales.
- Sandwiches, salads, and fries maintain a stable performance, complementing the main categories.

2. Monthly Revenue Trends:

- Steady growth in revenue is observed across multiple months, with notable peaks in January and March.
- Seasonal fluctuations and promotional campaigns likely impact these trends.

3. Best-Selling Items:

- Top-performing menu items include:
 - Big Mac
 - Quarter Pounder with Cheese
 - Bulgogi Burger
 - Angus Third Pounder
- Consistent demand for Chicken items and Fries further supports sales.

4. Customer Ordering Patterns:

- Afternoons and evenings witness the highest customer activity, aligning with meal timings.
- Weekends outperform weekdays in overall sales, reflecting increased leisure dining.

5. Daily Sales Insights:

- Weekends, particularly Saturdays, show the highest sales volumes, attributed to family outings and gatherings.
- Weekday trends are stable, with peak sales around lunch and dinner hours.

6. Key Observations:

- The strategic focus on breakfast and burgers as revenue pillars proves effective.
- High weekend sales indicate opportunities for targeted promotions during these periods.

Conclusion:

Peaks in weekend and evening sales highlight opportunities for targeted promotions to maximize customer engagement. To sustain growth, focusing on seasonal campaigns and enhancing weekend offers could further boost profitability while solidifying market leadership.