

Credit Card Transaction Report

Revenue

57M

Total Transaction
Amt

46M

Total Interest
Earned

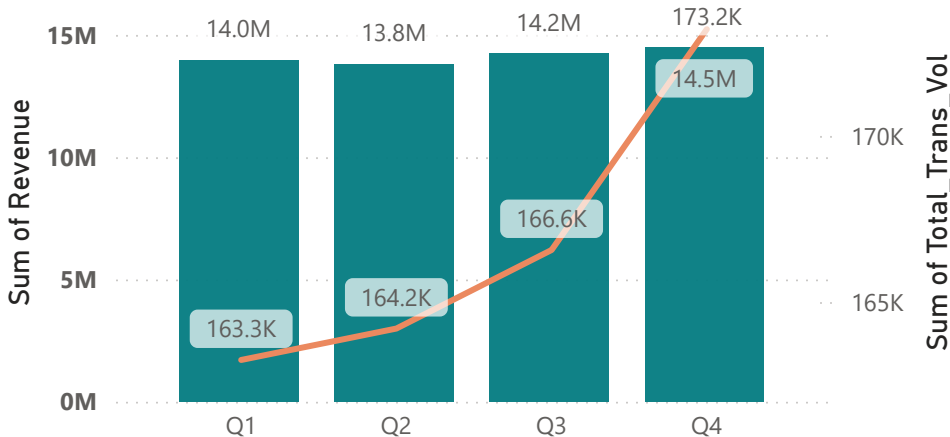
8M

No of transactions

667K

Revenue and Total_Trans_Vol by Qtr

● Sum of Revenue ● Sum of Total_Trans_Vol



Card_Category Sum of Revenue Sum of Total_Trans_Amt Sum of Interest_Earned

Platinum	1135608	953314	161629
Gold	2533682	2091362	384755
Silver	5659109	4647596	821923
Blue	47188612	37840749	6614173
Total	56517011	45533021	7982480

Week_Start_Date

All

Q4

Q3

Q2

Q1

F

M

Gold

Silver

Blue

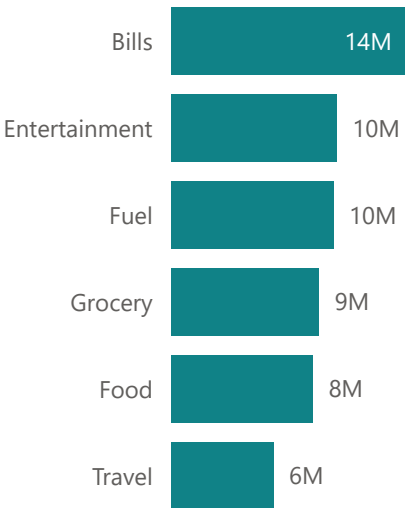
Plati...

LOW

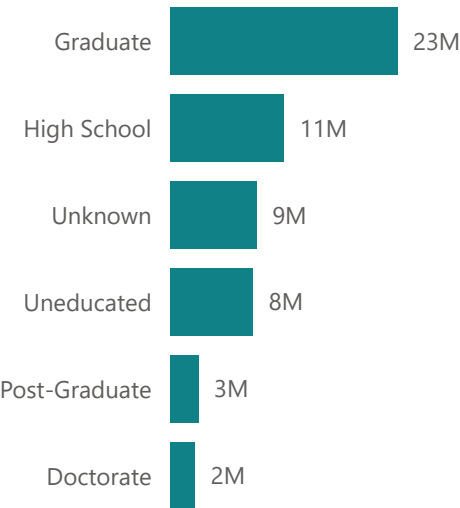
MED

HIGH

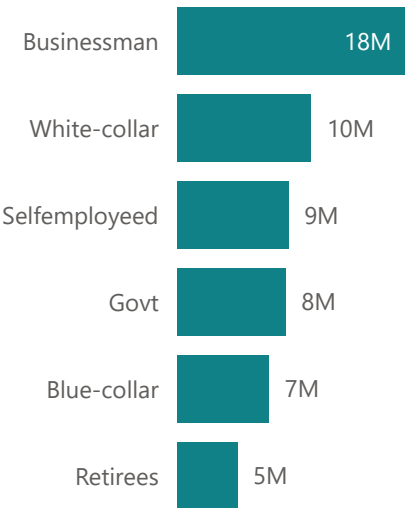
Revenue by Expenditure



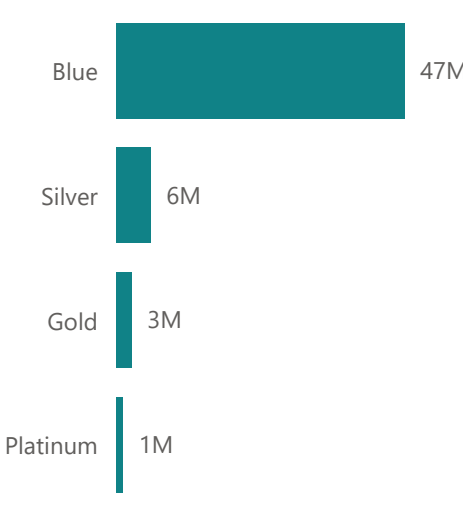
Revenue by Education



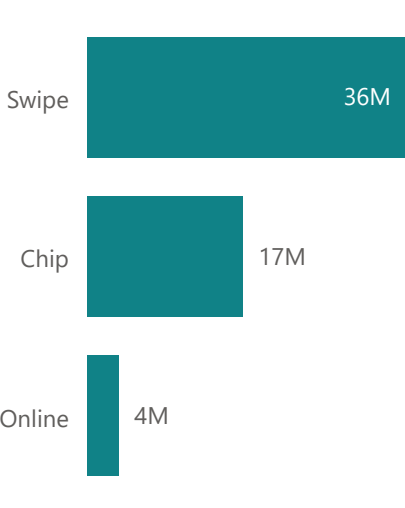
Revenue by Customer Job



Revenue by Card Category



Revenue by Use Chip



Credit Card Customer Report

Revenue

57M

Income

588M

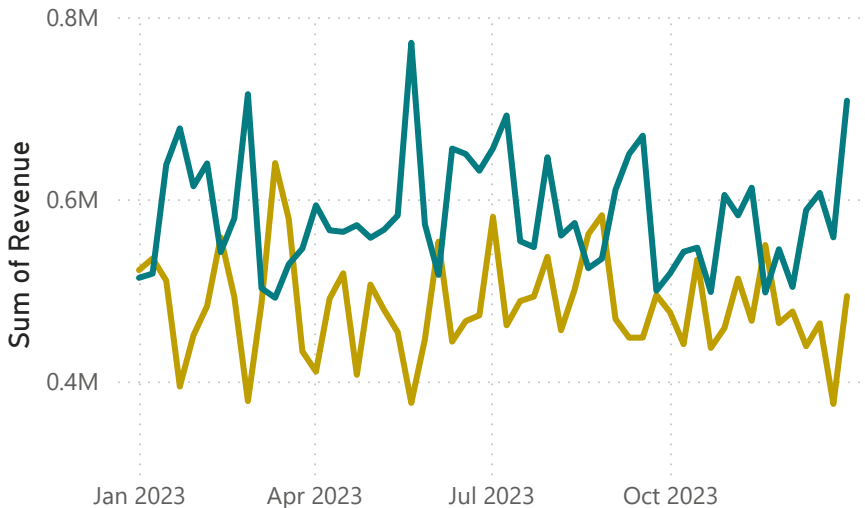
Total Interest

8M

CSS

3.19

Revenue by Week



Customer_Job	Sum of Revenue	Sum of Interest_Earned	Sum of Income
--------------	----------------	------------------------	---------------

Retirees	4617448	641692	49619308
----------	---------	--------	----------

Blue-collar	7040606	967751	73516911
-------------	---------	--------	----------

Selfemployeed	8542826	1141510	77659931
---------------	---------	---------	----------

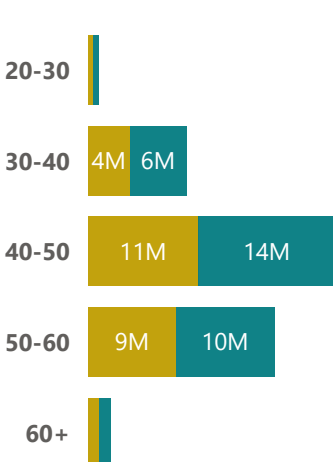
Govt	8335534	1182231	90834727
------	---------	---------	----------

White-collar	10283124	1464691	105618475
--------------	----------	---------	-----------

Businessman	17697472	2584604	190350431
-------------	----------	---------	-----------

Total	56517011	7982480	587599783
-------	----------	---------	-----------

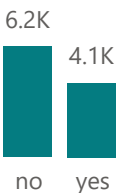
Age Group



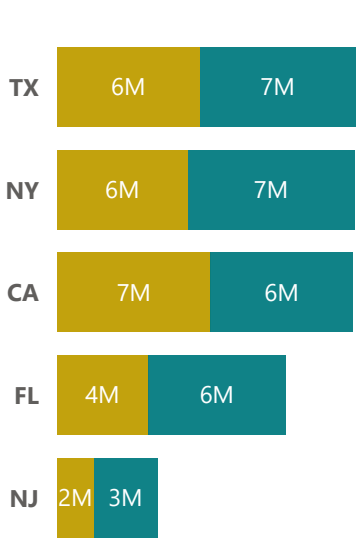
House Owners



Car Owners



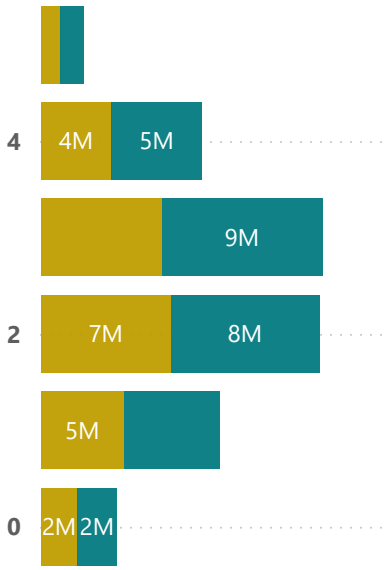
Top 5 States



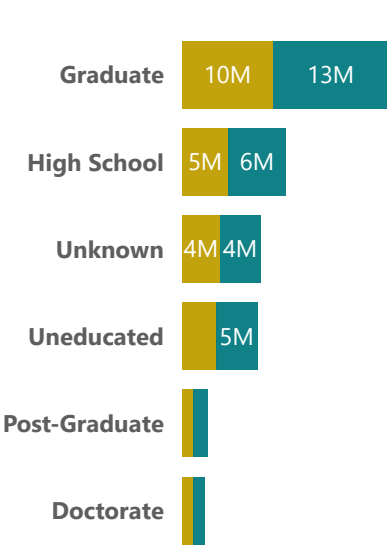
Marital Status



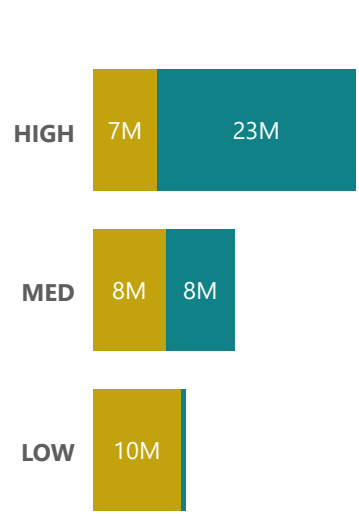
Dependent Count



Education Level



Income Group



Week_Start_Date

All

M 31M F 26M

Q4 Q3 Q2 Q1

Gold Silver Blue Plat...

Swipe Online Chip