

Credit Card Transaction Report

Total Revenue

56.5M

Total Interest

8.0M

Total transaction
Amount

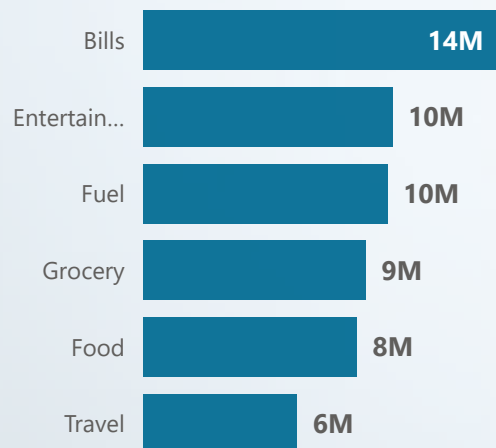
46M

Total transaction
count

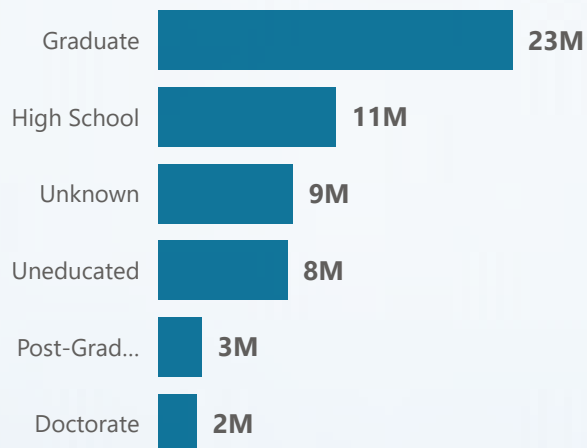
667K

Card_category	Revenue	Total transaction amount	Interest earned
Blue	47188612	37840749	6,614,172.62
Silver	5659109	4647596	821,922.98
Gold	2533682	2091362	384,755.16
Platinum	1135608	953314	161,629.05
Total	56517011	45533021	7,982,479.81

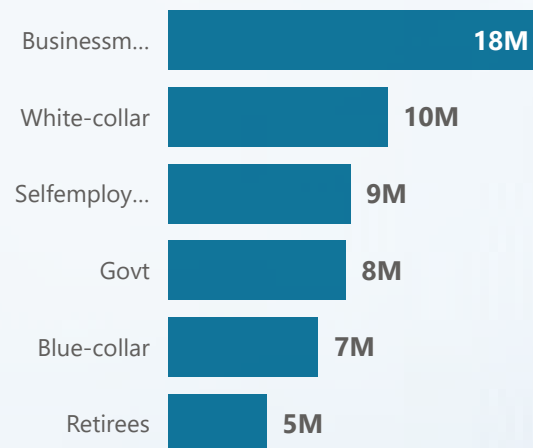
Revenue by Expenditure type



Revenue by Education



Revenue by Customer Job



Week_start_date

All

F

M

Gold

Silver

Blue

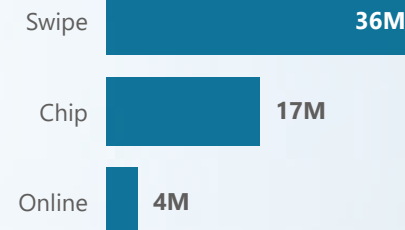
Platinum

Low

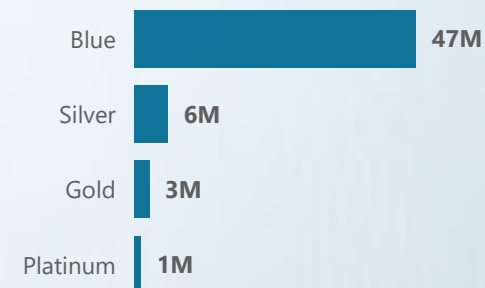
Med

High

Revenue by Use Chip



Revenue by Card Category



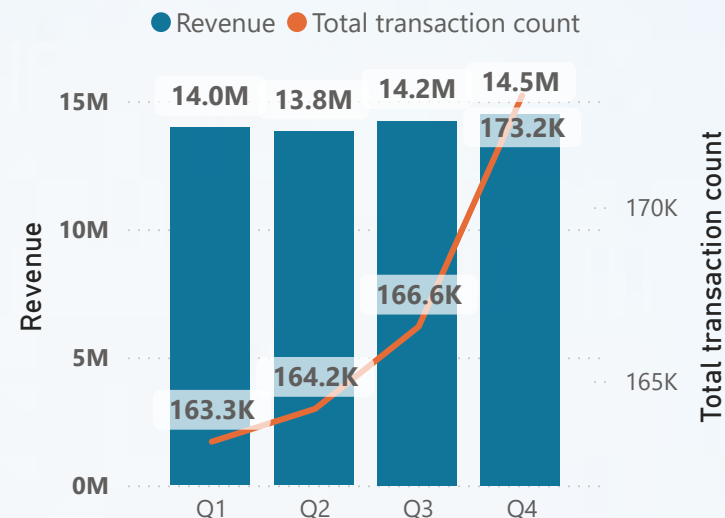
Q4

Q3

Q2

Q1

QTR Revenue and Total transaction count



Credit Card Customer Report

Total Revenue

56.5M

Total Interest

8.0M

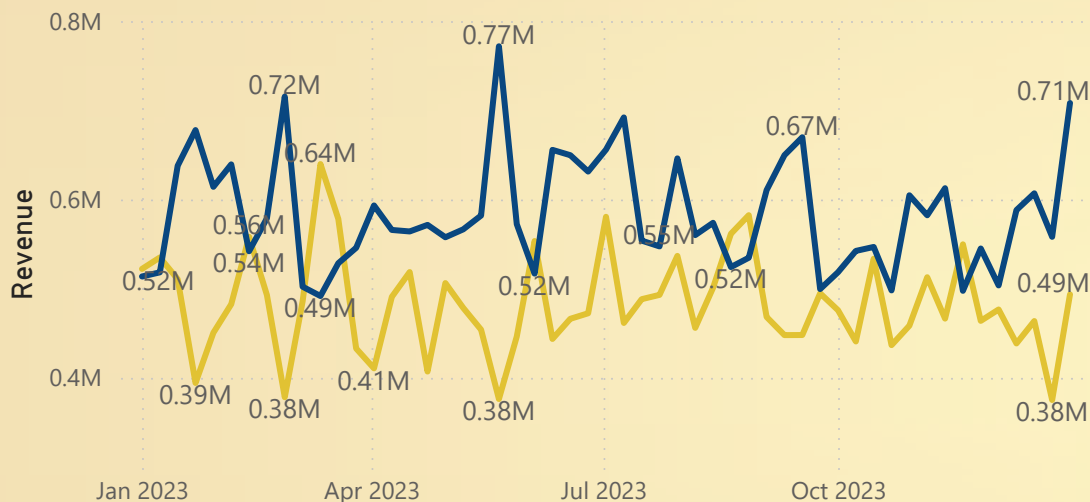
Total Income

588M

CSS

3.19

Revenue by Week



Q4

Q3

Q2

Q1

Week_start_date

All

Gold

Silver

Blue


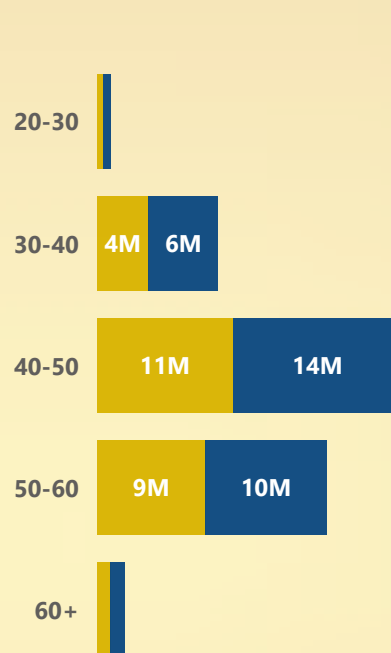
Platinum

Swipe

Online

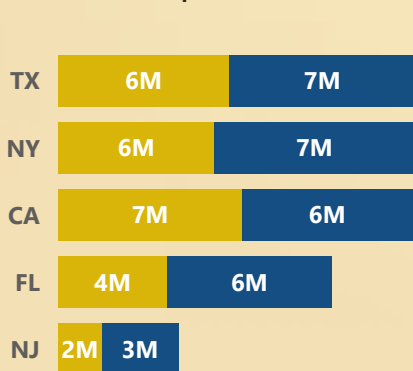
Chip

Age Group

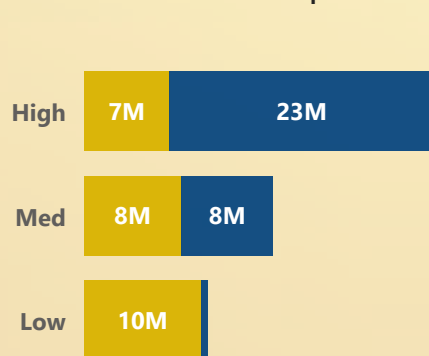


customer_job	Revenue	Total transaction amount	Sum of income
White-collar	10283124	8359688	105618475
Selfemployeed	8542826	6640301	77659931
Retirees	4617448	3689646	49619308
Govt	8335534	6701573	90834727
Businessman	17697472	14538883	190350431
Blue-collar	7040606	5602930	73516911
Total	56517011	45533021	587599783

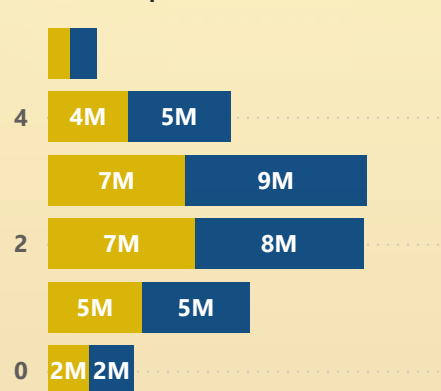
Top 5 States




Income Group



Dependent Count



Marital Status



Education Level

