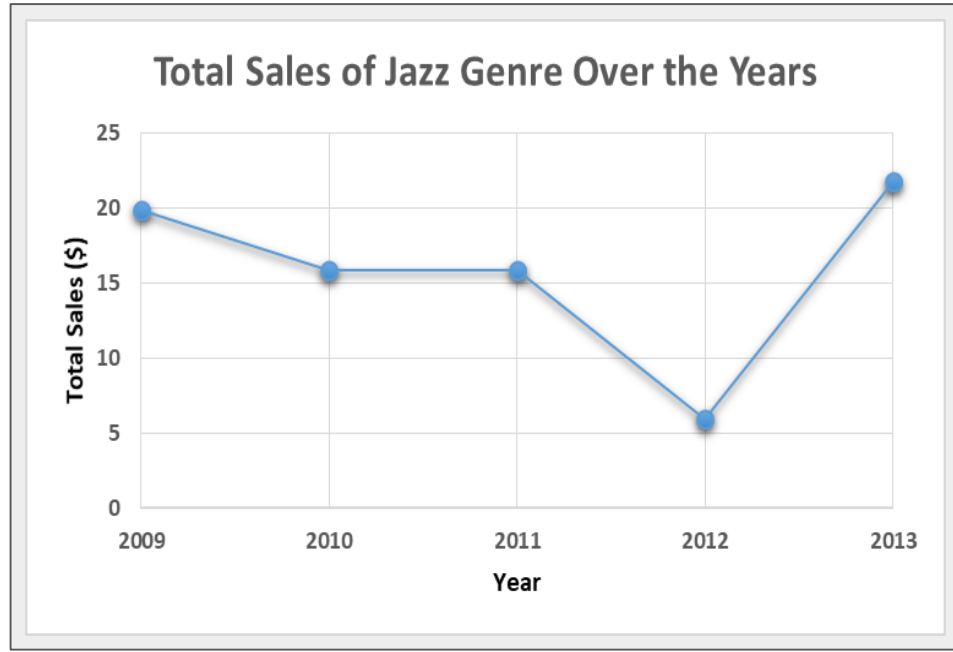
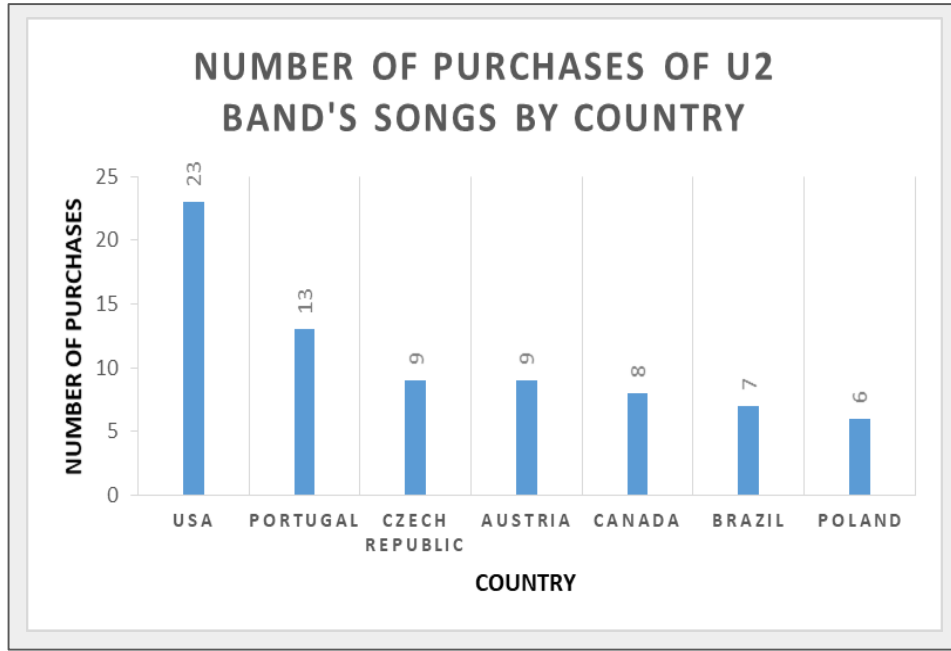


Are There Any Significant Changes in the Sales of Jazz Genre Over the Years?



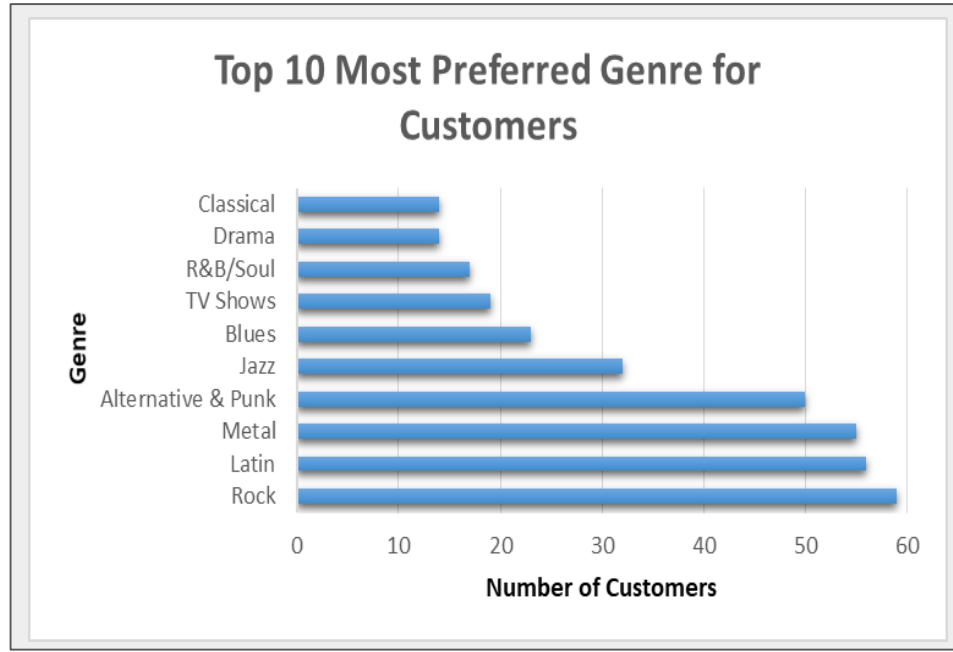
The total sales of jazz music in 2009 was \$19.8. After that, there was a sharp decline in year 2012 with total sales of \$5.94, but it increased rapidly in 2013 with \$21.78 which has the highest sales of all the years.

Which Countries Have Most Purchased U2 Band's Songs?



Apparently, USA customers have made the highest number of purchases of U2 Band's songs (23 purchases). Then Portugal customers with 13 purchases of the songs. Customers of Czech Republic and Austria come next- both have purchased the band's songs 9 times.

What is the Top 10 Most Preferred Genre for Customers?



From the bar chart, it is clearly that Rock is the most preferred music genre for 59 customers. Whereas Classical and Drama are the least preferred, each for 14 customers.

Apart from Rock, 50-56 customers prefer Latin, Metal and Alternative & Punk.

Who Are the Highest Spending Customers in 2010?



As shown in the chart, Ladislav Kovács has spent the highest amount of purchases in 2010 with \$32.75. So we can say that the top 4 customers spent more than \$25 in 2010.