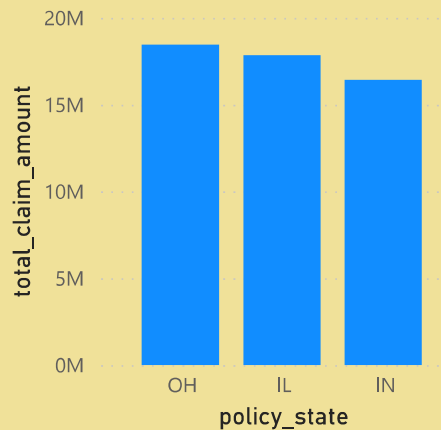
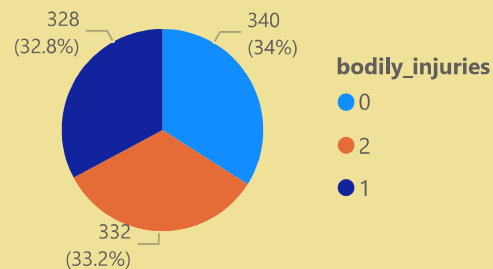


INSURANCE ANALYSIS POWER BI

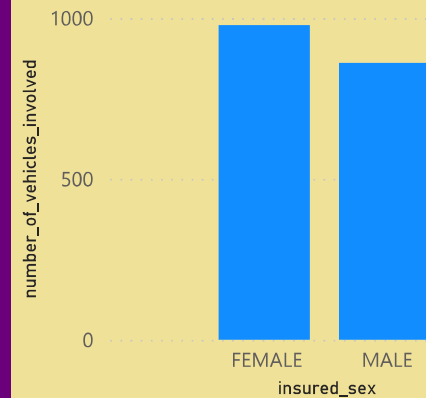
total_claim_amount by policy_state



Count of policy_state by bodily_injuries



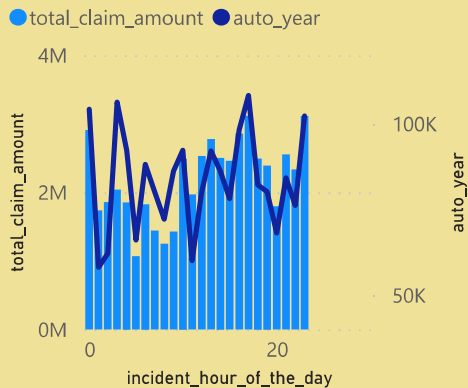
number_of_vehicles_involved by insured_sex



52.76K

Average of total_claim_amount

total_claim_amount and auto_year by incident_hour_of_the_day



auto_year	incident_state	insured_sex	incident_date	total_claim_amount	policy_state
12049	NY	FEMALE	2/2/2015 0:00	339800	IL
10035	WV	MALE	1/3/2015 0:00	303790	IL
8041	NY	FEMALE	1/17/2015 0:00	220080	IL
8028	SC	FEMALE	1/15/2015 0:00	143330	OH
8013	SC	MALE	1/20/2015 0:00	287880	IL
8012	NY	MALE	2/17/2015 0:00	167590	IN
8010	SC	FEMALE	1/24/2015 0:00	173990	OH
8008	NY	FEMALE	2/6/2015 0:00	277050	IN
8005	NY	MALE	1/7/2015 0:00	270590	IL
6035	SC	FEMALE	1/7/2015 0:00	170120	IL
6033	SC	MALE	2/14/2015 0:00	219730	IN

2005103

52761940

7.40K

Average of property_claim