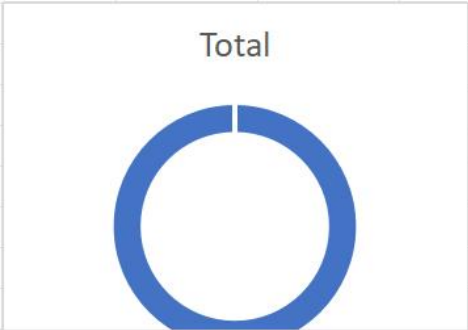
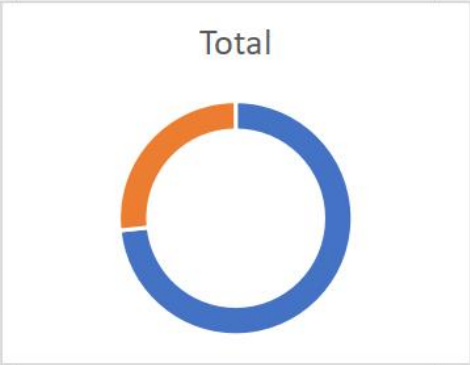


Row Labels	Sum of Number_of_Casualties
Rural	162.0K
Grand Total	162019



Row Labels	Sum of Number_of_Casualties
Daylight	118802
Dark	43217
Grand Total	162019



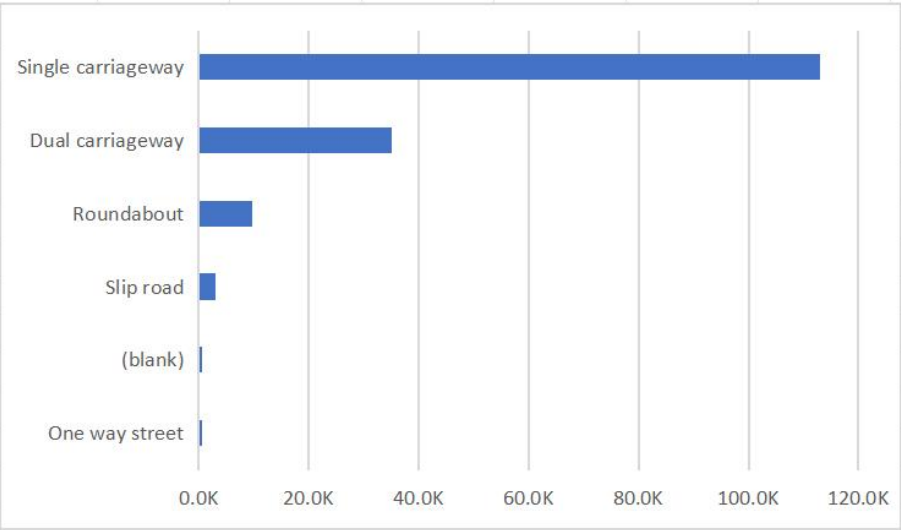
Row Labels	Sum of Number_of_Casualties
Dry	98182
(blank)	175
Wet	50694
Snow/Ice	12968
<b>Grand Total</b>	<b>162019</b>

Road Surface	No.of Casualties
Dry	98182
(blank)	175
Wet	50694
Snow/Ice	12968

This chart isn't available in your version of Excel.

Editing this shape or saving this workbook into a different file format will permanently break the chart.

Row Labels	Sum of Number_of_Casualties
One way street	0.6K
(blank)	0.7K
Slip road	3.0K
Roundabout	9.6K
Dual carriageway	35.0K
Single carriageway	113.1K
Grand Total	162019



Year 2021 T=

Row Labels	Sum of Number_of_Casualties
January	7166
February	5967
March	6487
April	6739
May	7253
June	7254
July	8043
August	8114
September	7055
October	7828
November	8079
December	7548
Grand Total	87533

Year 2022 T=

Row Labels	Sum of Number_of_Casualties
January	5122
February	5662
March	5970
April	6021
May	6337
June	6388
July	6634
August	6921
September	6468
October	6844
November	6796
December	5323
Grand Total	74486

Month	2021 Casualties	2022 Casualties
Jan	7166	5122
Feb	5967	5662
Mar	6487	5970
Apr	6739	6021
May	7253	6337
Jun	7254	6388
Jul	8043	6634
Aug	8114	6921
Sep	7055	6468
Oct	7828	6844
Nov	8079	6796
Dec	7548	5323



Primary Key  
Sum of Number\_of\_Casualties  
162019

Primary Key	
Row Labels	T. Sum of Number_of_Casualties
Fatal	4816
Serious	28879
Slight	128324
Grand Total	162019

Secondary Key	
Row Labels	T. Sum of Number_of_Casualties
Agricultural vehicle	434
Cars	130128
Bus	4663
Van	13056
Bike	12454
Others	1284
Grand Total	162019

Monthly Trend  
Year 2021 T.

Row Labels	Sum of Number_of_Casualties
January	7166
February	5967
March	6487
April	6739
May	7253
June	7254
July	8043
August	8114
September	7055
October	7828
November	8079
December	7548
Grand Total	87533

Road Type	
Row Labels	T. Sum of Number_of_Casualties
One way street	0.6K
(blank)	0.7K
Slip road	3.0K
Roundabout	9.6K
Dual carriageway	35.0K
Single carriageway	113.1K
Grand Total	162019

Year 2022 T.

Row Labels	Sum of Number_of_Casualties
January	5122
February	5662
March	5970
April	6021
May	6337
June	6388
July	6634
August	6921
September	6468
October	6844
November	6796
December	5323
Grand Total	74486

Road Surface	
Row Labels	T. Sum of Number_of_Casualties
Dry	98182
(blank)	175
Wet	50694
Snow/Ice	12968
Grand Total	162019

Urban/Rural	
Row Labels	T. Sum of Number_of_Casualties
Rural	162.0K
Grand Total	162019

Light Condition	
Row Labels	T. Sum of Number_of_Casualties
Daylight	118802
Dark	43217
Grand Total	162019

