

YEAR

2017

2018

2019

2020

ITEM TYPE

BEER

DUNNAGE

KEGS

LIQUOR

NON-ALCOHOL

REF

STR_SUPPLIES

WINE

Top Selling item

LIQUOR

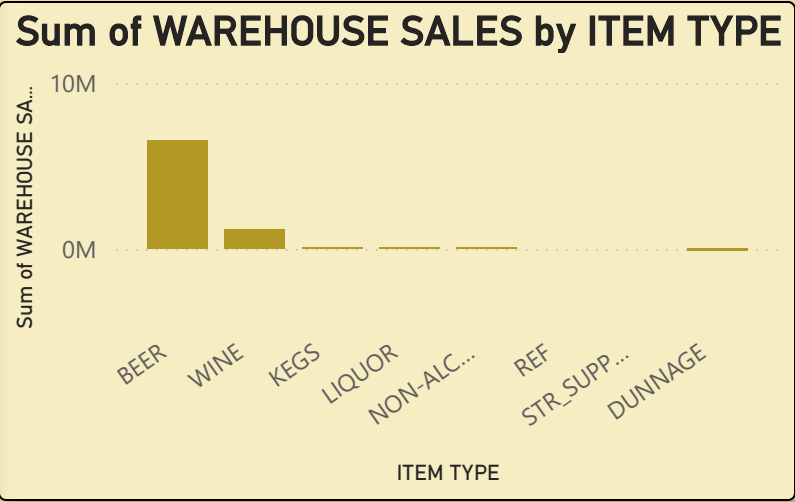
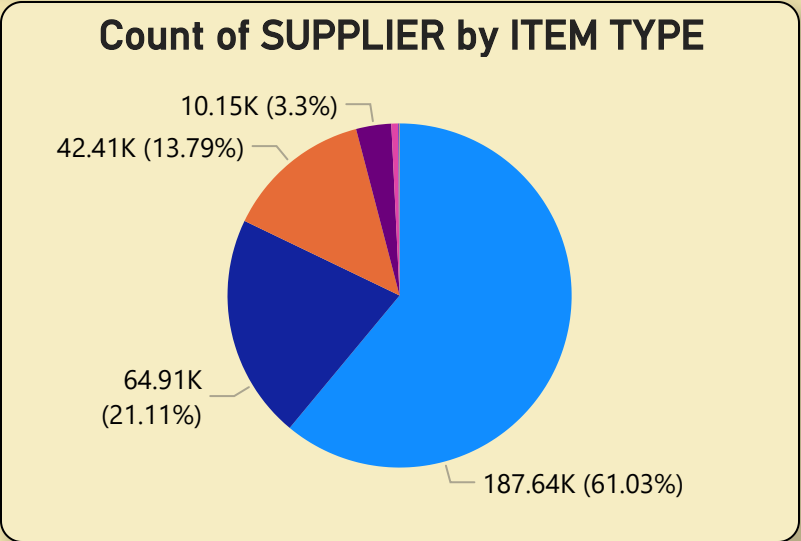
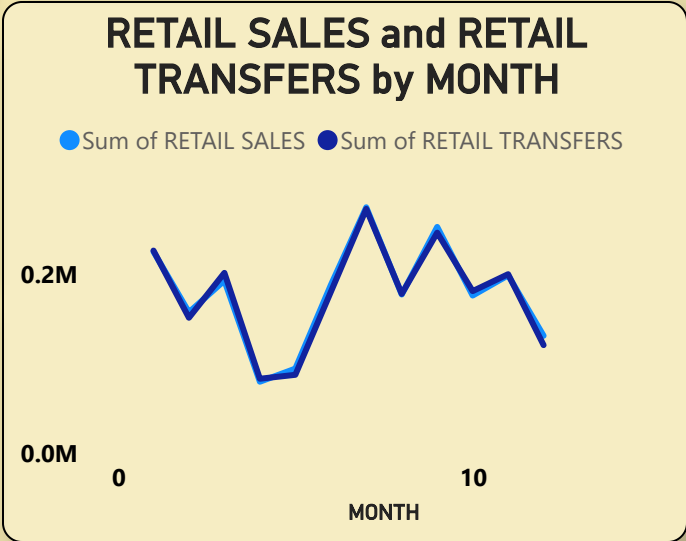
Warehouse sale

7.80M

Retail sale

2.15M

Warehouse & Retail Sales Data



Sales by item ,type,retail sale

ITEM TYPE	1	2	3	4	5	6	7
BEER	51,965.12	37,654.84	51,115.74	20,535.97	27,905.13	55,730.30	
DUNNAGE	0.00	0.00	0.00	0.00	0.00	0.00	
KEGS	0.00	0.00	0.00	0.00	0.00	0.00	
LIQUOR	87,152.32	58,667.41	72,798.43	29,719.95	34,570.71	68,530.33	
NON-ALCOHOL	2,551.88	1,785.27	2,631.57	993.85	1,302.34	2,465.89	
REF	70.43	67.87	42.03	22.62	22.40	55.23	
STR_SUPPLIES	234.30	119.01	111.48	72.85	84.85	187.00	
WINE	83,629.00	59,604.22	66,526.02	28,975.48	31,036.31	61,210.15	
Total	2,25,603.05	1,57,898.62	1,93,225.27	80,320.72	94,921.74	1,88,178.90	2