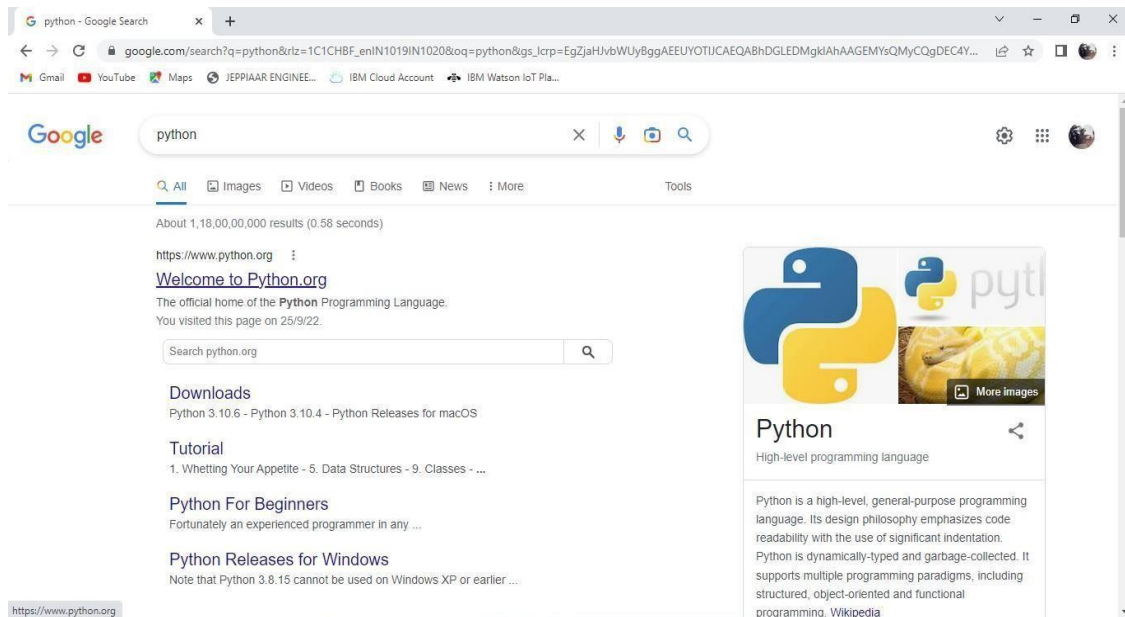


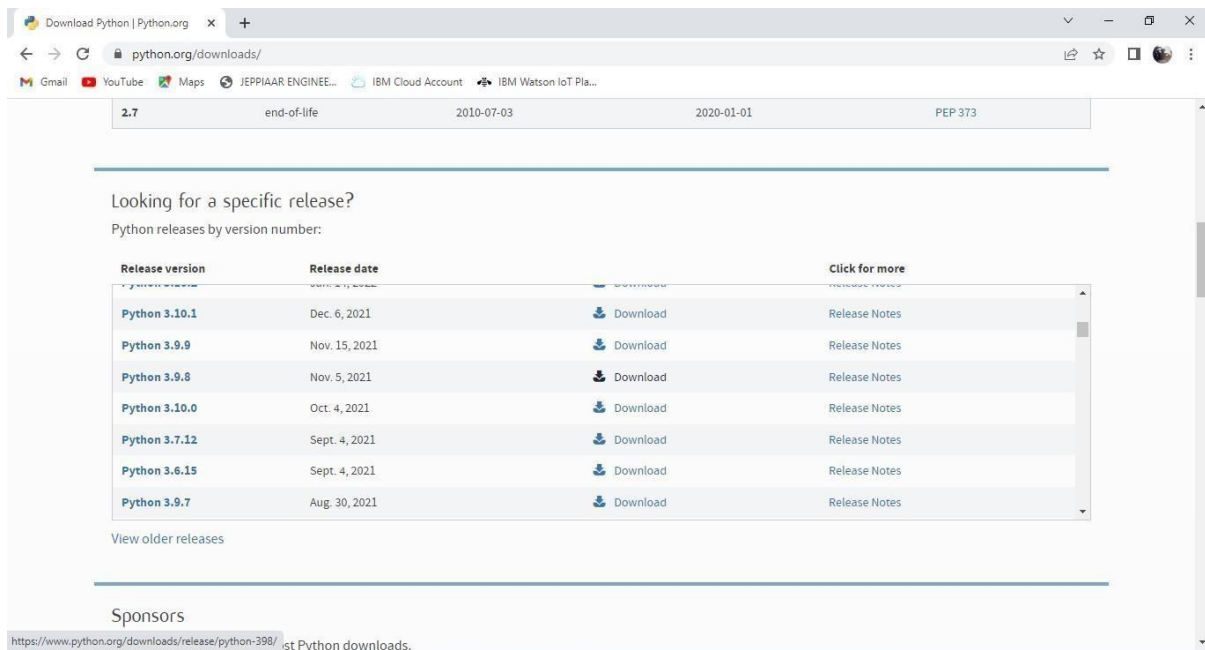
INSTALLATION OF PYTHON 3.9.8

Date	31 OCTOBER 2022
Team ID	PNT2022TMID53629
Project Name	GAS LEAKAGE MONITORING AND ALERTING SYSTEM FOR INDUSTRIES

Step 1: Type python in google and click on the first link



Step 2: Click the python 3.9.8

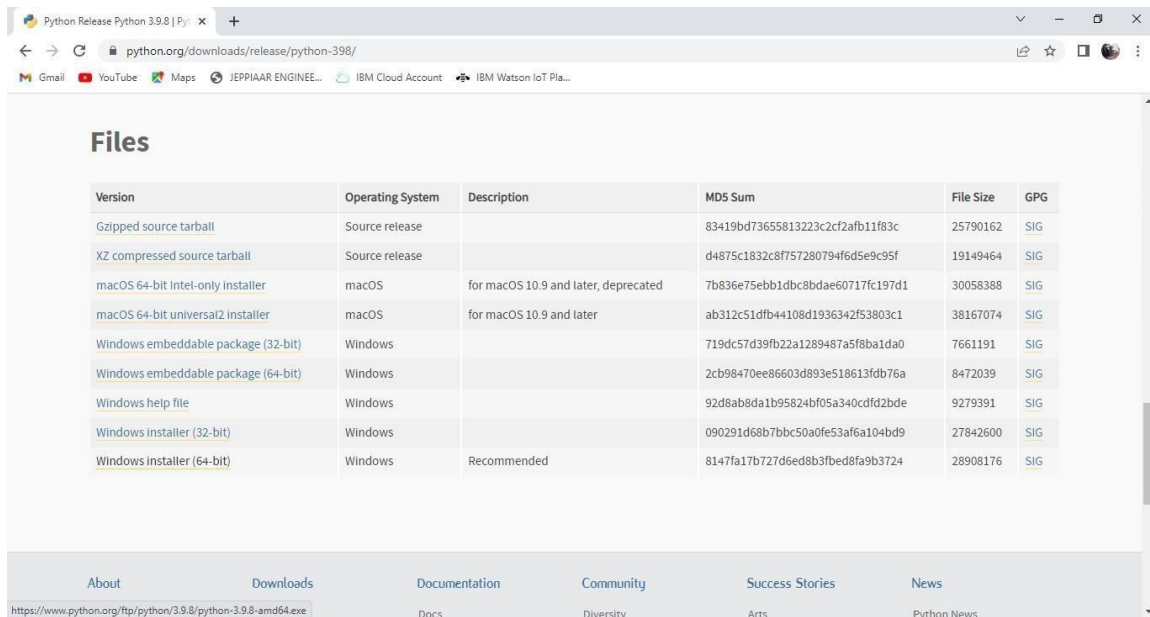


The screenshot shows the Python.org download page. At the top, there's a navigation bar with links for Python 2.7, end-of-life, 2010-07-03, 2020-01-01, and PEP 373. Below this, a section titled "Looking for a specific release?" lists Python releases by version number. The table below shows the release details for Python 3.9.8.

Release version	Release date	Download	Click for more
Python 3.10.1	Dec. 6, 2021	Download	Release Notes
Python 3.9.9	Nov. 15, 2021	Download	Release Notes
Python 3.9.8	Nov. 5, 2021	Download	Release Notes
Python 3.10.0	Oct. 4, 2021	Download	Release Notes
Python 3.7.12	Sept. 4, 2021	Download	Release Notes
Python 3.6.15	Sept. 4, 2021	Download	Release Notes
Python 3.9.7	Aug. 30, 2021	Download	Release Notes

Below the table, there is a link to "View older releases". At the bottom, there is a "Sponsors" section.

Step 3: Scroll down to reach Files and click on “Window installer (64 bit)”

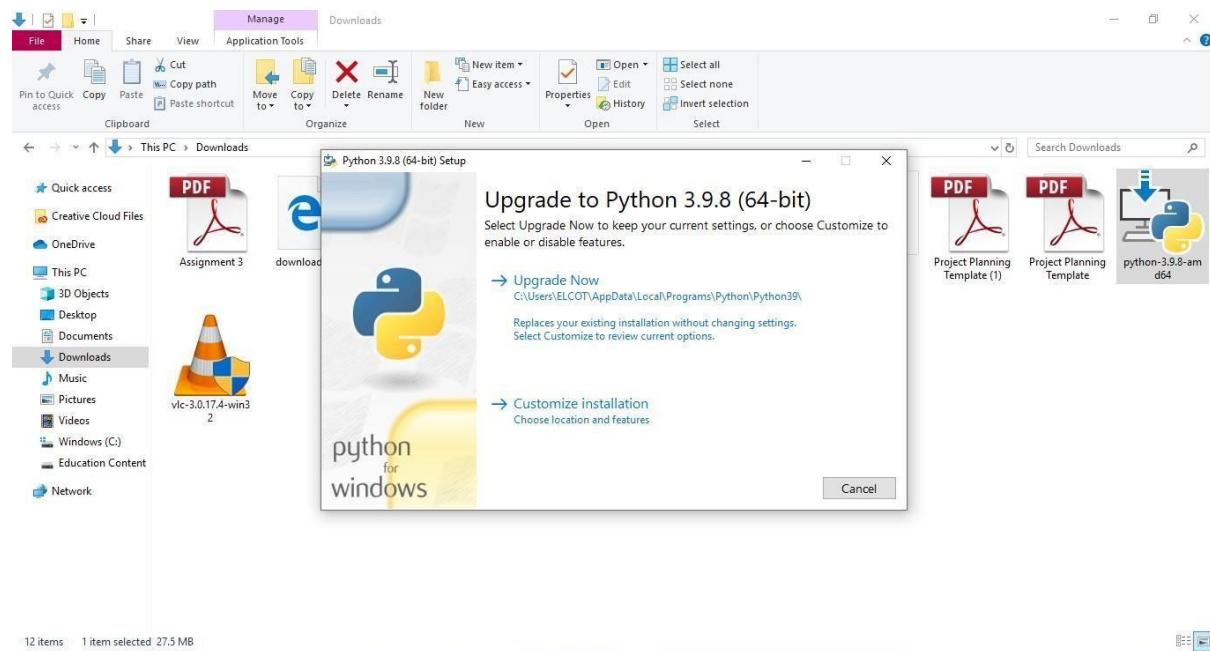


The screenshot shows the Python.org download page, specifically the "Files" section. The table below lists the available files for Python 3.9.8.

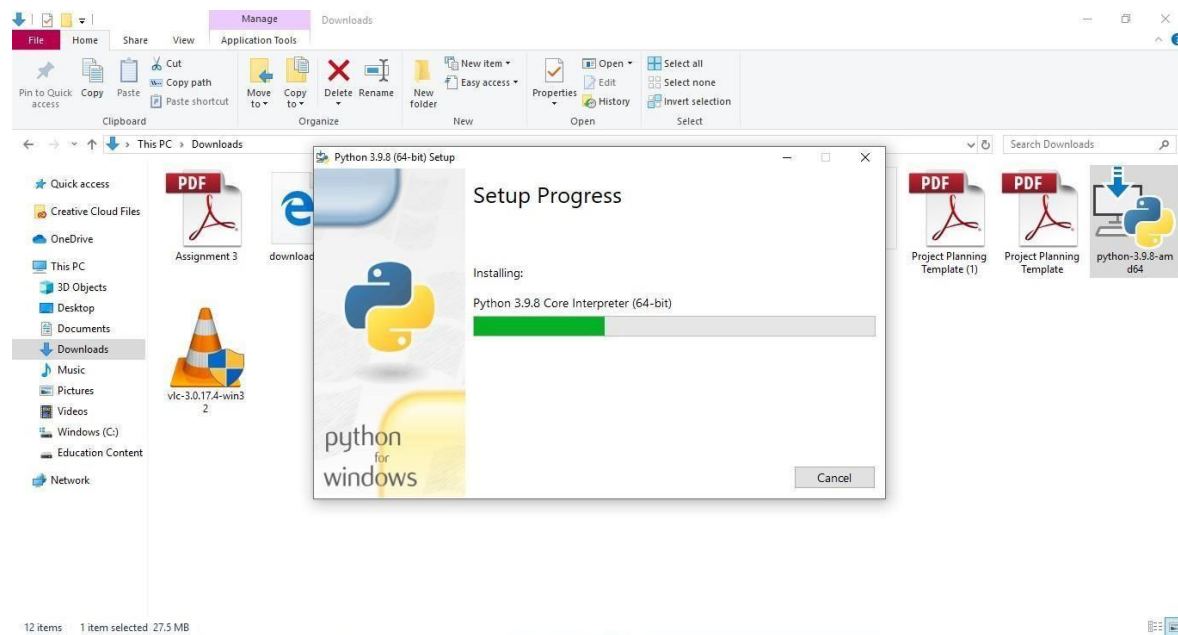
Version	Operating System	Description	MD5 Sum	File Size	PGP
Gzipped source tarball	Source release		83419bd73655813223c2cf2afb11f83c	25790162	SIG
XZ compressed source tarball	Source release		d4875c1832c8f757280794fed5e9c95f	19149464	SIG
macOS 64-bit intel-only installer	macOS	for macOS 10.9 and later, deprecated	7b836e75ebb1dbc8bdae60717fc197d1	30058388	SIG
macOS 64-bit universal2 installer	macOS	for macOS 10.9 and later	ab312c51dfb44108d1936342f53803c1	38167074	SIG
Windows embeddable package (32-bit)	Windows		719dc57d39fb22a1289487a5f8ba1da0	7661191	SIG
Windows embeddable package (64-bit)	Windows		2cb98470ee86603d893e518613fdb76a	8472039	SIG
Windows help file	Windows		92d8ab8da1b95824bf05a340cdfd2bde	9279391	SIG
Windows installer (32-bit)	Windows		090291d68b7bbc50a0fe53af6a104bd9	27842600	SIG
Windows installer (64-bit)	Windows	Recommended	8147fa17b727d6ed8b3fbed8fa9b3724	28908176	SIG

At the bottom of the page, there is a navigation bar with links for About, Downloads, Documentation, Community, Success Stories, and News. The "Downloads" link is highlighted.

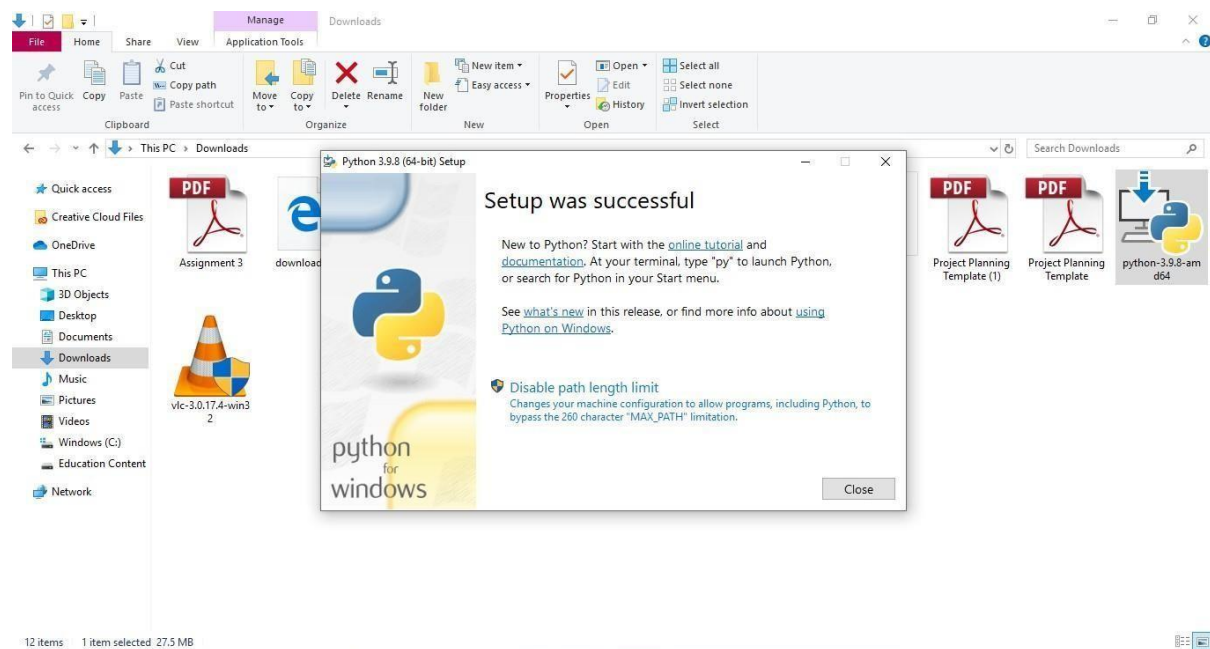
Step 4: Click on the Install button.



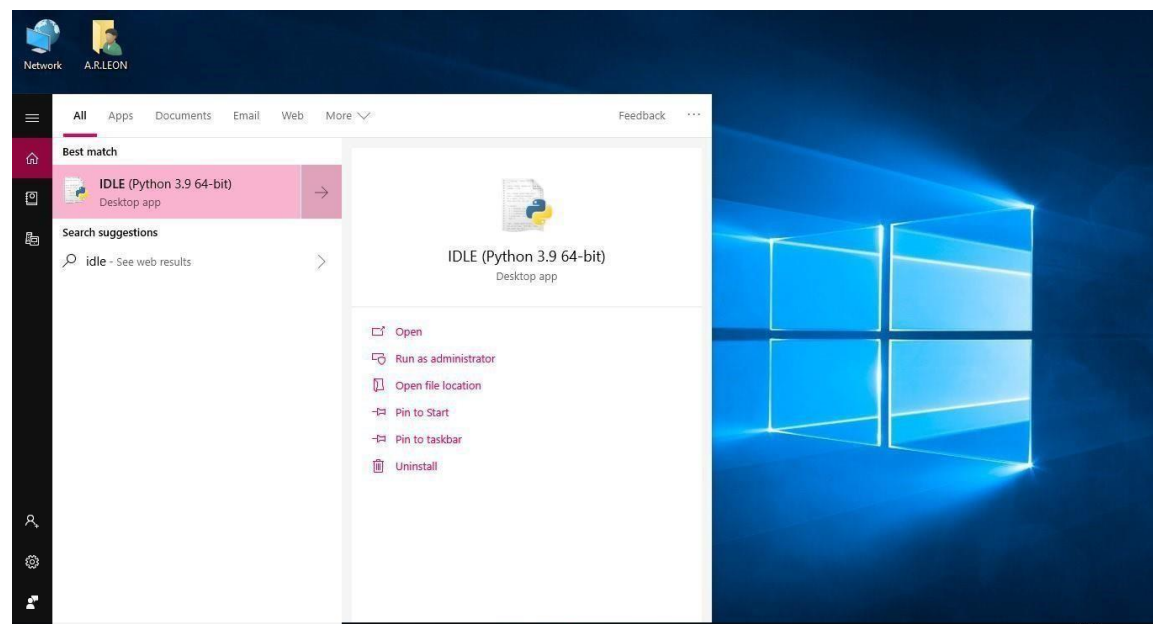
Step 5: Installation on progress



Step 6: Close the button



Step 7: Search IDLE



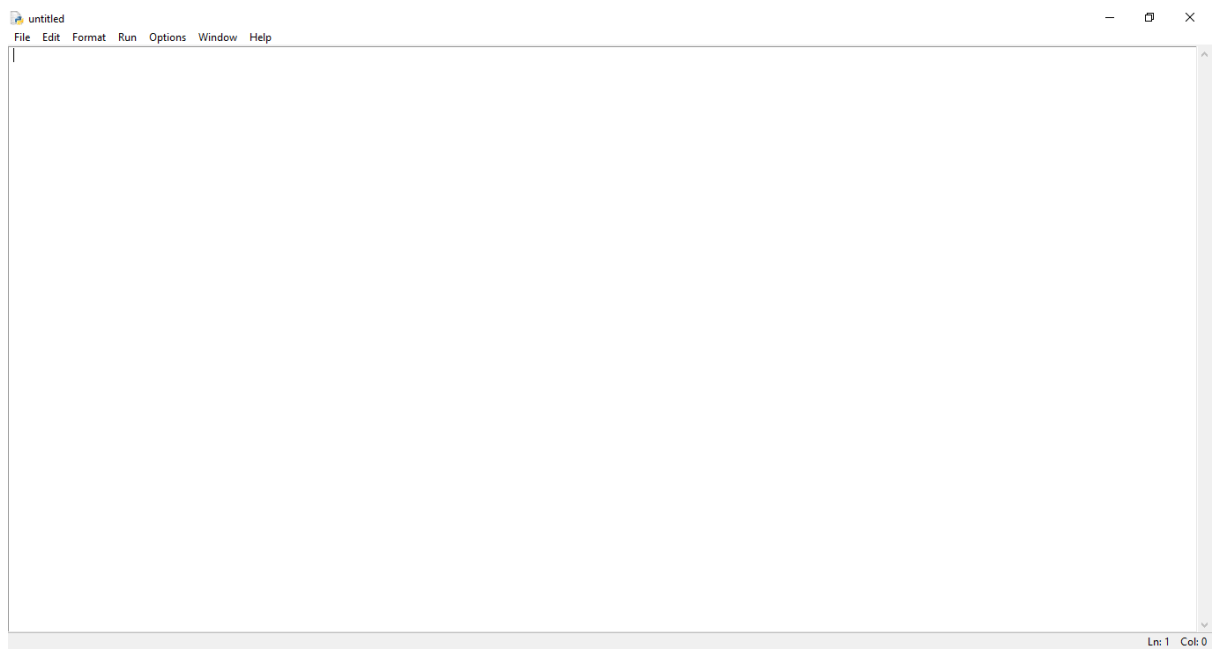
Step 8: Open it



Step 9: Go to file and click on New File



Step 10: Open it



Python 3.9.8 is installed successfully.