

AtliQ Hardwares

FILTERS

region	All
division	All
market	All






























Customers Net sales performance

All values are in USD

Customer	2019	2020	2021	2021 vs 2020
Acclaimed Stores	1.4M	2.9M	10.9M	278.1%
All-Out		0.2M	0.8M	395.7%
Amazon	12.2M	37.5M	82.1M	118.9%
Argos (Sainsbury's)	0.4M	0.7M	2.3M	206.0%
Atlas Stores	0.2M	0.7M	3.2M	370.3%
Atliq e Store	7.2M	23.7M	53.0M	123.8%
AtliQ Exclusive	9.6M	17.7M	61.1M	245.8%
BestBuy	0.9M	1.8M	6.3M	256.1%
Boulanger	0.2M	0.8M	4.1M	392.9%
Chip 7	0.6M	1.3M	5.5M	316.1%
Chiptec		0.4M	3.0M	622.0%
Control	0.9M	2.2M	7.7M	249.2%
Coolblue	0.5M	1.2M	4.2M	260.0%
Costco	1.1M	2.8M	9.3M	237.4%
Croma	1.7M	2.5M	7.5M	205.1%
Currys (Dixons Carphone)	0.3M	0.8M	1.9M	146.9%
Digimarket	0.8M	1.7M	4.1M	141.1%
Ebay	2.6M	6.3M	15.2M	142.2%
Electricalsara Stores	0.1M	0.6M	1.9M	186.0%
Electricalsbea Stores		0.1M	0.7M	404.6%
Electricalslance Stores	0.1M	0.7M	2.3M	213.3%
Electricalslytical	1.8M	2.6M	11.9M	357.5%
Electricalsocity	2.3M	3.5M	12.4M	258.8%
Electricalsquipo Stores	0.2M	0.7M	3.6M	435.3%
Elite	0.4M	0.8M	4.1M	395.5%
Elkj�p	0.5M	1.3M	5.2M	291.9%
Epic Stores	0.4M	0.9M	4.2M	346.1%
Euronics	0.4M	0.9M	3.9M	344.7%
Expert	0.8M	1.8M	6.4M	264.0%
Expression	1.7M	3.0M	9.8M	228.2%
Ezone	1.5M	2.0M	7.9M	291.6%
Flawless Stores	0.1M	0.5M	1.8M	296.3%
Flipkart	2.9M	8.3M	19.3M	131.0%
Fnac-Darty	0.5M	0.8M	2.9M	249.8%
Forward Stores	0.6M	1.5M	4.1M	172.0%
Girias	1.5M	2.1M	8.7M	319.3%
Info Stores	0.1M	0.5M	1.8M	284.1%
Insight	0.4M	1.0M	2.8M	171.8%
Integration Stores		0.2M	1.4M	787.2%
Leader	4.7M	6.0M	18.8M	214.8%

AtliQ Hardwares

Logic Stores	0.2M	0.9M	4.8M		415.2%
Lotus	1.5M	2.1M	8.1M		282.6%
Neptune	1.0M	3.4M	16.1M		371.5%
Nomad Stores	0.5M	1.6M	4.0M		146.9%
Notebillig	0.2M	0.4M	1.1M		187.4%
Nova		0.0M	0.4M		2564.9%
Novus	1.9M	3.7M	9.9M		164.2%
Otto	0.3M	0.4M	1.2M		198.6%
Premium Stores	0.5M	1.1M	3.9M		253.1%
Propel	1.6M	2.5M	10.8M		340.6%
Radio Popular	0.5M	1.5M	5.3M		262.6%
Radio Shack	0.8M	1.7M	5.4M		211.5%
Reliance Digital	1.6M	2.6M	9.7M		277.9%
Relief	0.4M	1.0M	4.1M		303.6%
Sage	4.8M	6.4M	20.7M		221.5%
Saturn	0.2M	0.4M	1.2M		210.5%
Sorefoz	0.6M	1.1M	4.7M		333.6%
Sound	0.6M	1.7M	4.4M		160.3%
Staples	1.2M	2.9M	8.8M		207.0%
Surface Stores	0.1M	0.5M	2.1M		298.8%
Synthetic	1.9M	4.4M	12.2M		176.0%
Taobao	0.2M	1.3M	3.3M		148.7%
UniEuro	0.6M	1.6M	7.3M		357.0%
Vijay Sales	1.7M	2.1M	8.5M		297.8%
Viveks	1.6M	2.2M	7.8M		248.1%
walmart	1.3M	2.6M	9.7M		270.4%
Zone	0.3M	1.6M	5.3M		236.2%
Grand Total	87.5M	196.7M	598.9M		204.5%