

4

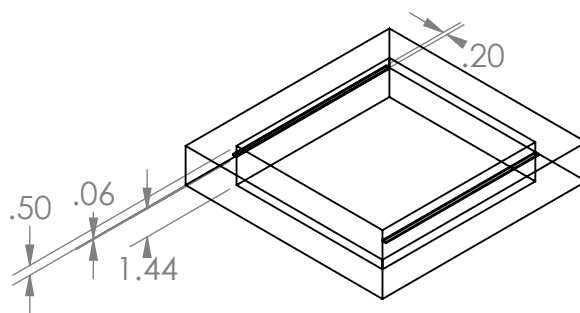
3

2

1

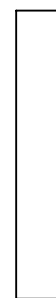
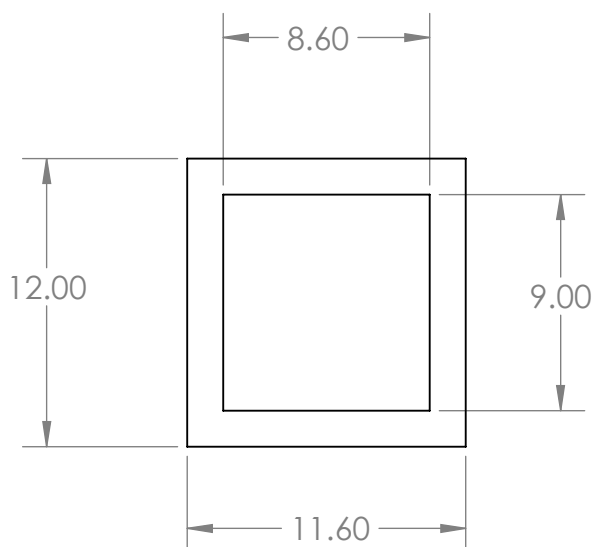
F

F



E

E

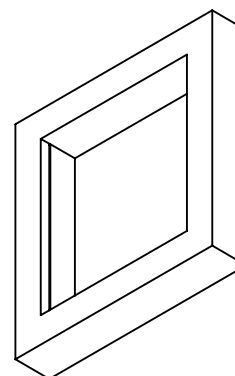
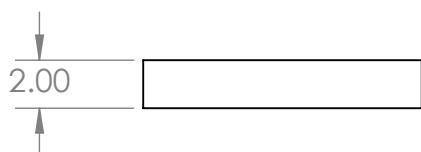


D

D

C

C



B

B

UNLESS OTHERWISE SPECIFIED: DIMENSIONS ARE IN MILLIMETERS SURFACE FINISH: TOLERANCES: LINEAR: ANGULAR:						FINISH:		DEBURR AND BREAK SHARP EDGES		DO NOT SCALE DRAWING		REVISION		
	NAME		SIGNATURE		DATE					TITLE:				
DRAWN														
CHK'D														
APPV'D														
MFG														
Q.A.								MATERIAL:		DWG NO. cube_base_slits		A4		
							WEIGHT:		SCALE:1:8		SHEET 1 OF 1			

A

A

4

3

2

1