

Summary

Archive_Date

31-01-2018

31-03-2021

Case_Type

All

Specialty_Name

All

531K

Lastest Month wait list

532K

PY Lastest Month

Average

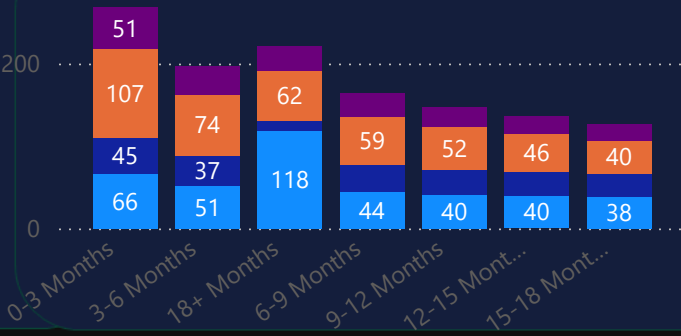
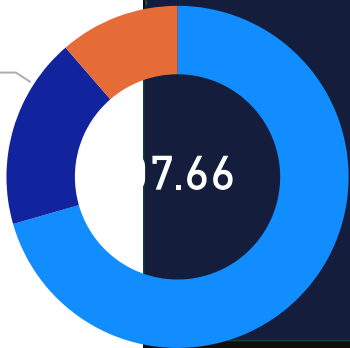
median

avg/median by Time_Bands and Age_Profile

Age_Profile 0-15 0-15 16-64 65+

Case_Type

- Outpatient
- Day Case
- Inpatient



Paediatric ENT

120.39
avg/median

Paediatric Dermatology

115.78
avg/median

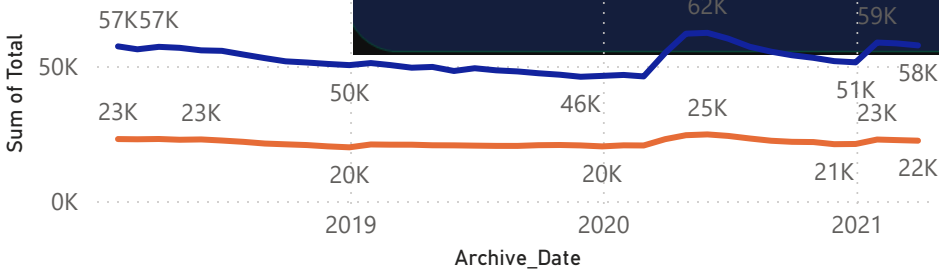
Accident & Emergency

111.19
avg/median

Paed Orthopaedic

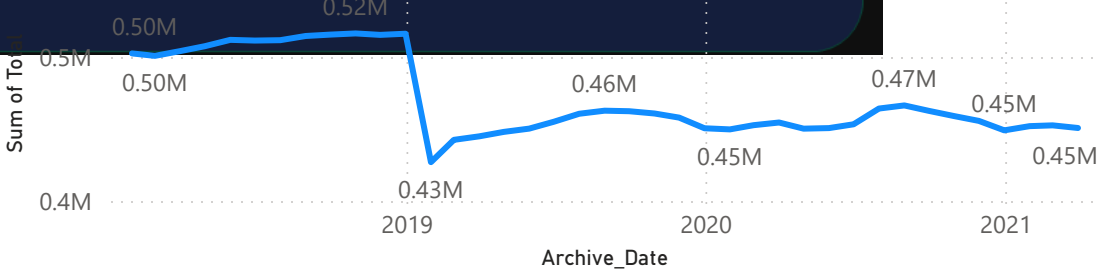
_Date and Case_Type

Case_Type Day Case Inpatient



Sum of Total by Archive_Date and Case_Type

Case_Type Outpatient



Detailed view



Archive_Date

31-01-2018

31-03-2021

Case_Type

All

Specialty_Name

All

Age_Profile

All

Time_Bands

All

Archive_Date	Day Case	Inpatient	Outpatient	Total
	55795	22801	511904	590500
Op_WL 2018.csv			511904	511904
			162328	162328
16-64			100387	100387
				37765
0-15			24167	24167
				9
3-6 Months			86027	86027
				52970
65+			18453	18453
				14602
No input			2	2
			79647	79647
16-64			47198	47198
				17474
0-15			14970	14970
				5
6-9 Months			65977	65977
				41107
65+			14604	14604
				10266
9-12 Months			50185	50185
				30935
	2059882	845348	18373381	21278611