

EIETRIC VEHICLE DATA ANALYSIS

(CAFV) Eligibility  
All

EV  
All

Model  
All

State  
Multiple values

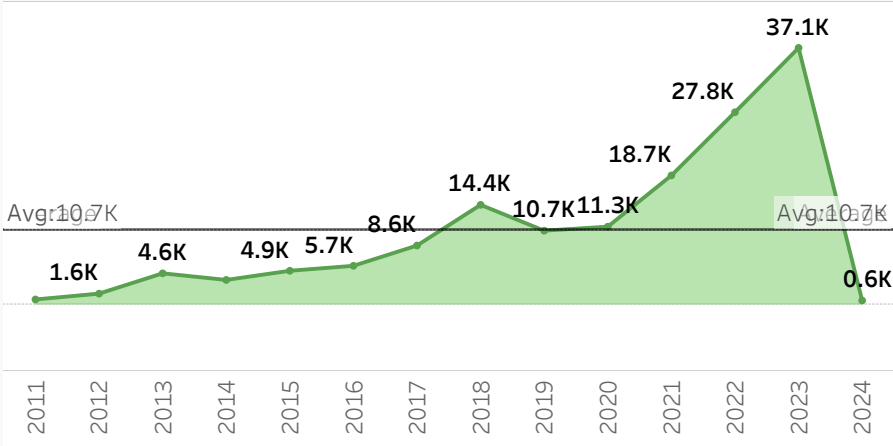
Total Vehicles  
1,50,413

Avg Electric Range  
67.83Miles

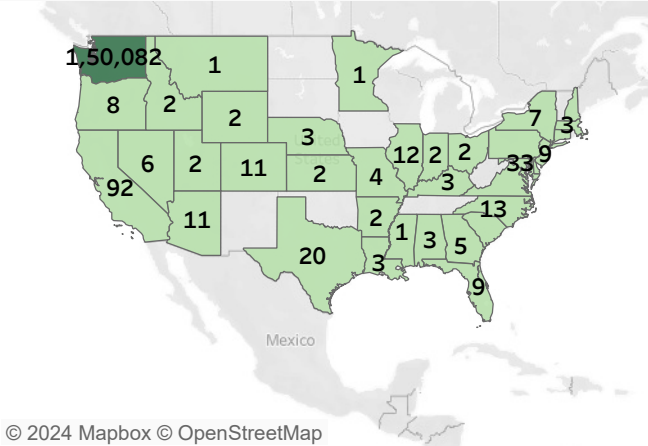
Total BVE Vehicles  
1,16,745  
%of Total :77.6%

Total PHEV Vehicles  
33,668  
% of Total:22.4%

Total Vechicles by Model year

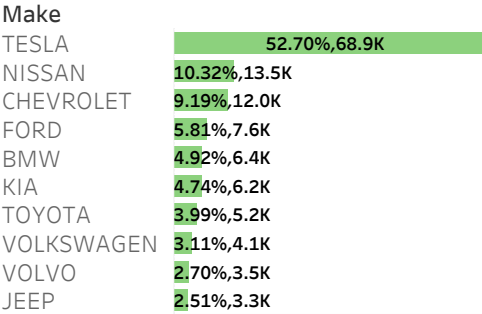


Total Vehicles by State

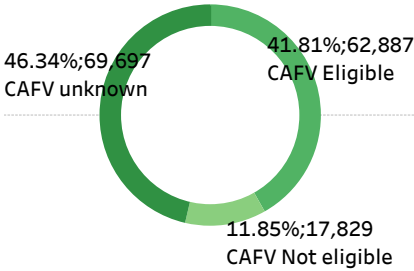


Download P..

Top 10 Vechicles by Make TOP N 10



Vehicles by CAFV



Total Vehicles by Model

Model	Make	EV	Total Vehicles	% of Total
MODEL Y	TESLA	BEV	28,501	18.95
MODEL 3	TESLA	BEV	27,708	18.42
LEAF	NISSAN	BEV	13,187	8.77
MODEL S	TESLA	BEV	7,609	5.06
BOLT EV	CHEVROLET	BEV	5,732	3.81
MODEL X	TESLA	BEV	5,114	3.40
VOLT	CHEVROLET	PHEV	4,890	3.25
ID.4	VOLKSWAGEN	BEV	2,999	1.99