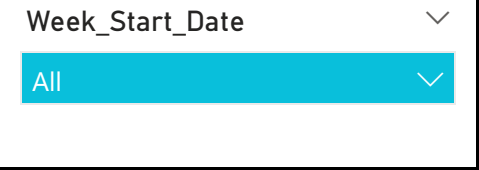



# CREDIT CARD FINANCIAL DASHBOARD USING POWER BI

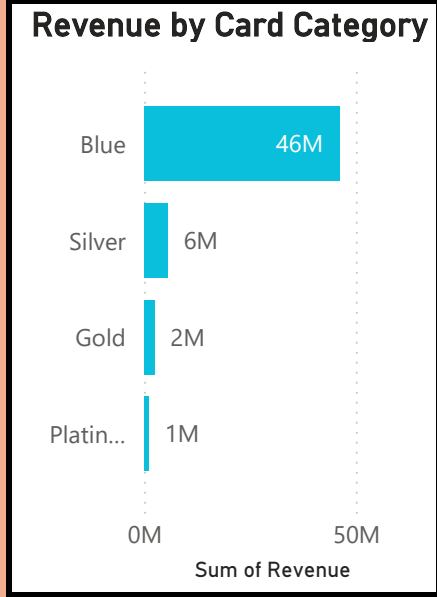
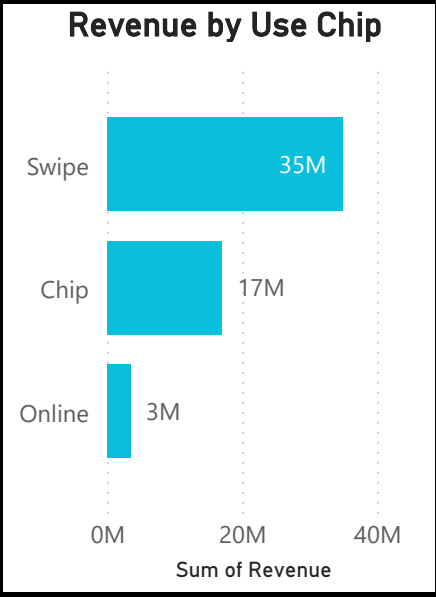
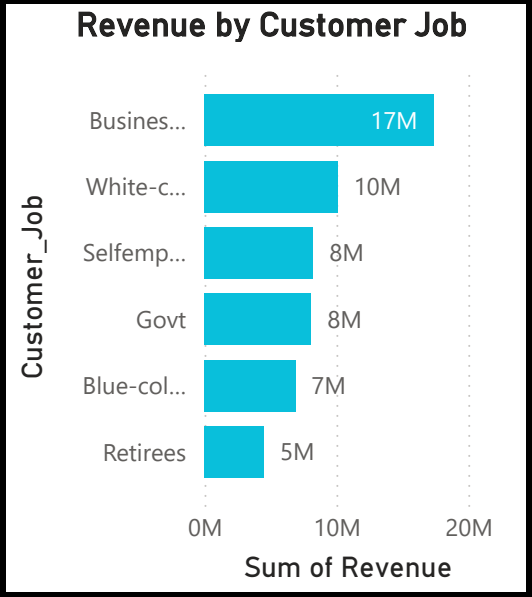
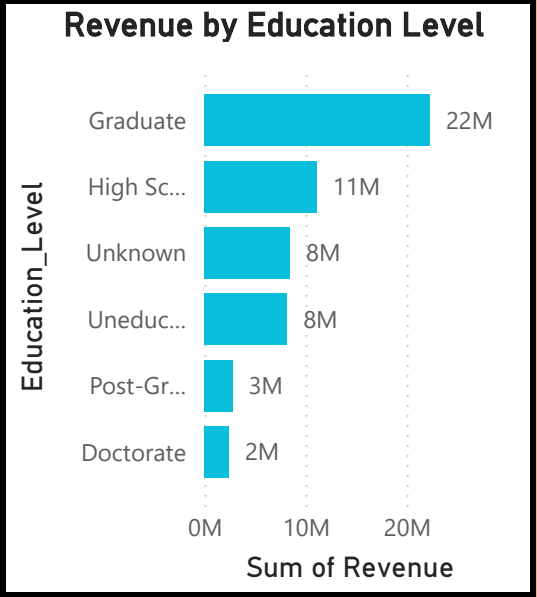
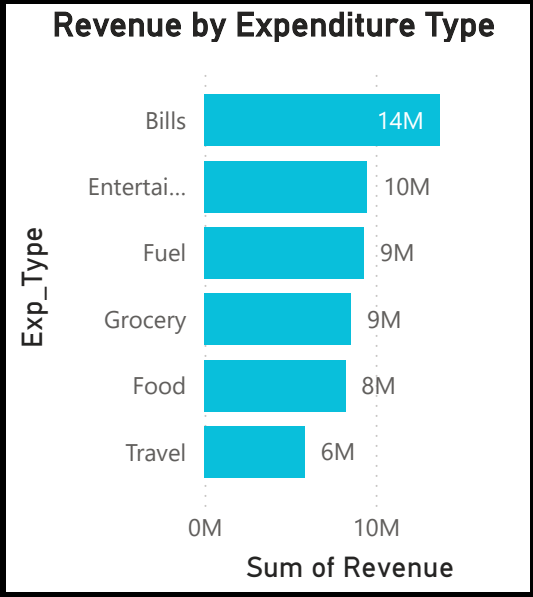
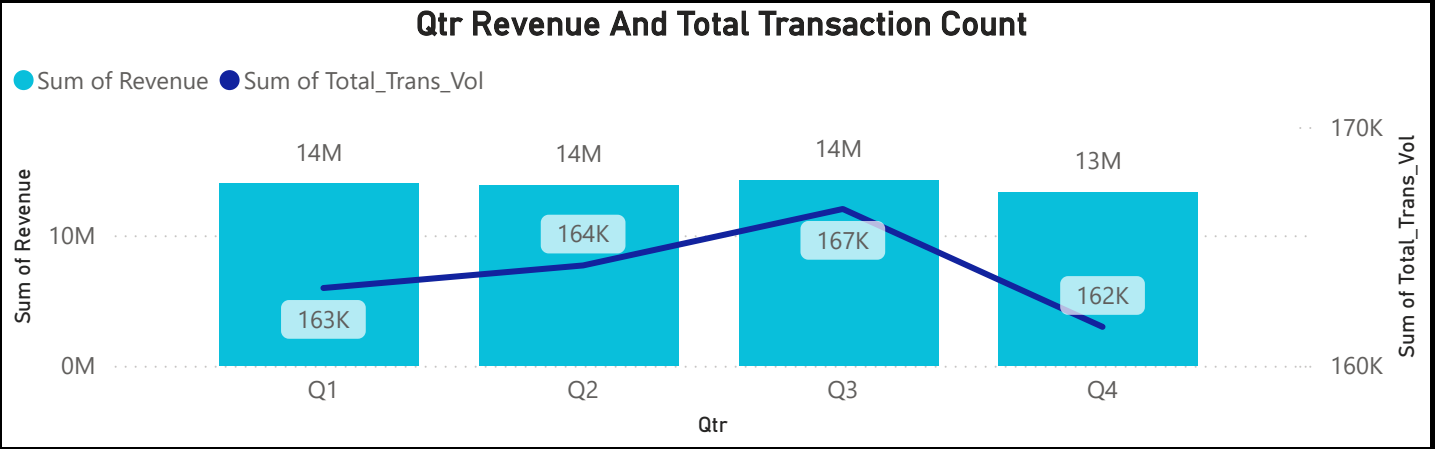
Week_num2	Current_week_revenue	Previous_week_revenue	wow_revenue
52	933134	1070439	-12.8%
51	1070439	1026549	4.3%
50	1026549	980152	4.7%
49	980152	1008777	-2.8%
48	1008777	1047120	-3.7%
47	1047120	1078915	-2.9%
46	1078915	1094927	-1.5%
45	1094927	1063063	3.0%
44	1063063	934631	13.7%

# Credit Card Transaction Report

REVENUE	Total Interest	Transaction Amount	Transaction Count
55M	7.8M	45M	656K




Card_Category	Sum of Revenue	Sum of Total_Trans_Amt	Sum of Interest_Earned
Blue	46139398	36957875	6495888
Silver	5586332	4586746	812081
Gold	2454072	2024078	373784
Platinum	1135608	953314	161629
Total	55315410	44522013	7843382



# Credit Card Customer Report

REVENUE	Total Interest	INCOME	Cust. Satisfaction
55M	7.8M	576M	3.19



Week\_Start\_Date

All



Customer_Job	Sum of Revenue	Sum of Interest_Earned	Sum of Income
Businessman	17387832	2539390	186959919
White-collar	10114656	1441074	103930055
Govt	8111701	1160016	88773989
Selfemployed	8261758	1119742	75313288
Total	55315410	7843382	575914439

