

Credit card Transaction Dashboard

Revenue
55.32M

Interest
7.84M

Trans Count
656K

Total Revolving
12M

Total Amount
45M

Q2Q3Q1Q4

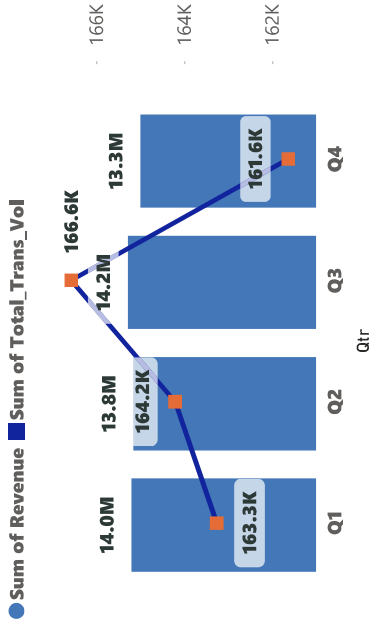
Week_Start_Date

All

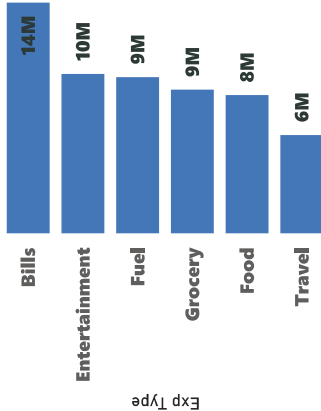
card colour

Multiple selections

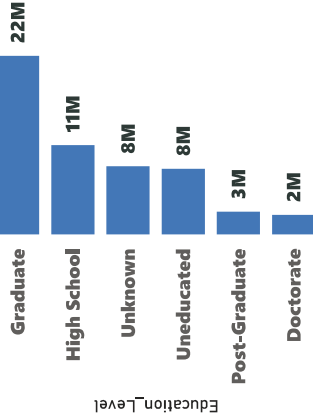
Revenue and Total_Transaction



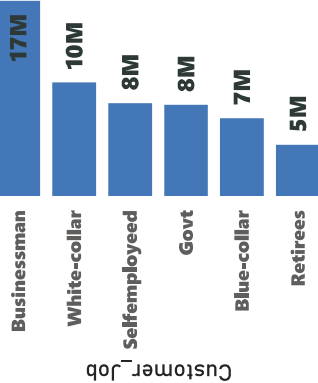
Revenue by exp type



Education_Level



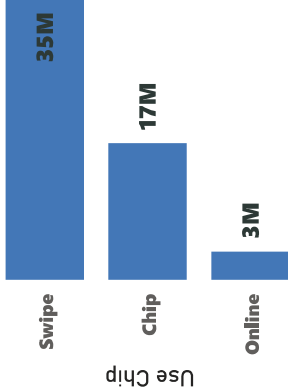
Customer_Job



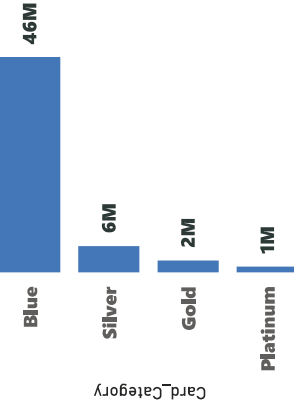
Card_Category Sum of Revenue Sum of Total_Trans_Amt Sum of Interest_Earned

Blue	4,61,39,397.74	36957875	64,95,887.74
Platinum	11,35,608.05	953314	1,61,629.05
Total	5,53,15,410.23	44522013	78,43,382.23

Use Chip



Card_Category



Customer Report Dashboard

Revenue
55.32M

Interest
7.84M

Trans Count
656K

css
3.19

Income
576M

Q2Q3Q1Q4

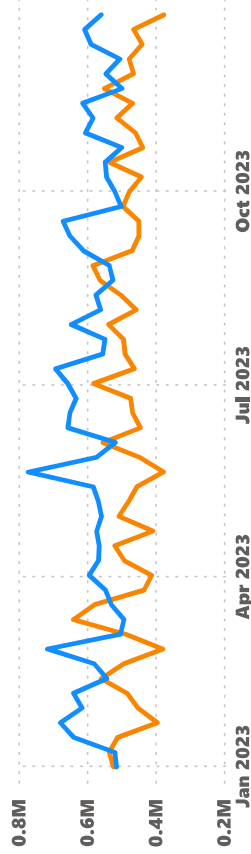
card colour

Multiple selections

Week_Start_Date

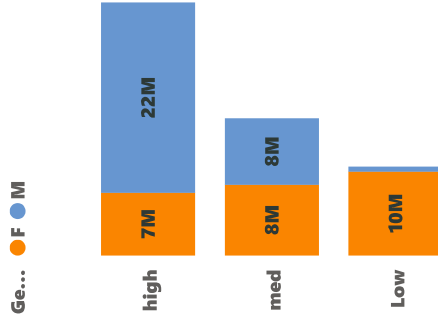
All

Sum of Revenue

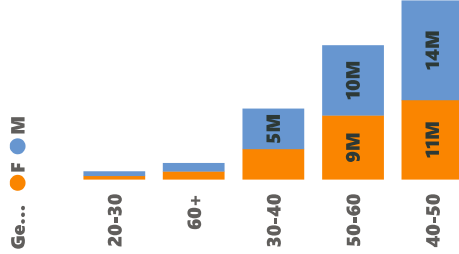


Card_Category	Sum of Revenue	Sum of Total_Trans_Amt	Sum of Interest_Earned
Blue	4,61,39,397.74	36957875	64,95,887.74
Platinum	11,35,608.05	953314	1,61,629.05
Total	5,53,15,410.23	44522013	78,43,382.23

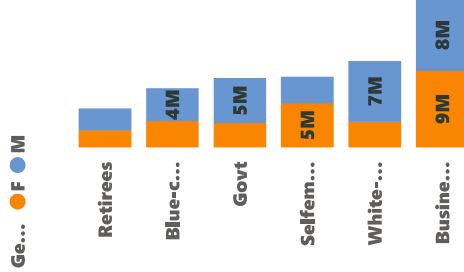
Income Group



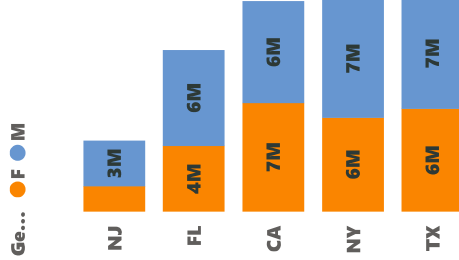
AgeGroup



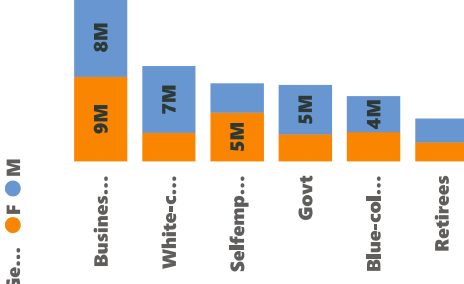
Job Group



Top 5 States



Customer_Job



Use Chip

