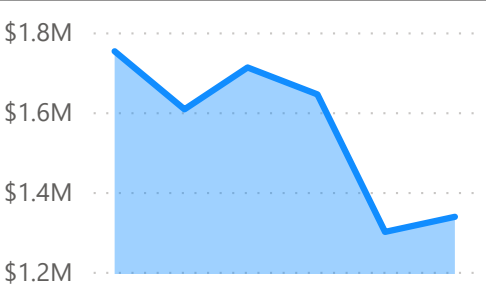


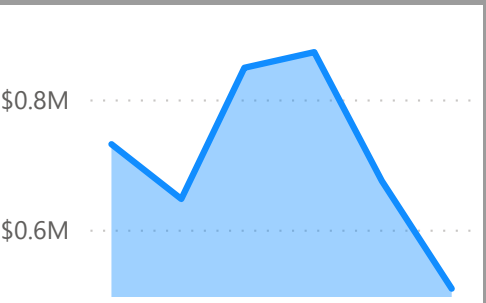
\$9.4M

Total Revenue



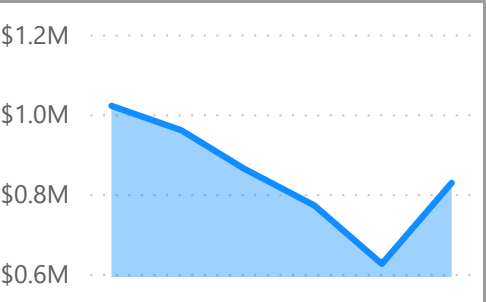
\$4.3M

Total Cost



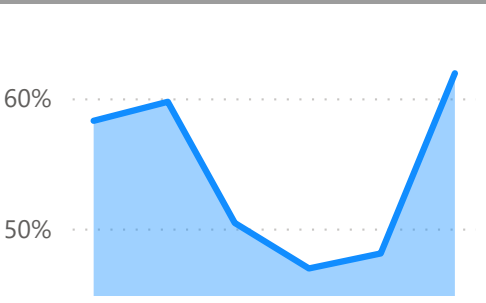
\$5.1M

Total Profit



54.2%

Profit %



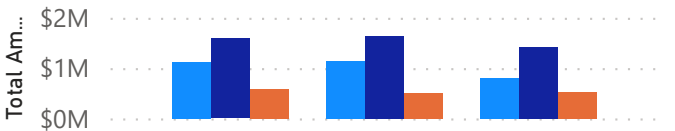
YTD Sales Dashboard

01-01-2021

30-06-2021



Total Amount by Team and Region



Sales person	Total Profit	Profit %	?
Husein Augar	\$2,97,919	55.3%	👤
Kaine Padly	\$2,94,063	60.8%	👤
Rafaelita Blaksland	\$2,77,668	57.5%	👤
Jan Morforth	\$2,75,605	57.0%	👤
Beverie Moffet	\$2,74,411	54.2%	👤
Andria Kimpton	\$2,73,213	54.6%	👤
Gigi Bohling	\$2,69,699	57.3%	👤
Ches Bonnell	\$2,67,442	53.4%	👤
Brien Boise	\$2,65,030	57.8%	👤
Kelci Walkden	\$2,64,787	52.4%	👤
Gunar Cockshoot	\$2,60,894	51.5%	👤
Wilone O'Kielt	\$2,60,321	53.9%	👤
Curtice Advani	\$2,56,930	61.3%	👤
Madelene Upcott	\$2,50,529	53.8%	👤
Dotty Strutley	\$2,44,075	53.5%	👤
Oby Sorrel	\$2,39,422	52.6%	👤
Dennison Crosswaite	\$2,05,245	47.2%	👤
Marney O'Breen	\$2,02,019	48.8%	👤
Karlen McCaffrey	\$1,98,446	49.6%	👤
Barr Faughny	\$1,92,523	49.4%	👤

Team

- ☐ Delish
- ☐ Jucies
- ☐ Yummies

Product	Total Amount	Profit Target Met?
Smooth Sliky Salty	\$4,79,871	👤
Orange Choco	\$4,59,263	👤
Organic Choco Syrup	\$4,56,967	👤
Drinking Coco	\$4,53,572	👤
99% Dark & Pure	\$4,39,628	👤
85% Dark Bars	\$4,35,939	👤
After Nines	\$4,35,197	👤
Fruit & Nut Bars	\$4,33,713	👤
Mint Chip Choco	\$4,31,935	👤
Manuka Honey Choco	\$4,31,655	👤
Choco Coated Almonds	\$4,31,606	👤
Spicy Special Slims	\$4,29,317	👤
Caramel Stuffed Bars	\$4,28,183	👤
White Choc	\$4,26,405	👤
70% Dark Bites	\$4,21,134	👤
Peanut Butter Cubes	\$4,17,760	👤
Milk Bars	\$4,12,720	👤
Baker's Choco Chips	\$3,95,612	👤
Eclairs	\$3,89,767	👤
Almond Choco	\$3,88,668	👤
Raspberry Choco	\$3,80,142	👤
50% Dark Bites	\$3,75,228	👤