

country

(Blank)

ABW

AGO

AIA

ALB

AND

ARE

ARG

ARM

ASM

ATA

ATF

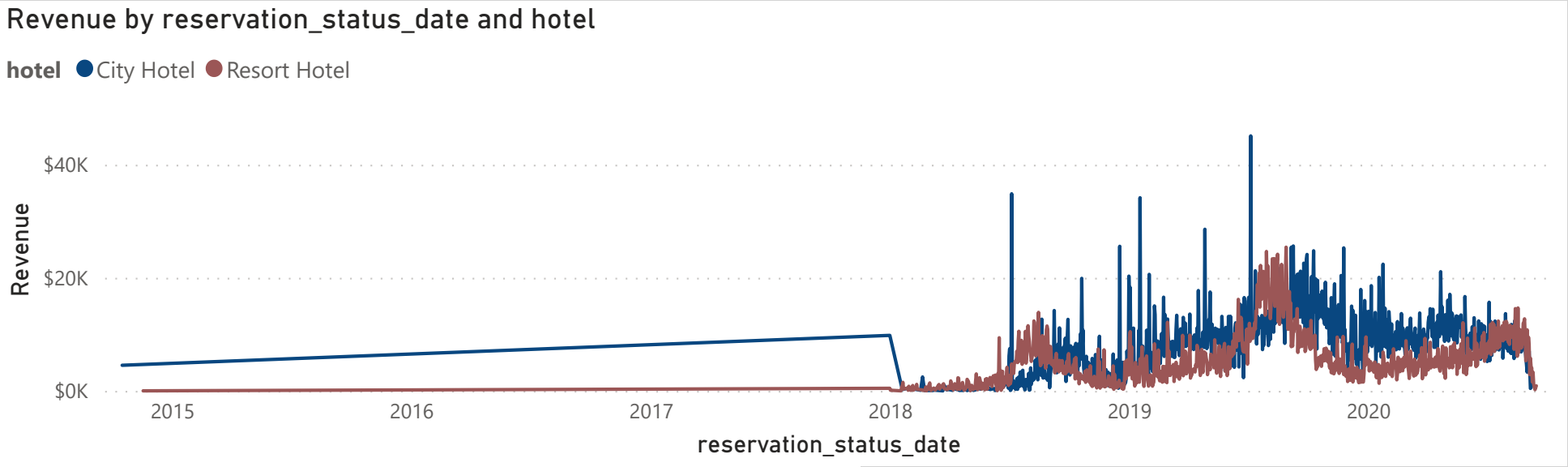
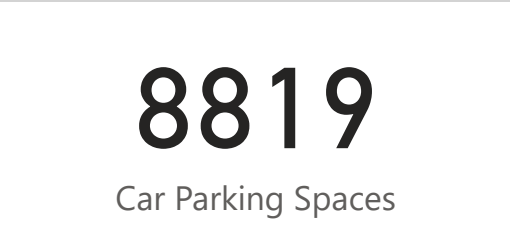
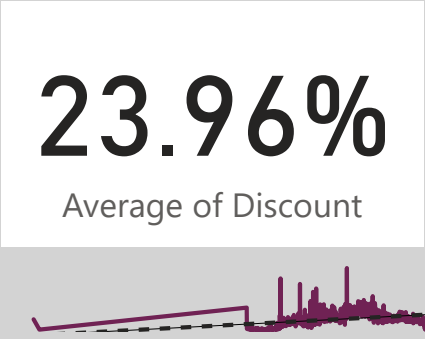
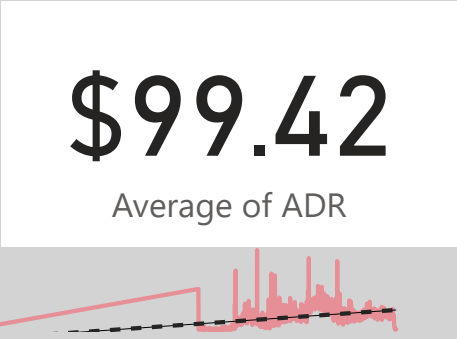

AUS

AUT

hotel

☐ City Hotel

☐ Resort Hotel



Year	required_car_parking_spaces	Revenue	Parking Percentage
2014	0	\$4,521.60	0.00%
2018	1303	\$16,78,001.73	1.57%
2020	2278	\$39,60,429.51	1.76%
2019	5238	\$66,87,324.48	1.92%
Total	8819	\$1,23,30,277.32	1.82%

