

Blinkit Storyboard

Outlet Location T...

All

Outlet Type

All

Item Type

All

Clear all slicers



Total Sales

1202K



Average Sales

140.99



Average Rating

3.92



No of items

8523

Average Rating

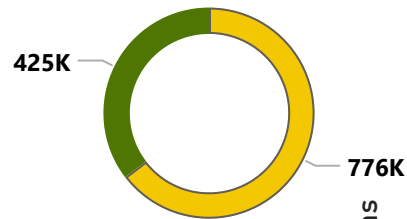
Average Sales

Number of items

Total Sales

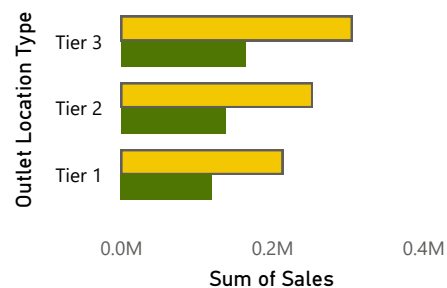
Fat Content

Low Fat Regular

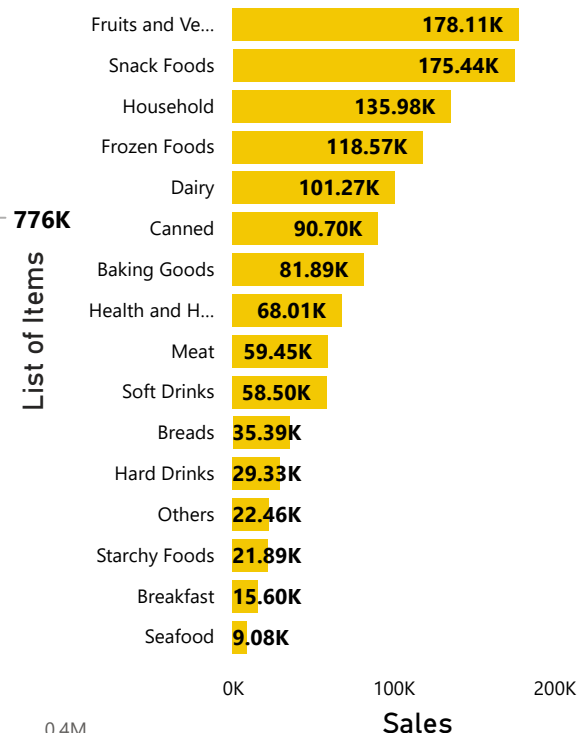


Fat Outlet Location

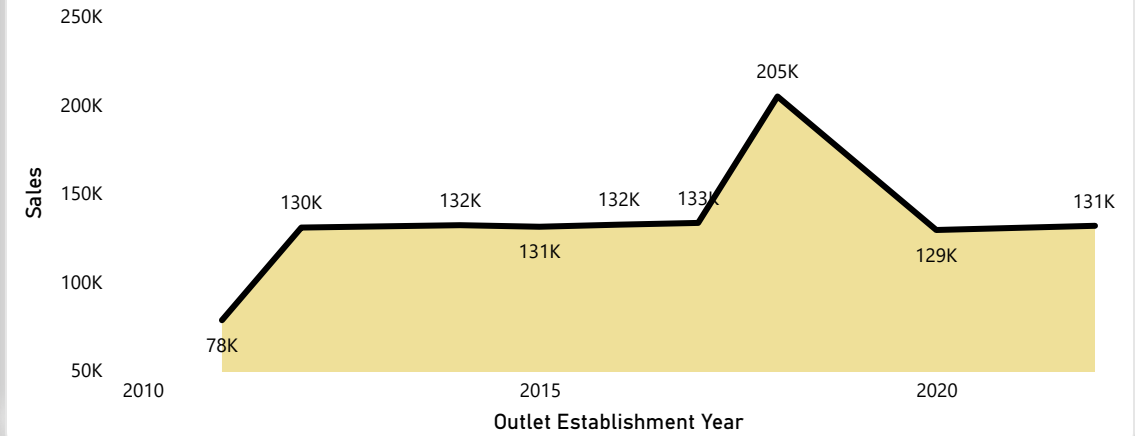
Fat C... Low Fat Regular



Sales by Item Type

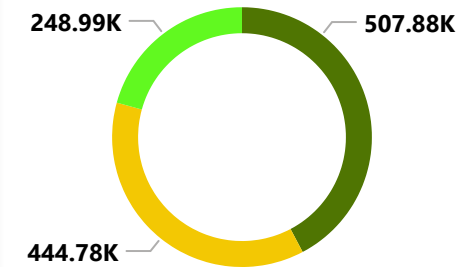


Outlet Establishment Year

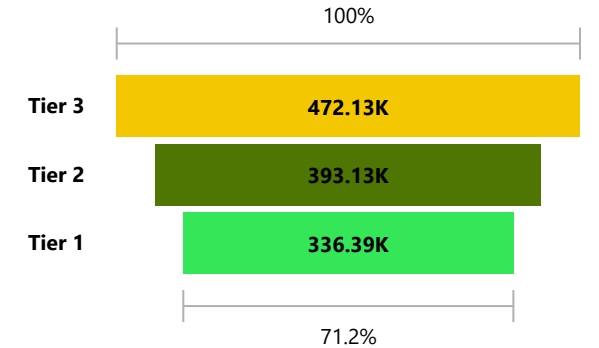


Fat Content

Medium Small High



Sum of Sales by Outlet Location Type



Outlet Type	Total Sales	No of items	Average Sales	Average Rating	%GT Sum of Item Visibility
Grocery Store	151929	1083	140.29	3.93	20.15%
Supermarket Type1	787529	5577	141.21	3.92	60.08%
Supermarket Type2	131471	928	141.67	3.93	10.05%
Supermarket Type3	130721	935	139.81	3.91	9.72%
Total	1201650	8523	140.99	3.92	100.00%