

Hostel management system


TEAM "FURY"



Problems



- ~ Large number of hostels, very poorly monitored.
- ~ Absentee wardens.
- ~ Inflated attendance of staff and students.
- ~ Bogus bills, ghost students .
- ~ Blackmail by press, student organizations and the like .



Earlier System

The background features a series of horizontal, wavy lines in a light blue color, creating a sense of movement or a stylized landscape. A white lightning bolt graphic is positioned below the title, pointing towards the right.

Hostel wardens are drawing officers .

Draw diet. Cosmetic charges, rents electricity and salaries for class IV, OE etc.

Submit bills regularly/ irregularly monthly basis



System Introduced



COMPLETE ONLINE SYSTEM TO MANAGE HOSTELS .

Registration of hostels, Students and Staff .

GENERATION OF ATTENDANCE AND BILLS THROUGH MOBILE INTERFACE.

Linkage with the centralized supply of essential .

INDENT, RELEASE ORDERS, DISPATCH AND DELIVERY .

Business process re-engineering streamlining the system .

STOCK AND INVENTORY

Budget control and management

Step 1 Registration of Hostels




Infrastructure Details



Room size



Toilets



Compound wall



Step 2 Registration of Students




Register all students in a hostel .



Only confirmation needed for last year students .

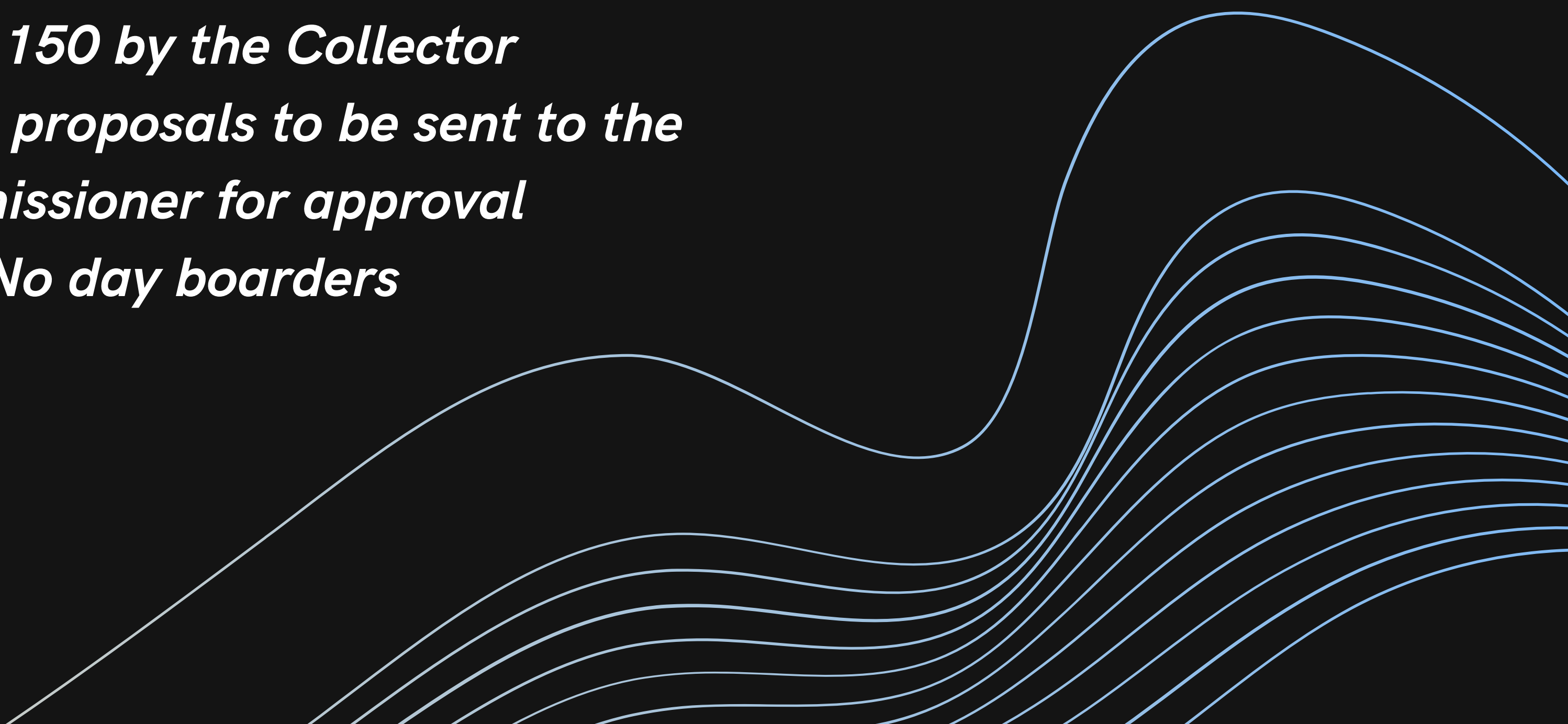


Capture all details of the students .



Aadhar Number for all students a must .

Registration of Students

- *Strength already sanctioned*
 - *Over and above the strength*
 - *Upto 150 by the Collector*
 - *Beyond 150 proposals to be sent to the*
 - *commissioner for approval*
 - *No day borders*
- 
- A series of light blue, wavy, horizontal lines that curve upwards from the bottom left towards the right side of the slide, creating a decorative graphic element.

Step 3 indenting for stocks




Stocks of three types .



Civil supplies stocks each month .



Note books .



*As and when needed all
details to be captured .*

Important steps

*All vendors to be registered All
receipts to be
entered All vendors to have a
bank account All
vendors to have an aadhar
number Aadhar enabled
payments will be enabled.*



Bills

Once all purchases have been entered all the bills can be generated automatically Details of the head of account to be selected and bills can be generated.



Benefits

- *Reduction in bogus hostellers*
- *Reduction in expenditure*
- *Better accountability among hostel wardens*
- *Total control on expenditure, repairs and maintenance*
- *Tracking of the student*
- *Better tutors and staff monitoring*
- *Transparency and accountability*
- *Green Channel System of releases*



TECHNOLOGIES USED

FRONTEND



BACKEND



Team "Fury"

AARADHANA
Frontend

ABHISHEK ARYAN
Frontend / Blockchain enthusiast


Pratyush Bhardawaj
Backend / Frontend

RAHUL KUMAR
ML Enthusiast



EMAIL

kumarahul1282000@gmail.com



MOBILE

7319696528



MAILING ADDRESS

Bakhtiyarpur College of
engineering ,Patna