


## Sales Trend Dashboard

Click to switch in next page



Year

2014

Total Profit



\$49,544

Total Orders

595

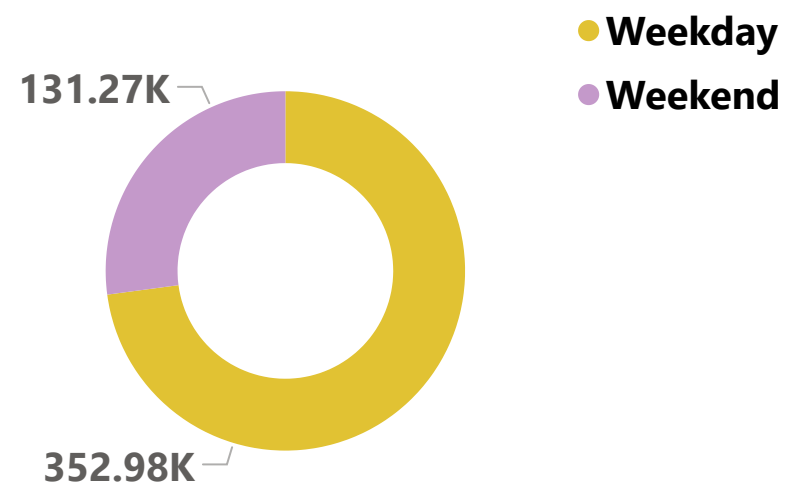
Total Sales

\$484K

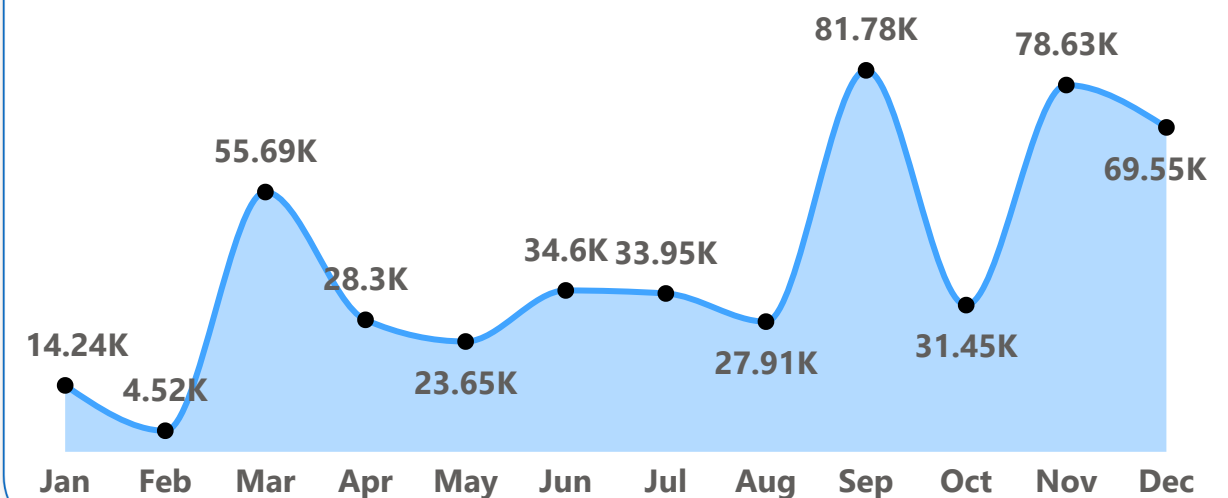
Total Qunatity Sold

7581

### Sales by Weekday/Weekend



### Monthly Trend By Total Order



### Top 5 state by sale

California \$91.30k



New York \$64.79k



Texas \$50.63k



Florida \$34.25k



Washington \$29.87k



### Sales by Category

Technology |\$175.28k



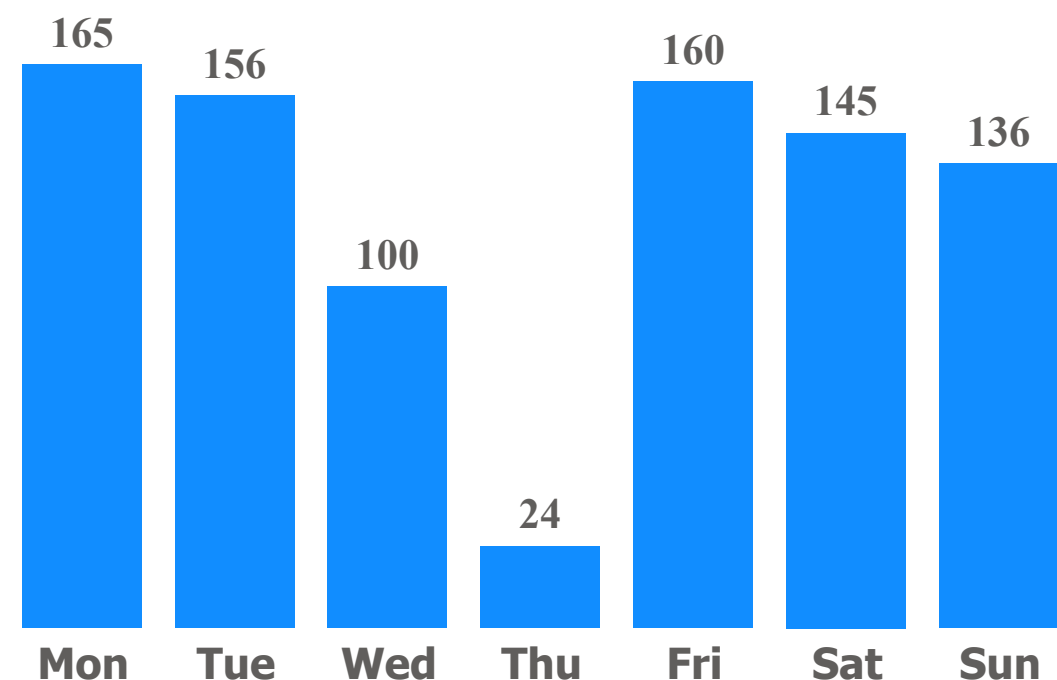
Furniture |\$157.19k



Office Supplies |\$151.78k



### Daily Trend of Total Orders



1

2

Filter

Year

2014

Month

All

Top 5 state by profit

New York \$13.75k

California \$12.64k

Washington \$6.61k

Minnesota \$6.24k

Virginia \$5.95k

Total Profit	Total Orders	Total Sales	Total Qunatity Sold
49,544	595	484K	7581

Top customer by Sales

Name	Sales
Sam Craven	2,785.38
Ruben Dartt	1,625.79
Resi Pölking	4,521.25
Jonathan Doherty	1,299.48
Craig Molinari	2 701 12

Profit Of Category

Category	Profit
Office Supplies	22.59K
Technology	21.49K
Furniture	5.46K

Top 5 sub-category by sale

Phones \$77.39k

Chairs \$77.24k

Machines \$62.02k

Storage \$50.33k

Tables \$46.09k

Profit by State

State	Profit
New York	13.75k
California	12.64k
Washington	6.61k
Minnesota	6.24k
Virginia	5.95k
Kentucky	...
Michigan	...
Alabama	...
Nebraska	...
Wisconsin	...
Rhode Island	...
Massachusetts	...
Georgia	...
Arkansas	...
Delaware	...
Indiana	...
Utah	...
Oklahoma	...
Connecticut	...
Louisiana	...
South Carolina	...
Mississippi	...
West Virginia	...
Missouri	...
Illinois	...
Wisconsin	...
Michigan	...
Indiana	...
Ohio	...
Pennsylvania	...