

# blinkit

India's Last Minute App

## filter panel

Outlet Location Type

All

Outlet Size

All

Item Type

All

\$1.20M

TOTAL SALES



8523

NO. OF ITEMS



3.9

AVERAGE RATING



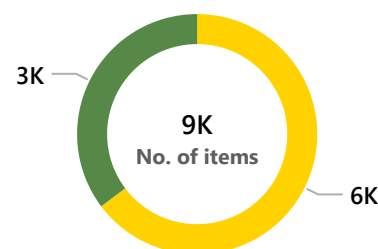
\$141

AVERAGE SALES



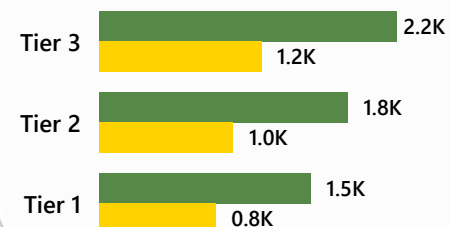
## FAT CONTENT

Low Fat Regular

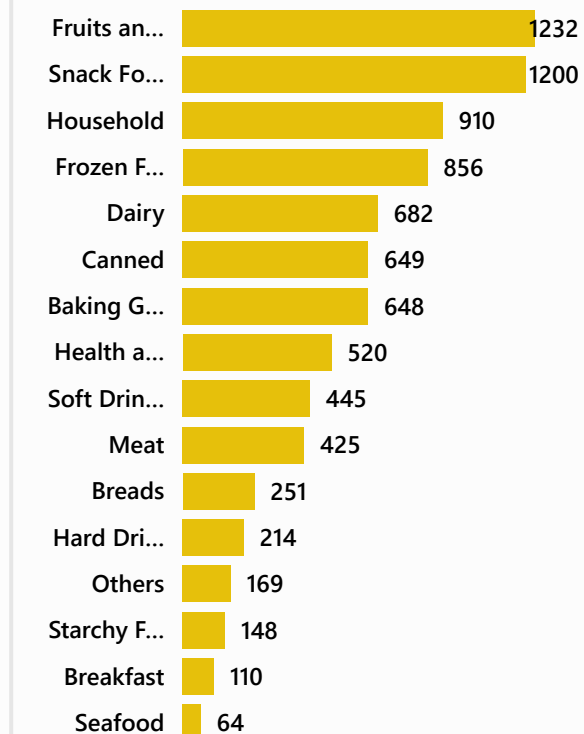


## FAT BY OUTLET

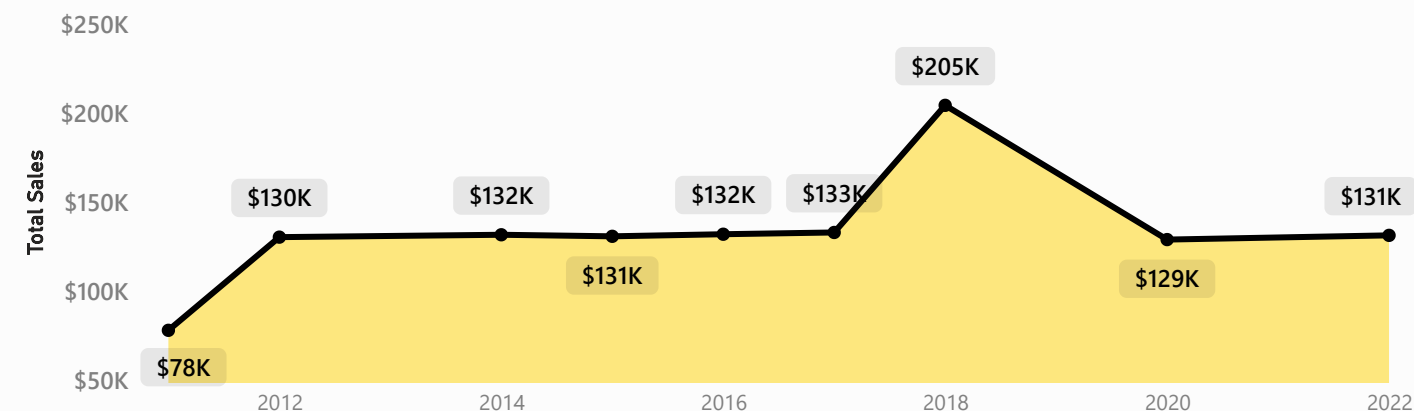
Low Fat Regular



## ITEM TYPE

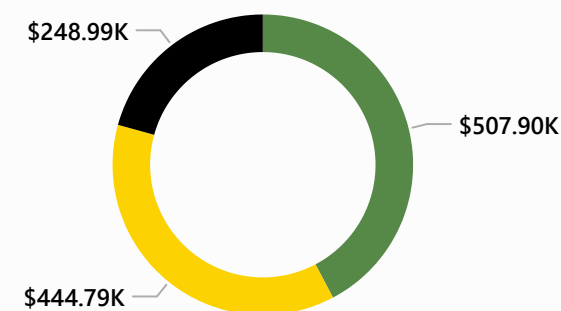


## OUTLET ESTABLISHMENT

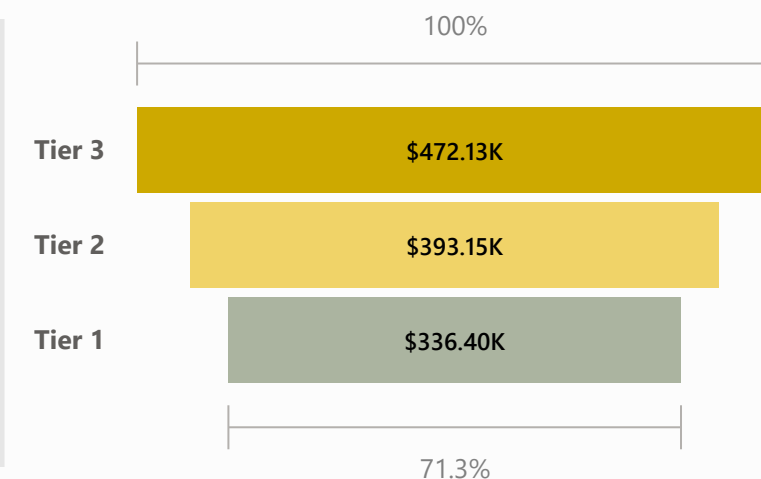


## OUTLET SALES

Medium Small High



## OUTLET LOCATION



## OUTLET TYPE

Outlet Type	Total Sales	No. of items	Average Sales	Average Rating	Item Visibility
Supermarket Type1	\$787.55K	5577	\$141	4	338.65
Grocery Store	\$151.94K	1083	\$140	4	113.57
Supermarket Type3	\$130.71K	935	\$140	4	54.80
Supermarket Type2	\$131.48K	928	\$142	4	56.62