



# SALES DASHBOARD

SUPERMARKET SHOP

SALE TYPE

All

PAYMENT MODE

All

RAHUL GIANCHANDANI

Year

- ☐ 2021  
☐ 2022

TOTAL SALES

401K



TOTAL PROFIT

69K



PROFIT %

21%



TOP  
PRODUCT

132 Ft

23K



TOP  
CATEGORY

95K



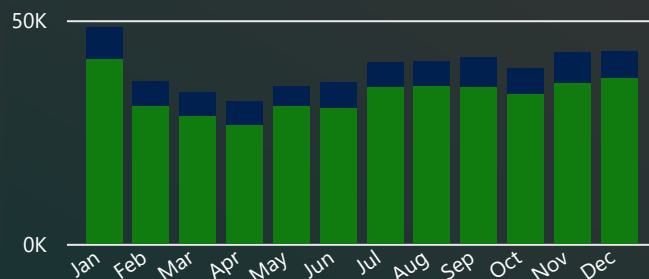
Month

- ☐ Jan  
☐ Feb  
☐ Mar  
☐ Apr  
☐ May  
☐ Jun  
☐ Jul  
☐ Aug  
☐ Sep  
☐ Oct  
☐ Nov  
☐ Dec

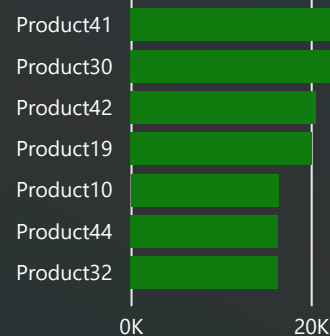


MONTHLY

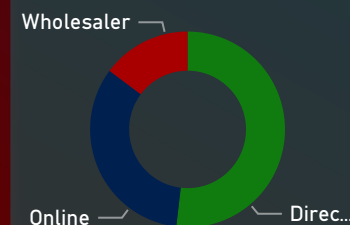
Sum of Total selling value Profit



PRODUCT



SALES TYPE



DAILY



PAYMENT MODE



CATEGORY

