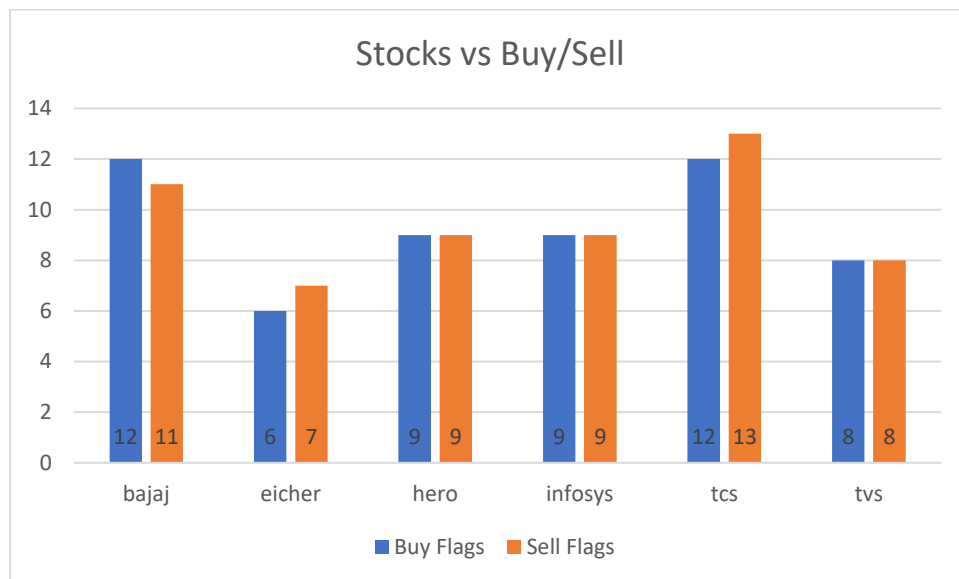


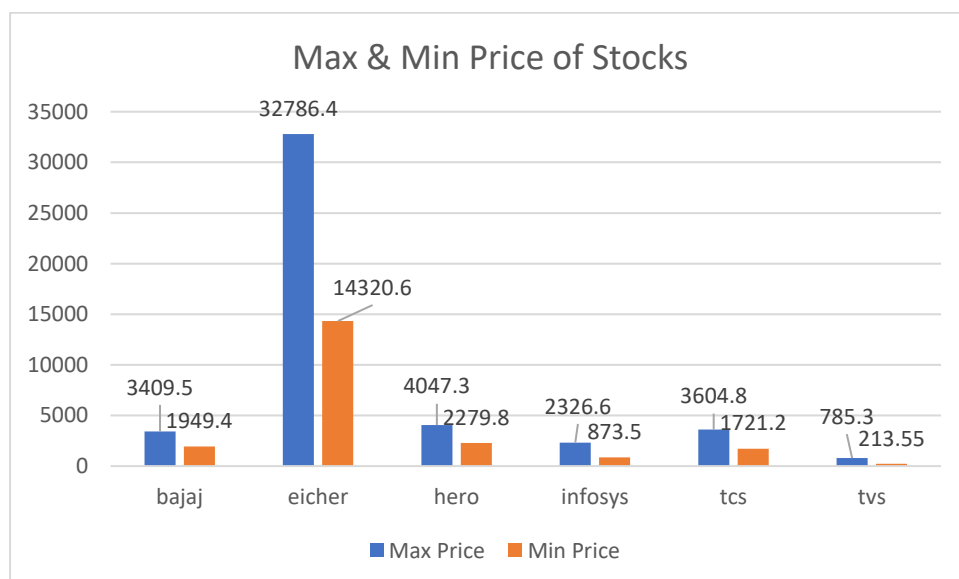
STOCK MARKET ANALYSIS SUMMARY

Applying Moving Average Method to determine stocks to buy, sell or hold, accomplished using 20 Day and 50 Day moving averages.

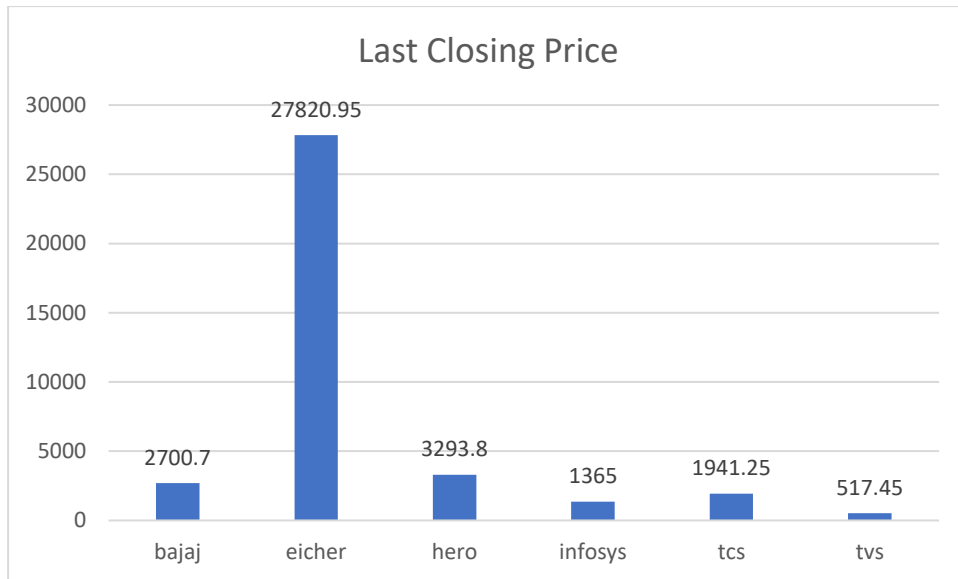
Let's first look at few graphs-



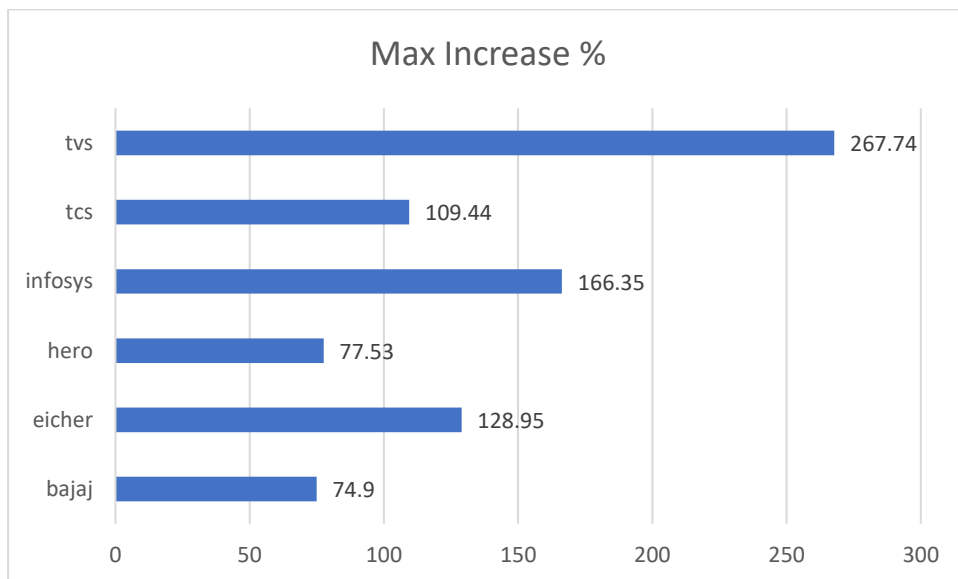
Above graph explains the Buy & Sell tags for each share.



Above graph explains the Min & Max for each share.



Above graph explains the last closing price for each share.



Above graph explains the % increase with min & value for each share.

The best observations and predictions to buy and sell stocks are as follows-

Bajaj Auto :

Buy - 18/05/2015 at closing price of Rs 2221.95

Sell - 25/01/2018 at closing price of Rs 3303.20

(Above is explained with Buy/Sell signals from the analysis)

From start date 01-01-2015 @ Rs 2454.1 to end date 31-07-2018 @ Rs 2700.7 displays 10% increase in stock value.

Overall, Bajaj stock gets 75% increase in stock value during the analysis tenure showing an increasing trend.

Bajaj is a volatile stock on reading the Buy & Sell signals and could be favourite appetite for risky stock investors.

Eicher Motors :

Buy - 11/01/2016 at closing price of Rs 17257.20

Sell - 13/10/2017 at closing price of Rs 31368.20

(Above is explained with Buy/Sell signals from the analysis)

From start date 01-01-2015 @ Rs 15239.15 to end date 31-07-2018 @ Rs 27820.95 displays 82.5% increase in stock value.

Overall, Eicher stock gets 129% increase in stock value during the analysis tenure showing an increasing trend.

Bajaj is a long-term investment stock with good returns on reading the Buy & Sell signals and could be favourite appetite for low-risky & long term stock investors.

Hero MotoCorp :

Buy - 20/10/2015 at closing price of Rs 2605.05

Sell - 04/10/2017 at closing price of Rs 3794

(Above is explained with Buy/Sell signals from the analysis)

From start date 01-01-2015 @ Rs 3107.3 to end date 31-07-2018 @ Rs 3293.8 results in 6% increase in stock value.

Overall, Hero stock gets 77% increase in stock value during the analysis tenure showing an increasing trend.

Hero Motocorp is a short-term investment stock with moderate returns on reading the Buy & Sell signals and could be favourite appetite for short term stock investors.

Infosys :

Sell @ 31/03/2015 at closing price of Rs 2216.60

Buy @ 24/10/2017 at closing price of Rs 926.75

From start date 01-01-2015 @ Rs 1975.8 to end date 31-07-2018 @ Rs 1365 results in 3% decrease in stock value.

Overall, Infosys stock gets 150% increase in stock value during the analysis tenure showing an increasing trend.

Infosys is a long-term investment stock with good returns on reading the Buy & Sell signals and could be favourite appetite for long term stock investors.

TCS :

Buy @ 02/01/2017 at closing price of Rs 2359.05

Sell @ 22/03/2018 at closing price of Rs 2829.95

From start date 01-01-2015 @ Rs 2548.2 to end date 31-07-2018 @ Rs 1941.25 results in 31% decrease in stock value.

Overall, TCS stock gets 100% increase in stock value during the analysis tenure showing an decreasing trend.

TCS is a long-term investment stock with good returns on reading the Buy & Sell signals and could be favourite appetite for risky stock investors.

TVS Motors :

Buy - 07/10/2015 at closing price of Rs 241.30

Sell - 29/01/2018 at closing price of Rs 719.70

From start date 01-01-2015: 276.85 to end date 31-07-2018 @ Rs 517.45 results in 86.9% increase in stock value.

Overall, TVS stock gets 250% increase in stock value during the analysis tenure showing an increasing trend.

TVS is a long-term investment stock with good returns on reading the Buy & Sell signals and could be favourite appetite for long-term stock investors.