

FILTER PANEL

Outlet Location Type

All

Outlet Size

All

Item Type

All



\$1.20M

TOTAL SALES



\$141

AVG SALES



8523

NO OF ITEMS



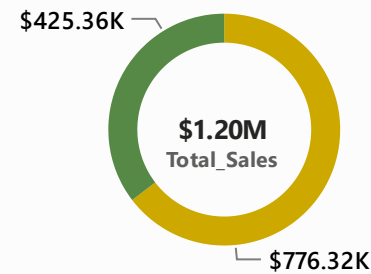
3.9

AVG RATINGS



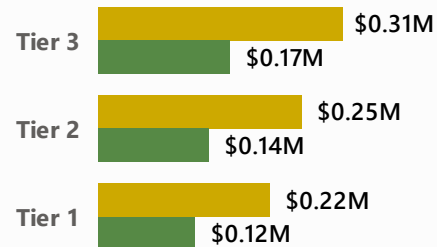
FAT CONTENT

● Low Fat ● Regular

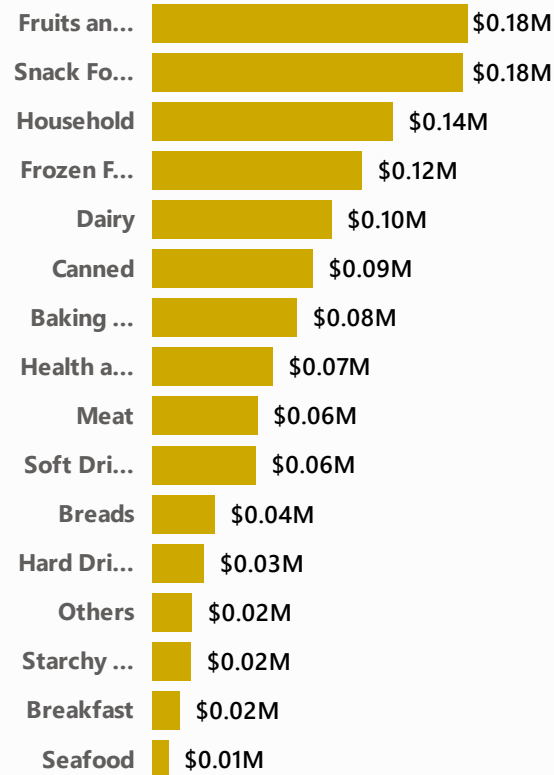


FAT BY OUTLET

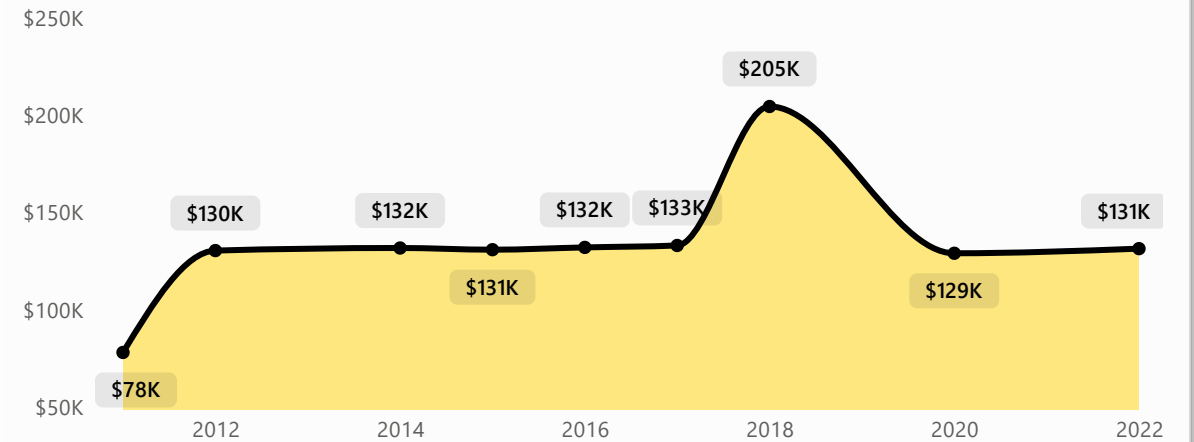
● Low Fat ● Regular



ITEM TYPE

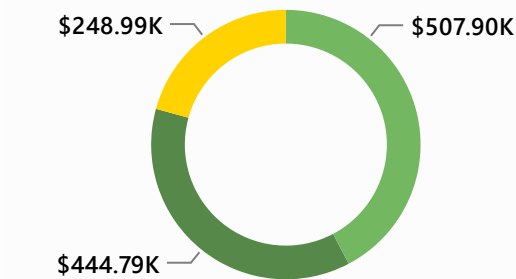


OUTLET ESTABLISHMENT

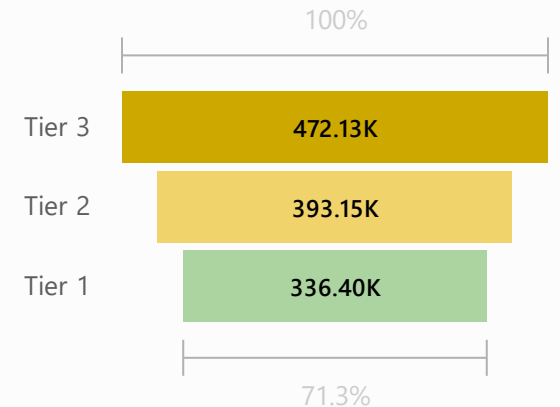


OUTLET SIZE

● Medium ● Small ● High



OUTLET LOCATION



OUTLET TYPE

Outlet Type	Total_Sales	No of Items	Avg Sales	Avg Rating	Item Visibility
Grocery Store	\$151.94K	1083	\$140	4	0.10
Supermarket Type1	\$787.55K	5577	\$141	4	0.06
Supermarket Type2	\$131.48K	928	\$142	4	0.06
Supermarket Type3	\$130.71K	935	\$140	4	0.06