

Credit Card Transaction Report

Revenue

55M

Total Amount

45M

Total Interest

7.84M

Transaction
count

656K

Card_Category	Sum of Revenue	Sum of Total_Trans_Amt	Sum of Interest_Earned
Blue	46139398	36957875	64,95,887.74
Silver	5586332	4586746	8,12,081.28
Gold	2454072	2024078	3,73,784.16
Platinum	1135608	953314	1,61,629.05
Total	55315410	44522013	78,43,382.23

Q4

Q3

Q2

Q1

Week_Start_Date

All

F

M

Med

Low

High

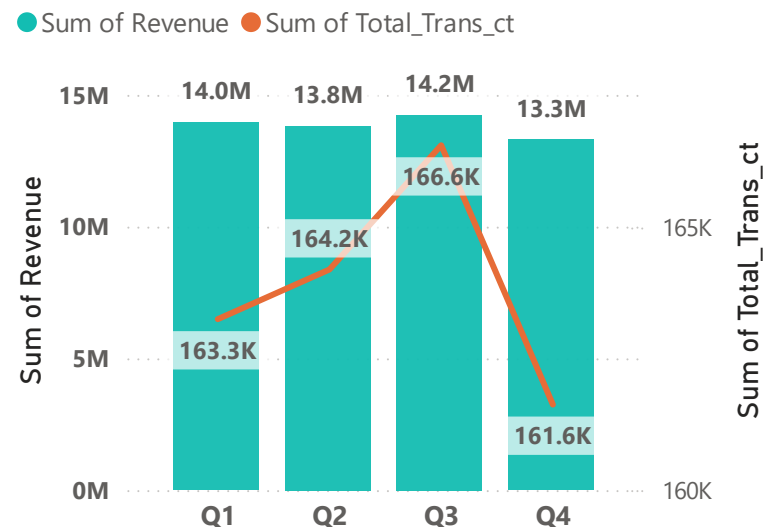
Silver

Blue

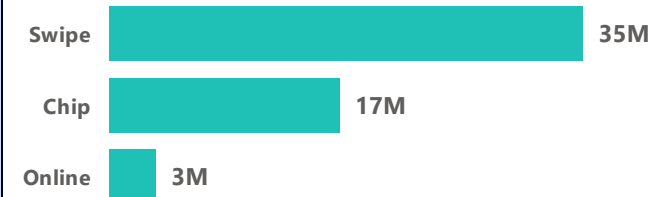
Gold

Platinum

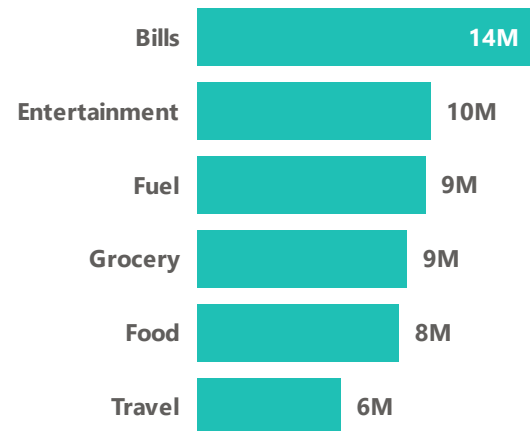
QTR Revenue and Total_Trans Count



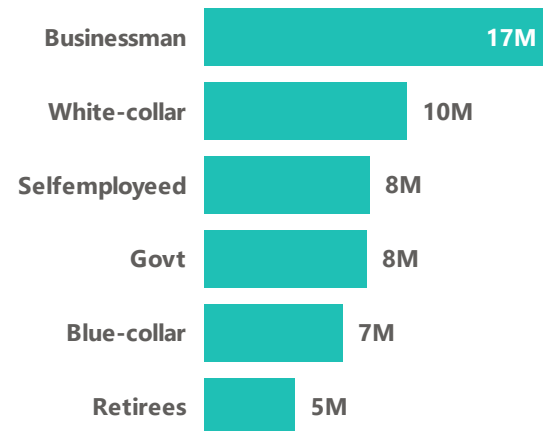
Revenue by Mode of Trans



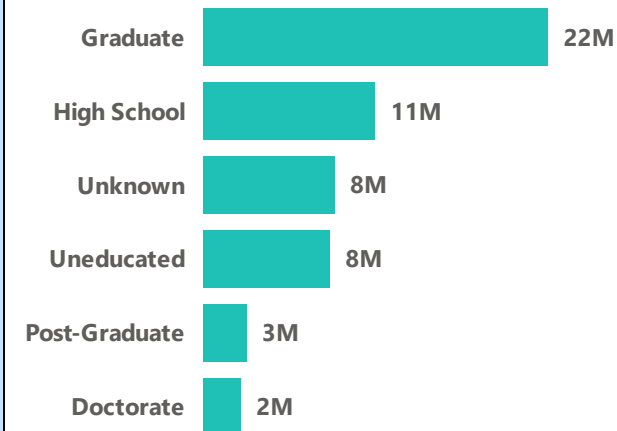
Revenue by Exp Type



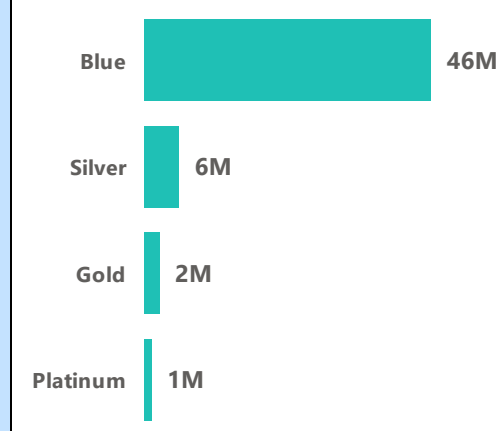
Revenue by Type of Job



Revenue by Education Level



Revenue by Card Cat





Credit Card Customer Report

Revenue

55M

Income

576M

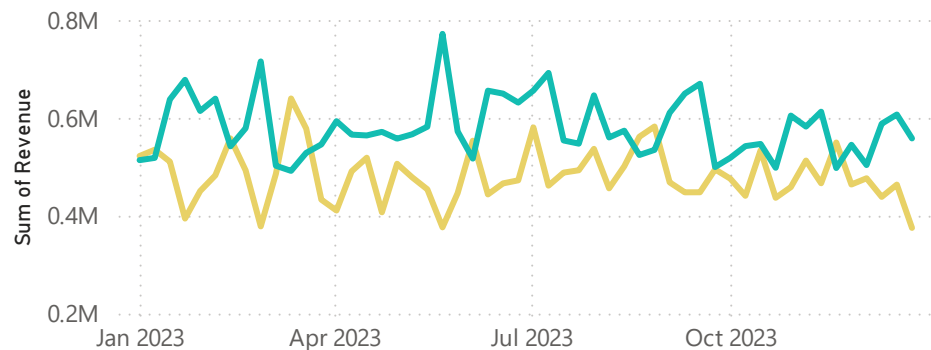
Total Interest

7.84M

CSS

3.19

Revenue by Week



Q4

Q3

Q2

Q1

Week_Start_Date

All

Silver

Blue

Gold

Platinum

Silver

Blue

Gold

Platinum

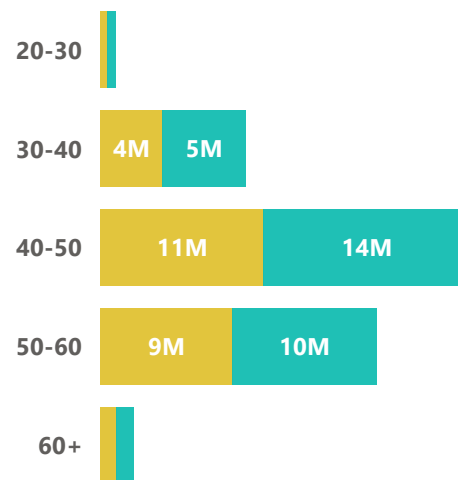
M

F

30M

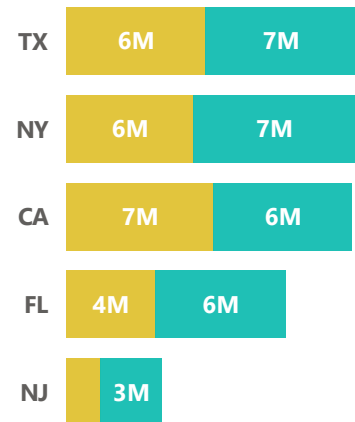
25M

Revenue by Age Group

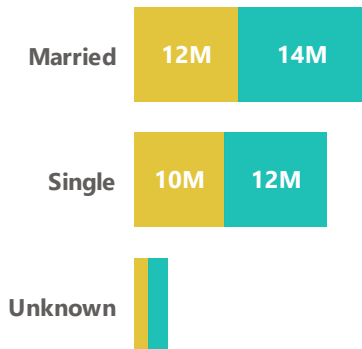


Customer_Job	Sum of Revenue	Sum of Income	Sum of Interest_Earned
Blue-collar	6904279	72262158	9,52,800.57
Businessman	17387832	186959919	25,39,390.31
Govt	8111701	88773989	11,60,016.37
Retirees	4535184	48675030	6,30,359.24
Selfemployed	8261758	75313288	11,19,741.81
White-collar	10114656	103930055	14,41,073.93
Total	55315410	575914439	78,43,382.23

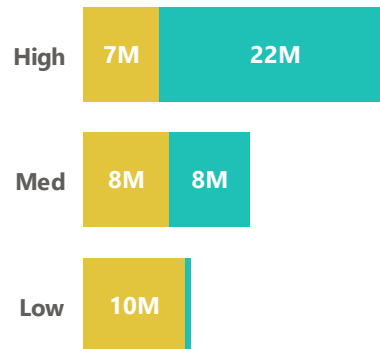
Revenue by Top 5 States



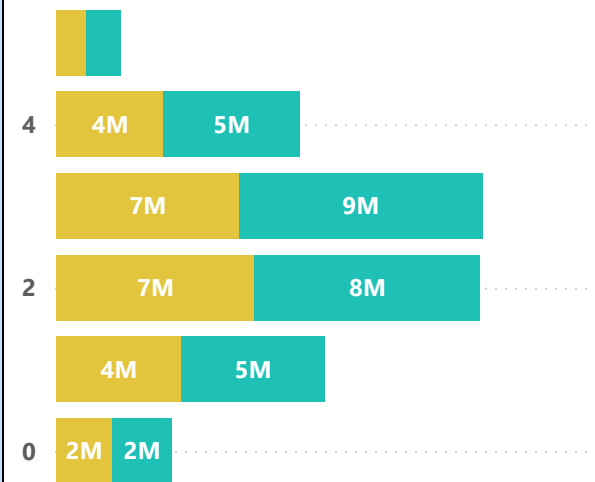
Revenue by Marital Status



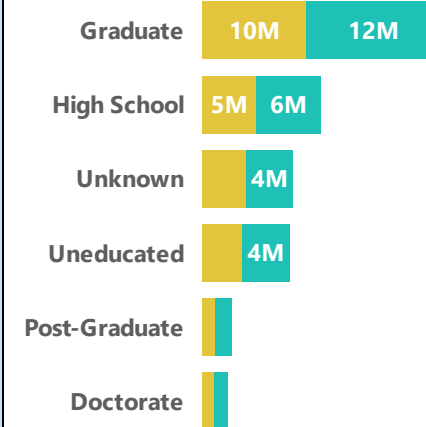
Revenue by Income Group



Revenue by No of Dependent



Revenue by Qualification



Delinquent_Acc	%GT Count of Delinquent_Acc
0	93.93%
1	6.07%
Total	100.00%

Activation_30_Days	%GT Count of Activation_30_Days
0	42.53%
1	57.47%
Total	100.00%

Week_num2	Week_Num	Current_Week_Revenue	Sum of Revenue
1	Week-1	1035629	1035629
2	Week-2	1053089	1053089
3	Week-3	1148250	1148250
4	Week-4	1071919	1071919
5	Week-5	1064578	1064578
6	Week-6	1121745	1121745
7	Week-7	1099909	1099909
8	Week-8	1071542	1071542
9	Week-9	1093502	1093502
10	Week-10	987820	987820
11	Week-11	1121281	1121281
Total		933134	55315410

Sum of Revenue	Current_Week_Revenue
55315410	933134

933K

Current_Week_Revenue

55M

Sum of Revenue