

Credit Card Transaction Report

Week_Start_Date

All

Q2

2.54K

Q3

2.54K

Q1

2.53K

Q4

2.50K

Revenue

55M

Total Interest

7.84M

Amount

45M

Count

656K

Silver

Blue

Gold

Platinum

F

5.88K

M

4.23K

Card_Category	Sum of Revenue	Sum of Total_Trans_Amt	Sum of Interest_Earned
---------------	----------------	------------------------	------------------------

Blue	46139398	36957875	6495888
------	----------	----------	---------

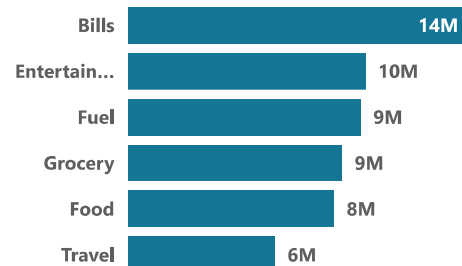
Gold	2454072	2024078	373784
------	---------	---------	--------

Platinum	1135608	953314	161629
----------	---------	--------	--------

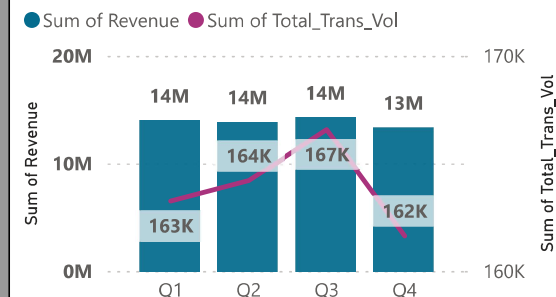
Silver	5586332	4586746	812081
--------	---------	---------	--------

Total	55315410	44522013	7843382
-------	----------	----------	---------

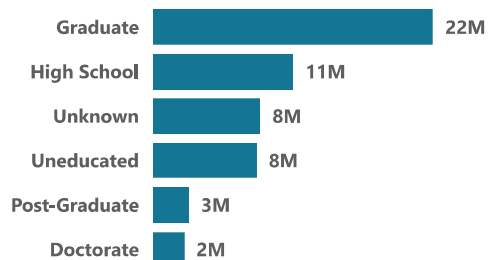
Revenue by Expenditure type



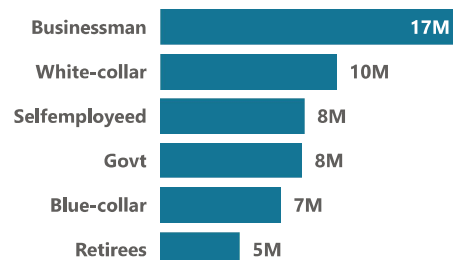
QTR Revenue and Trans count



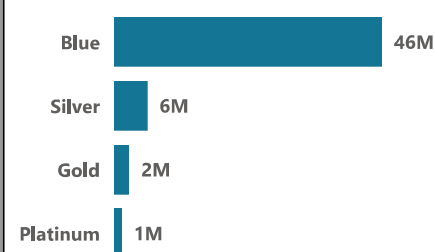
Revenue by Expenditure type



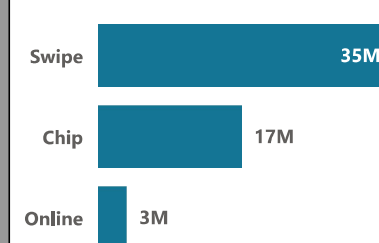
Revenue by Job type



Revenue by Card Category



Revenue by Use chip



Credit Card Transaction Report

Week_Start_Date

All

Q2

2.54K

Q3

2.54K

Q1

2.53K

Q4

2.50K

Revenue

55M

Total Interest

7.84M

Income

576M

CSS

3.19

Silver

Blue

Gold

Platinum

Low

3.99K

Med

3.15K

High

2.97K

M

30M

F

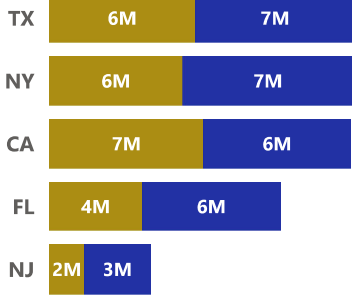
25M

Customer_Job Sum of Revenue Sum of Interest_Earned Sum of Income

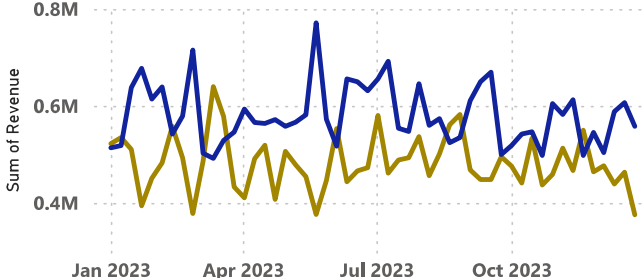
Blue-collar	6904279	952801	72262158
Businessman	17387832	2539390	186959919
Govt	8111701	1160016	88773989
Retirees	4535184	630359	48675030
Selfemployeed	8261758	1119742	75313288
White-collar	10114656	1441074	103930055
Total	55315410	7843382	575914439

Top 5 States Revenue

Gender ● F ● M

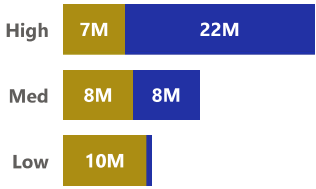


Revenue by Week



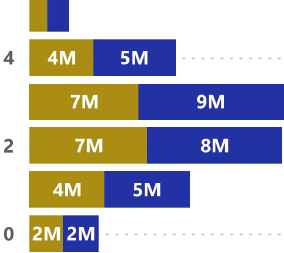
Revenue by IncomeGroup

Gen... ● F ● M



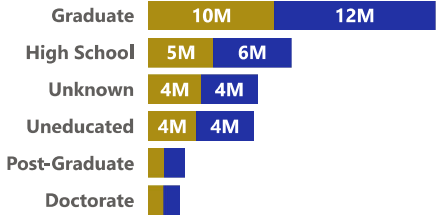
Revenue by Dependent

Gender ● F ● M



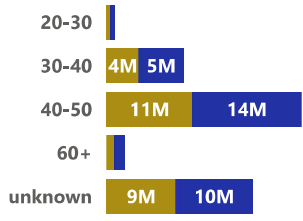
Revenue by Educationlevel

Gender ● F ● M



Revenue by AgeGroup

Gend... ● F ● M



Revenue by AgeGroup

Gender ● F ● M

