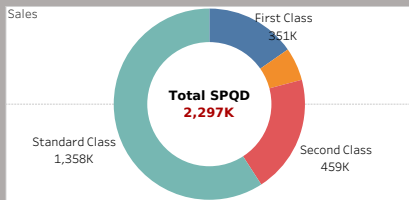
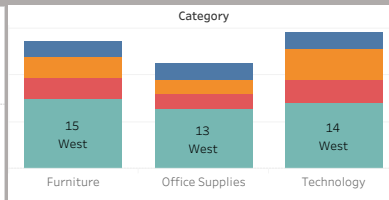


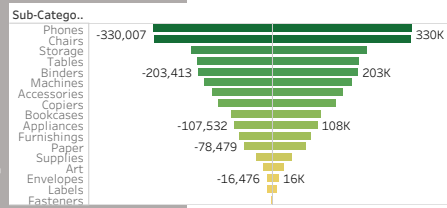
Shipmode wise SPQD



Stacked Column



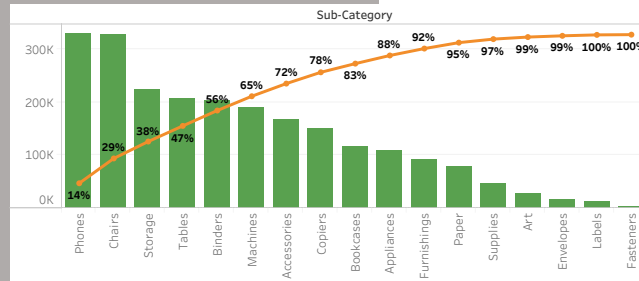
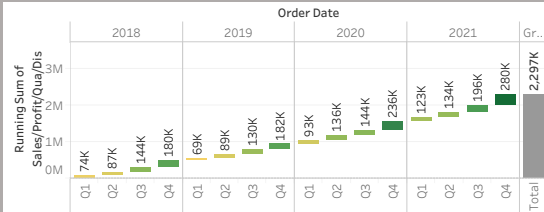
Funnel Chart



SPQD Timeline

[Click here to go back to the Main Page](#)

Sub-category SPQD



Sales

\$2,297K

Profit

\$286K

Margin

12.03%

Return

5.01%