

Credit Card Customer Report

Avg Trans
Amount

4.4K

Rating

3.19

Total customer

10.3K

Avg Age

46.3

Avg Utilization

27.5%

Avg Income

57.1K

Avg Cr Limit

8642

Q1

Q2

Q3

Q4

Rahul Kumar Ramavat

Week Start Day

All

Blue

Platinum

Gold

Silver

Mid

Low

High

M

F

Married

3.0K

2.2K

Single

2.6K

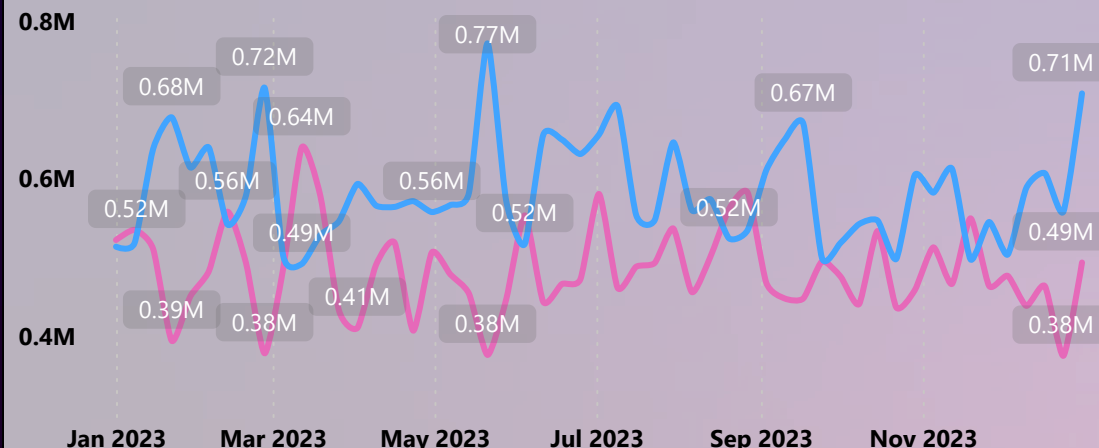
1.8K

Unknown

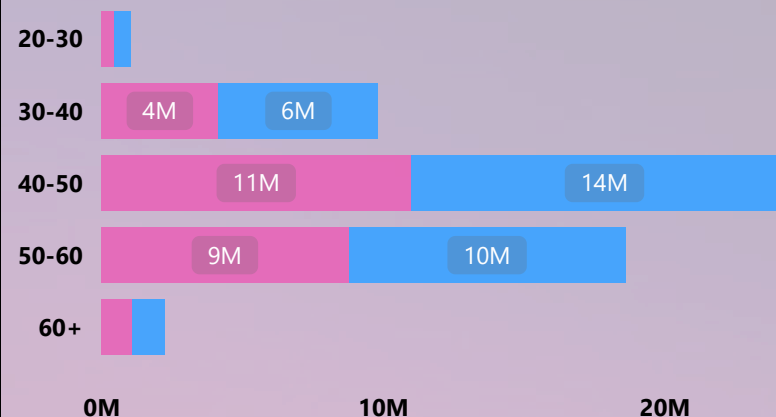
0K

5K

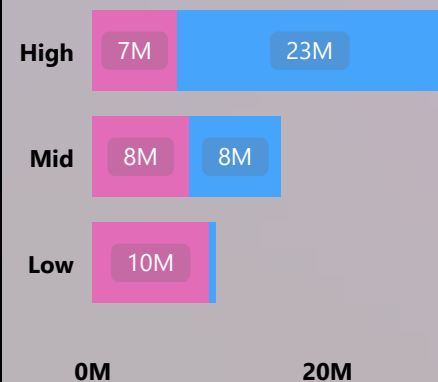
Revenue By Gender



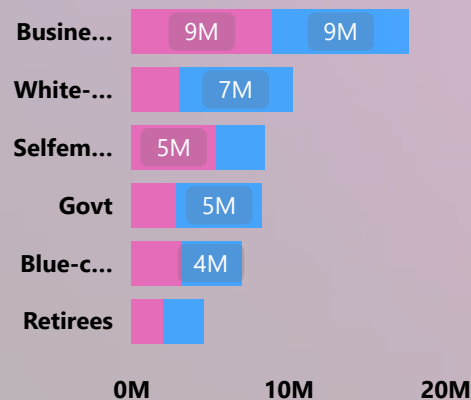
Revenue by Age Group



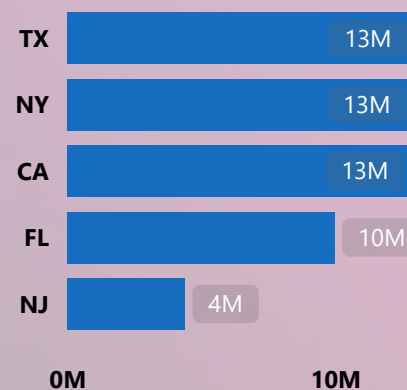
Revenue by Income Level



Revenue by Occupation



Top 5 States



customer_job	Sum of Revenue	Sum of income	Sum of total_trans_amt
Businessman	17697472	190350431	14538883
White-collar	10283124	105618475	8359688
Selfemployed	8542826	77659931	6640301
Govt	8335534	90834727	6701573
Blue-collar	7040606	73516911	5602930
Retirees	4617448	49619308	3689646
Total	56517011	587599783	45533021