



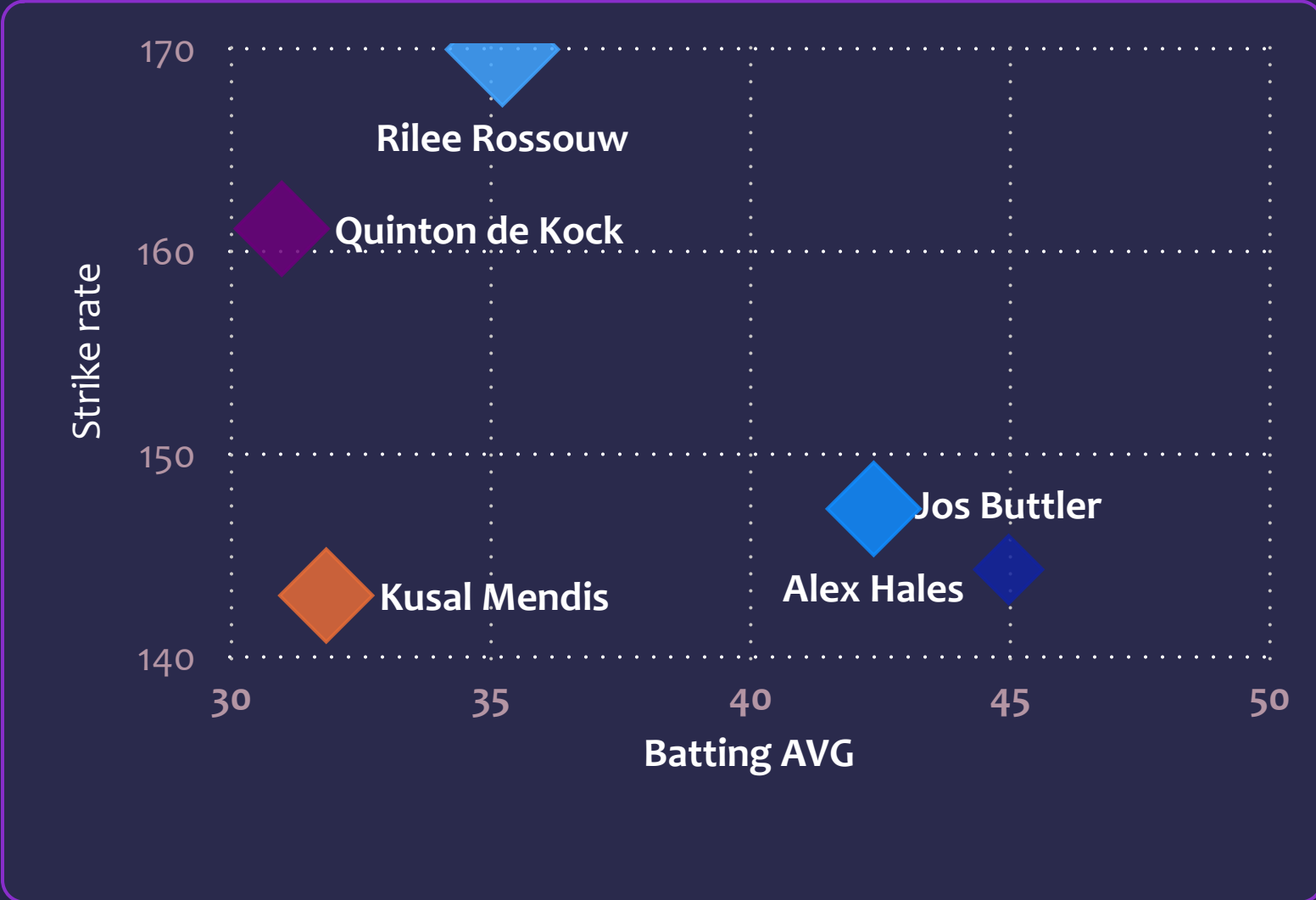
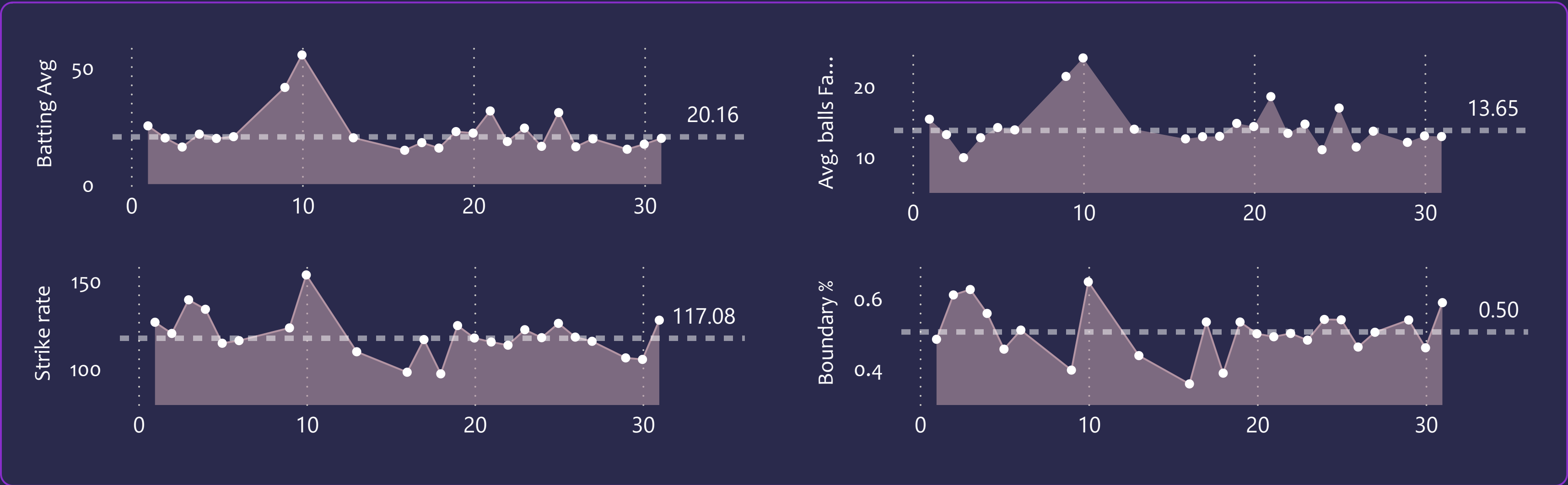
Power Hitters/Openers

Qualifier

Super 12

Select Player(s) by clicking the player's name to see their individual or combined strength.

Name	Team	Batting Style	Innings Batted	Balls faced	Runs	Batting S/R	Batting Position	Batting AVG
Rilee Rossouw	South Africa	Left hand Bat	4	83	141	169.88	3.00	35.25
Quinton de Kock	South Africa	Left hand Bat	5	77	124	161.04	2.00	31.00
Alex Hales	England	Right hand Bat	6	144	212	147.22	2.00	42.40
Jos Buttler	England	Right hand Bat	6	156	225	144.23	1.00	45.00
Kusal Mendis	Sri Lanka	Right hand Bat	8	156	223	142.95	2.00	31.86
Michael Jones	Scotland	Right hand Bat	3	77	110	142.86	2.00	36.67





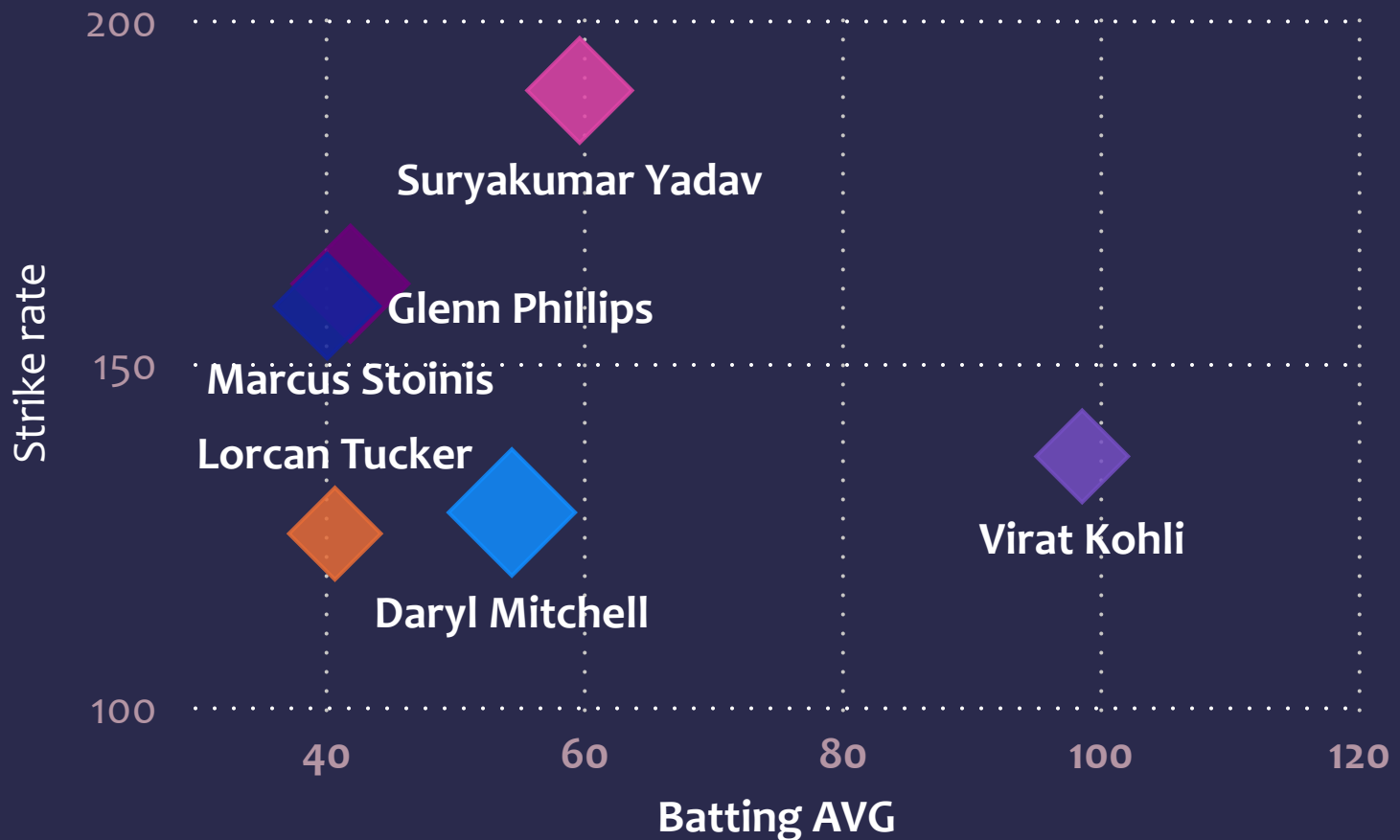
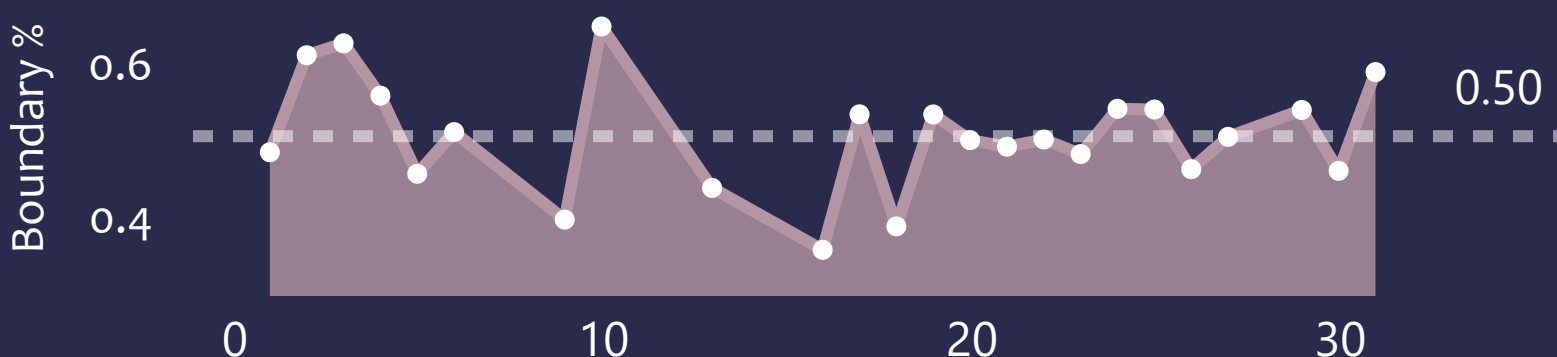
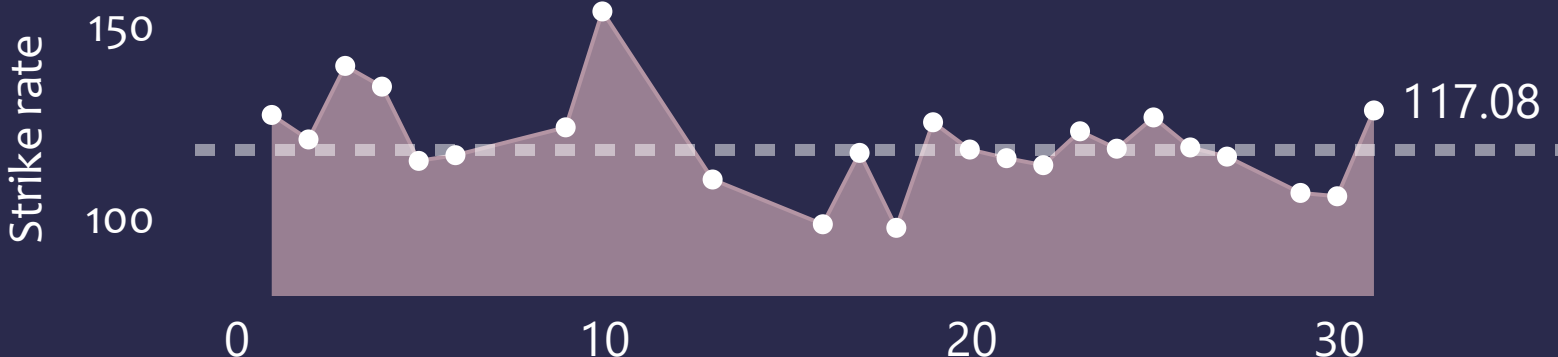
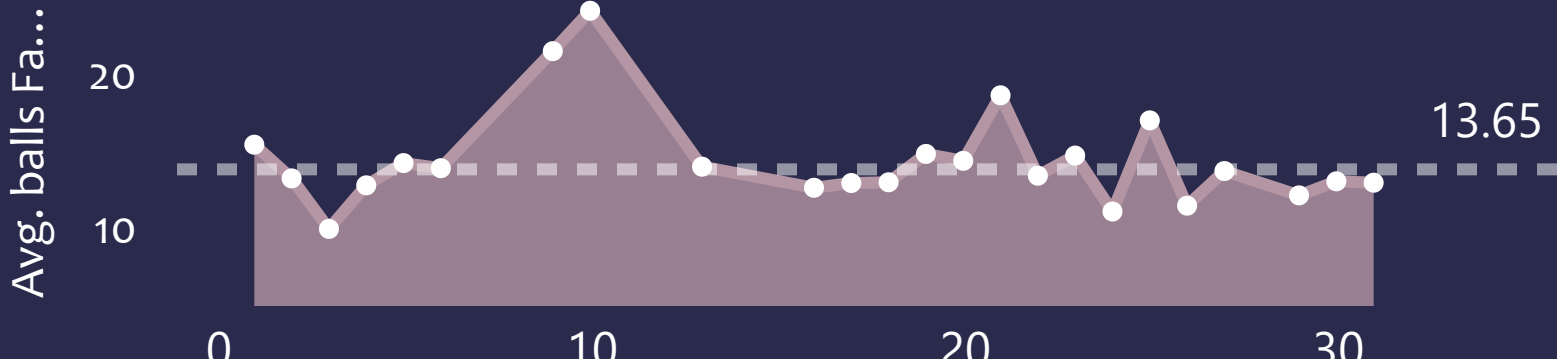
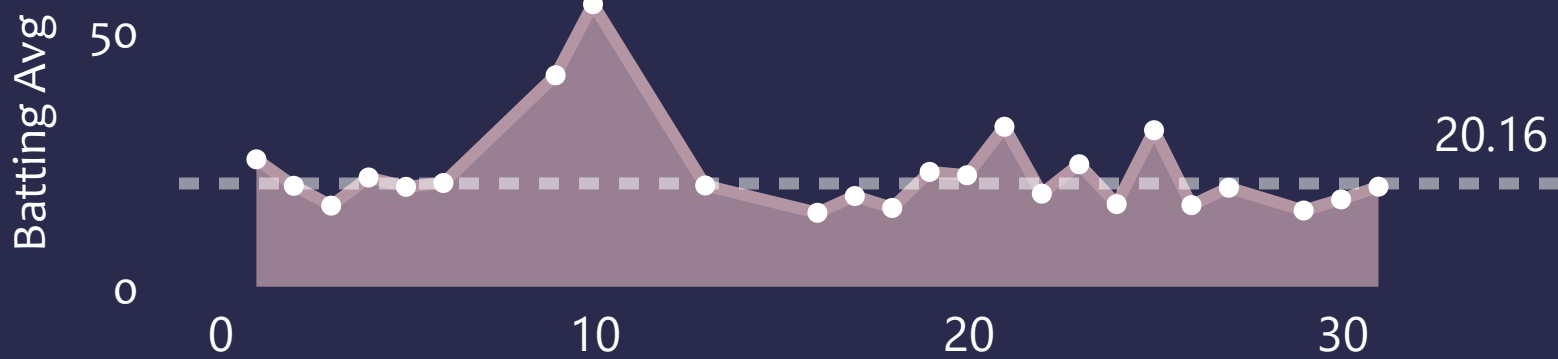
Anchors/Middle Order

Qualifier

Super 12

Select Player(s) by clicking the player's name to see their individual or combined strength.

Name	Team	Batting Style	Innings Batted	Balls faced	Runs	Batting S/R	Batting Position	Batting AVG	Boundary %
Virat Kohli	India	Right hand Bat	6	217	296	136.41	3.00	98.67	0.50
Suryakumar Yadav	India	Right hand Bat	6	126	239	189.68	4.00	59.75	0.66
Lorcan Tucker	Ireland	Right hand Bat	7	163	204	125.15	3.00	40.80	0.49
Glenn Phillips	New Zealand	Right hand Bat	5	127	201	158.27	4.00	40.20	0.62
Marcus Stoinis	Australia	Right hand Bat	4	78	126	161.54	5.00	42.00	0.65
Daryl Mitchell	New Zealand	Right hand Bat	4	85	109	128.24	6.00	54.50	0.24





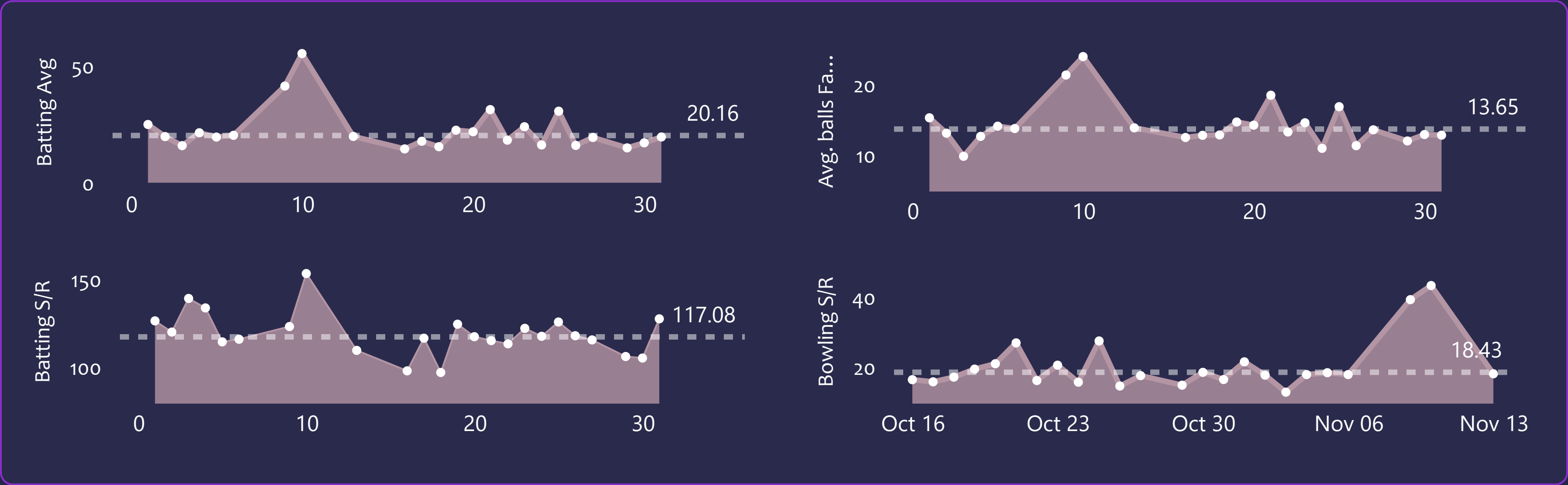
Finisher/Lower Order Anchors

Qualifier

Super 12

Select Player(s) by clicking the player's name to see their individual or combined strength.

Name	Team	Batting Style	Bowling Style	Innings Batted	Runs	Balls faced	Batting AVG	Batting S/R	Innings Bowled	Wickets	Strike Rate	Maiden	Economy
Sikandar Raza	Zimbabwe	Right hand Bat	Right arm Offbreak	8	219	148	27.38	147.97	8	10	14.40	0	6.50
Curtis Campher	Ireland	Right hand Bat	Right arm Medium fast	6	126	77	25.20	163.64	4	2	24.00	0	9.25
Hardik Pandya	India	Right hand Bat	Right arm Medium fast	5	128	97	25.60	131.96	6	8	13.50	0	8.11
Glenn Maxwell	Australia	Right hand Bat	Right arm Offbreak	4	118	73	39.33	161.64	2	3	6.33	0	6.00
Marcus Stoinis	Australia	Right hand Bat	Right arm Medium	4	126	78	42.00	161.54	4	1	54.00	0	9.67



Power Hitters

Anchors

Finisher

All Rounder

Fast Bowlers



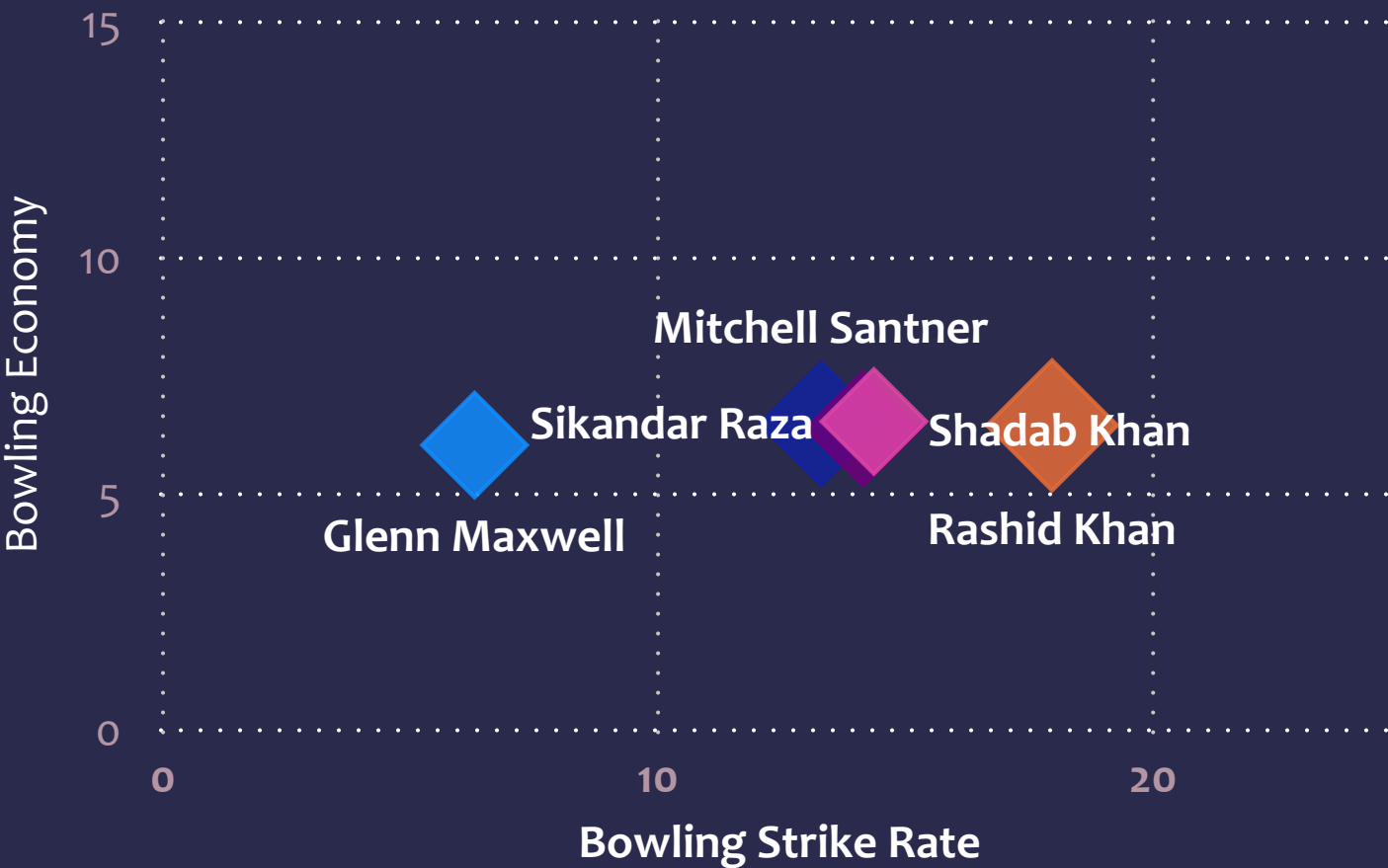
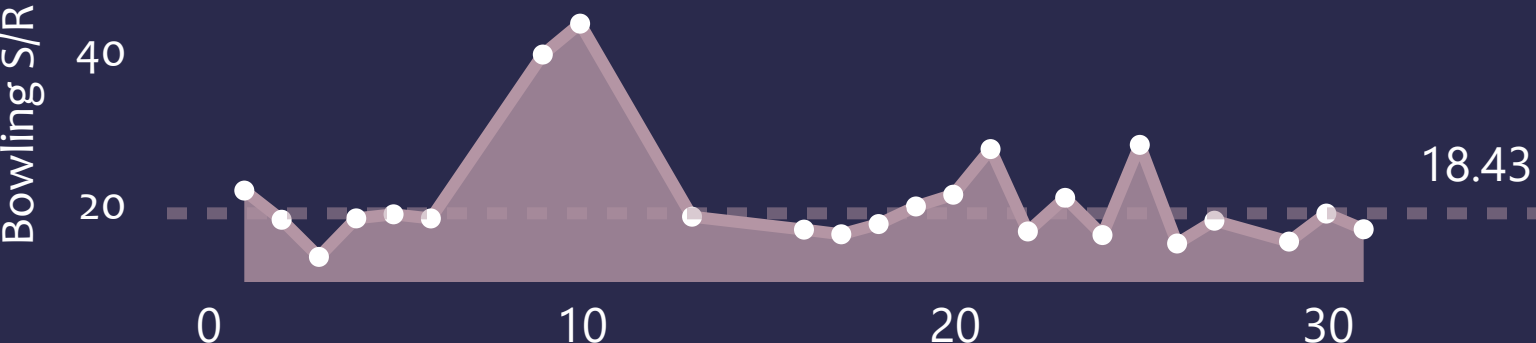
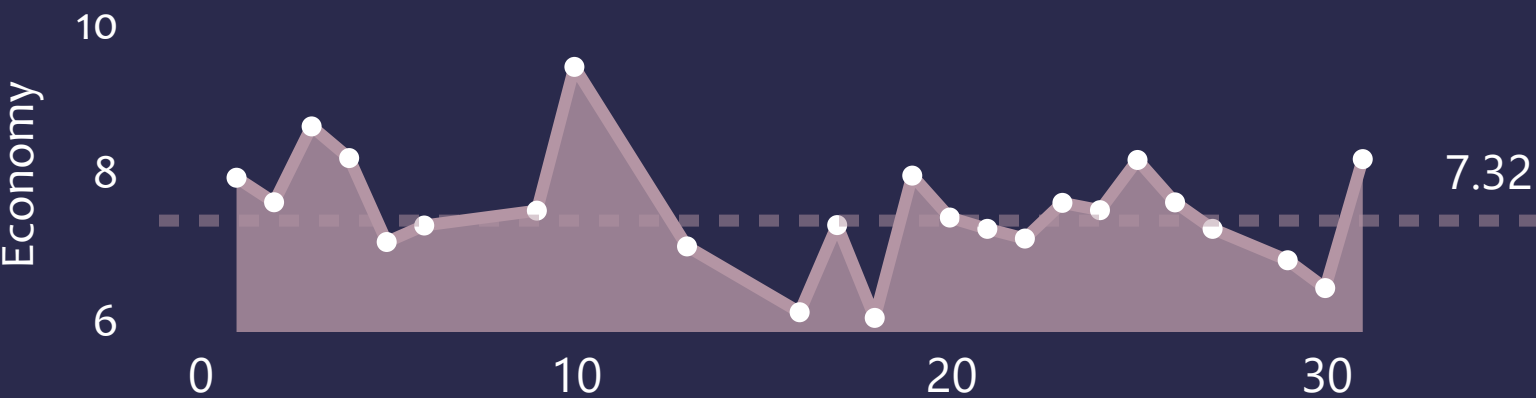
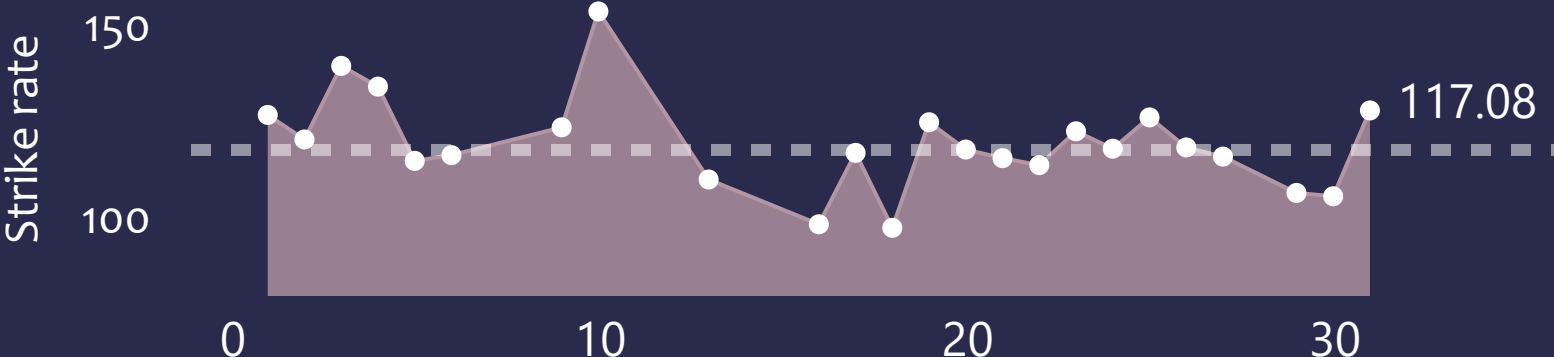
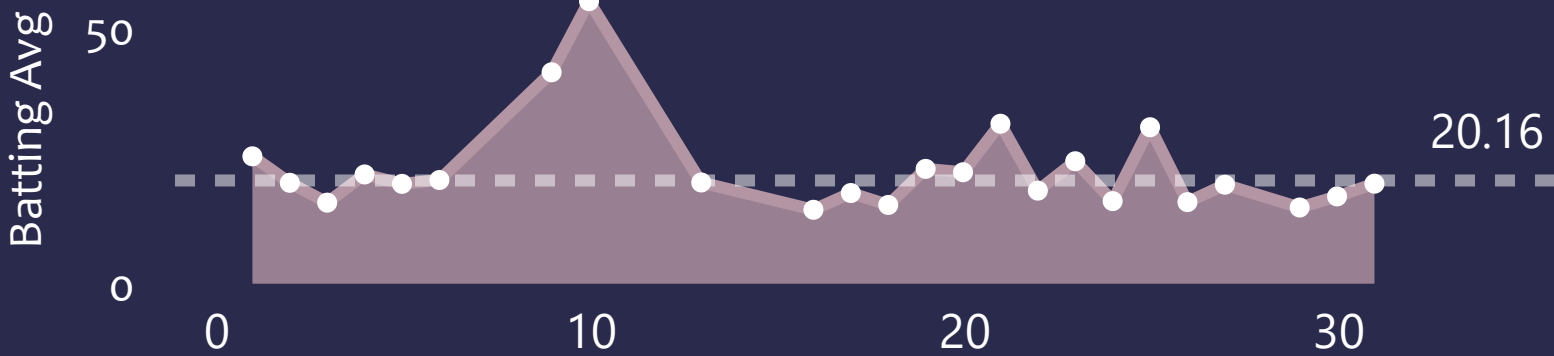
All Rounder/Lower Order

Qualifier

Super 12

Select Player(s) by clicking the player's name to see their individual or combined strength.

Name	Team	Batting Style	Bowling Style	Innings Batted	Runs	Batting AVG	Batting S/R	Innings Bowled	Balls Bowled	Wickets	Bowling S/R	Maiden	Economy
Shadab Khan	Pakistan	Right hand Bat	Legbreak	6	98	24.50	168.97	7	156	11	14.18	0	6.35
Sikandar Raza	Zimbabwe	Right hand Bat	Right arm Offbreak	8	219	27.38	147.97	8	144	10	14.40	0	6.50
Mitchell Santner	New Zealand	Left hand Bat	Slow Left arm Orthodox	3	27	27.00	168.75	5	120	9	13.33	0	6.45
Rashid Khan	Afghanistan	Right hand Bat	Legbreak Googly	3	57	28.50	178.13	3	72	4	18.00	0	6.42







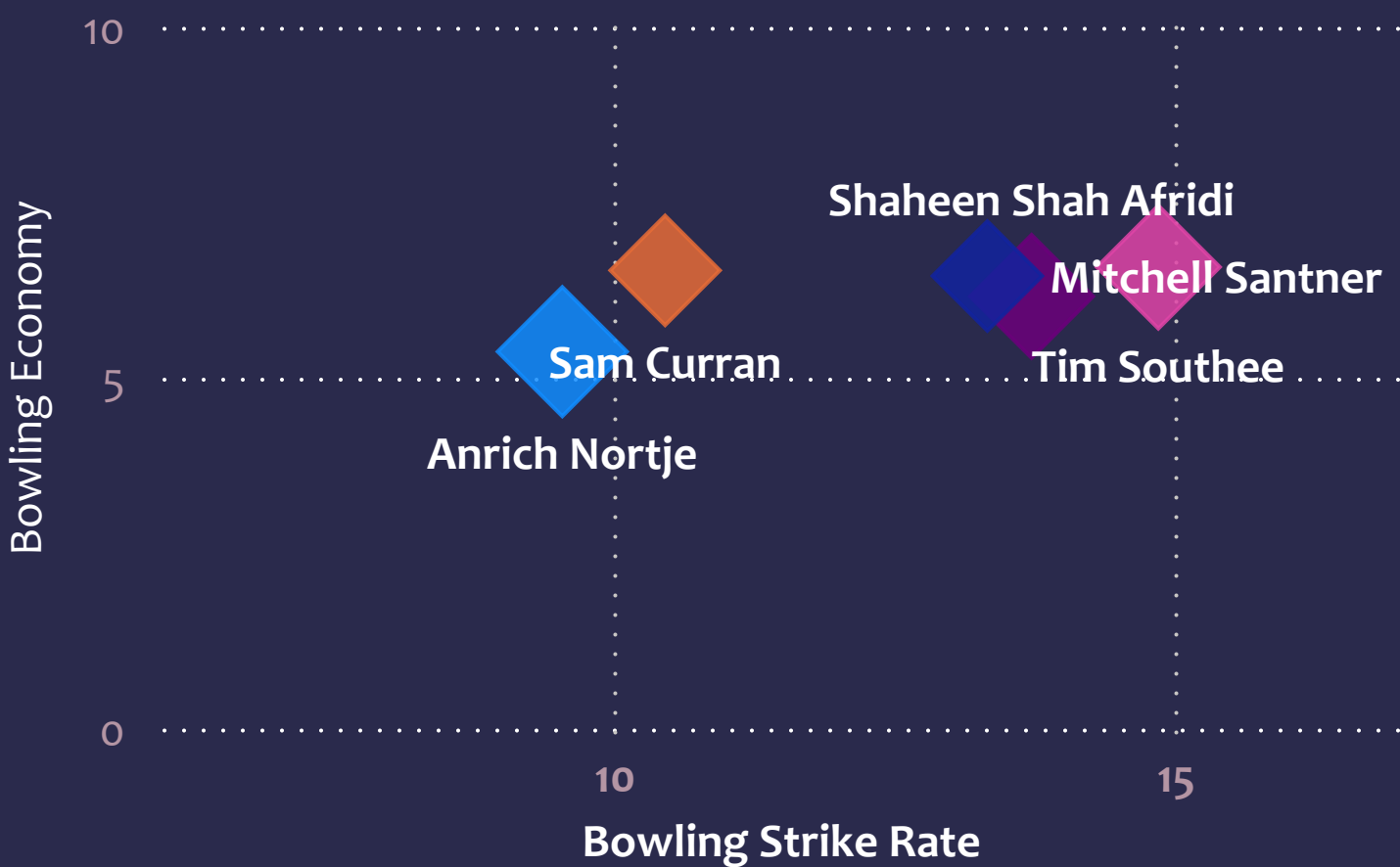
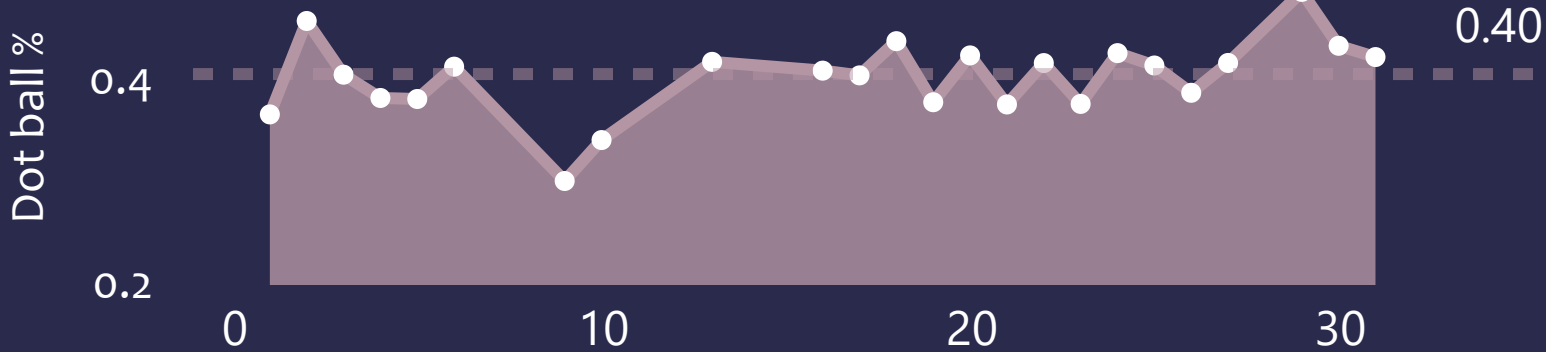
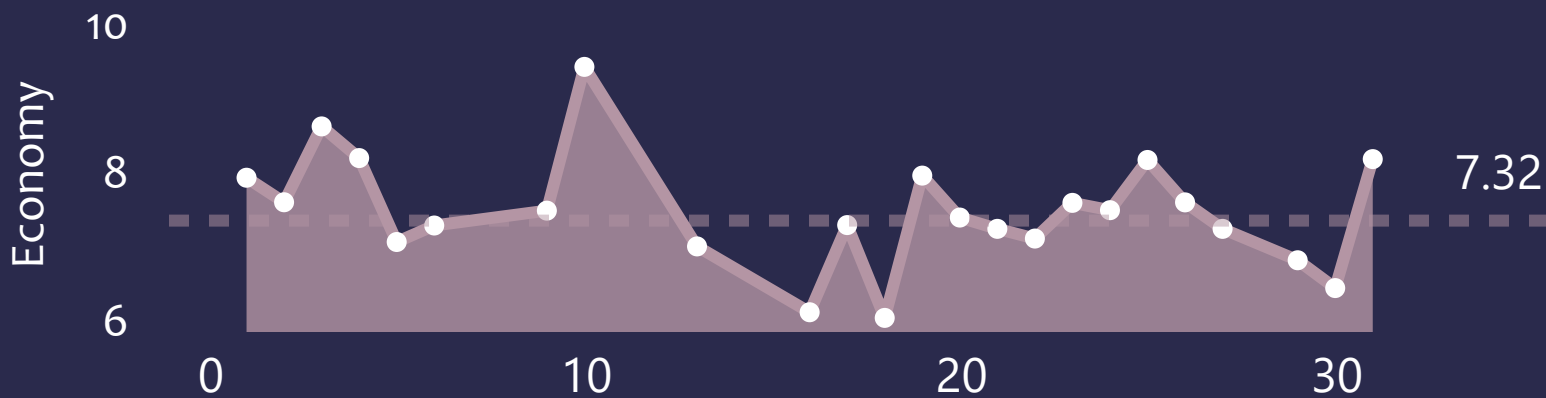
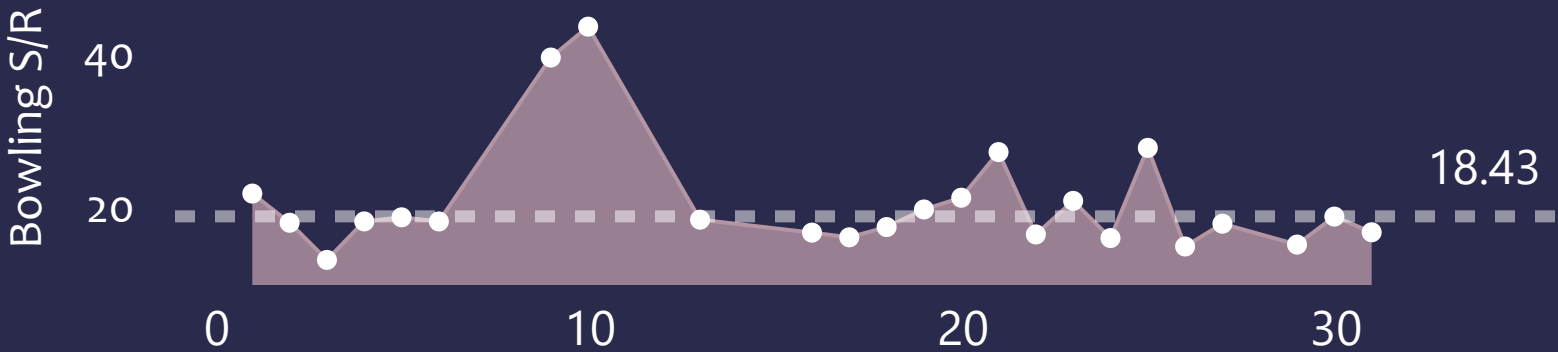
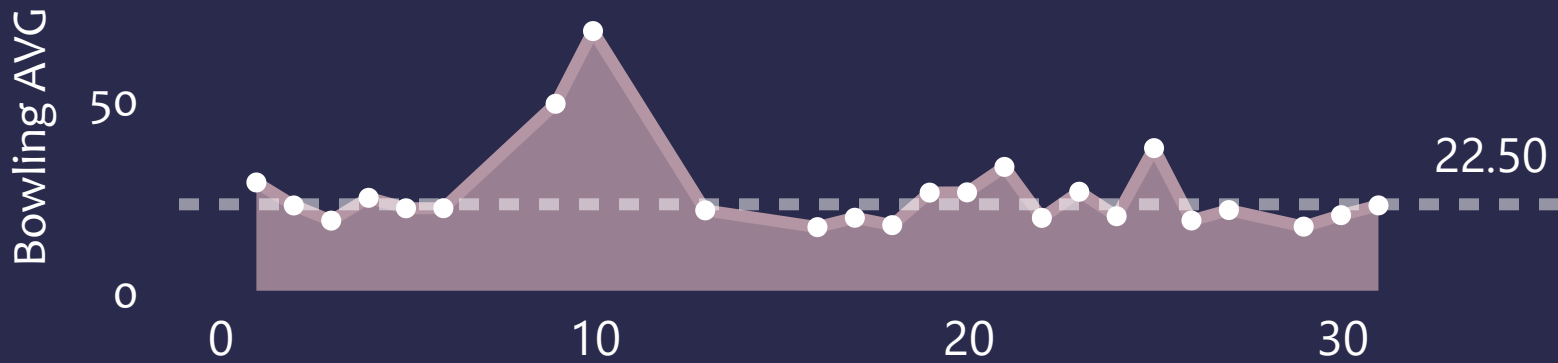
Specialist Fast Bowlers

Qualifier

Super 12

Select Player(s) by clicking the player’s name to see their individual or combined strength.

Name	Team	Batting Style	Bowling Style	Innings Bowled	Balls Bowled	Runs Conceded	Wickets	Economy	Bowling Average	Bowling S/R	Dot ball %	Maiden
Shaheen Shah Afridi	Pakistan	Left hand Bat	Left arm Fast	7	151	155	11	6.16	14.09	13.73	0.46	0
Sam Curran	England	Left hand Bat	Left arm Medium fast	6	136	148	13	6.53	11.38	10.46	0.49	0
Tim Southee	New Zealand	Right hand Bat	Right arm Medium fast	5	104	114	7	6.58	16.29	14.86	0.50	1
Anrich Nortje	South Africa	Right hand Bat	Right arm Fast	5	105	94	11	5.37	8.55	9.55	0.55	0



Player Analysis

Final 11

Select Your Final 11

☐ Aaron Finch

☐ Aayan Afzal Khan

☐ Adam Zampa

☐ Adil Rashid

☐ Afif Hossain

☐ Ahmed Raza

☐ Aiden Markram

☐ Akeal Hosein

☐ Alex Hales

☐ Alishan Sharafu

☐ Alzarri Joseph

☐ Andy Balbirnie

☒ Anrich Nortje

☐ Arshdeep Singh

☐ Aryan Lakra

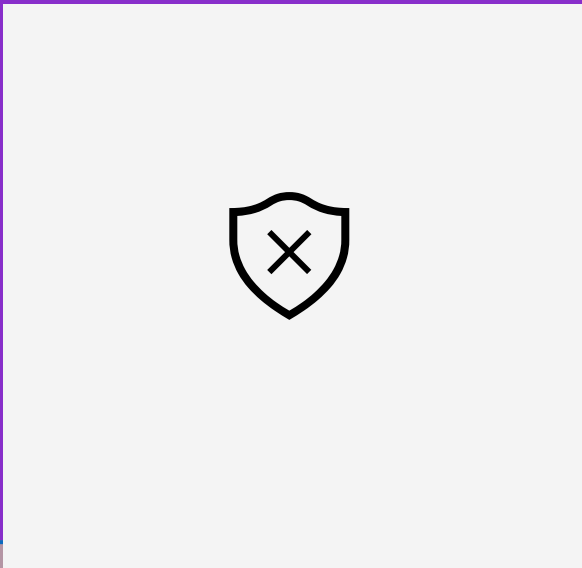
☐ Ashton Agar

☐ Asif Ali

☐ Axar Patel

☐ Azmatullah Omarzai

Name	Team	Batting Style	Bowling Style	Batting AVG	Bowling AVG	Batting S/R	Bowling S/R	Playing Role	Bowling Economy
▲ Anrich Nortje	South Africa	Right hand Bat	Right arm Fast	5.00	8.55	83.33	9.55	Bowler	5.37
Glenn Phillips	New Zealand	Right hand Bat	Right arm Offbreak	40.20		158.27		Wicketkeeper Batter	
Jos Buttler	England	Right hand Bat		45.00		144.23		Wicketkeeper Batter	
Marcus Stoinis	Australia	Right hand Bat	Right arm Medium	42.00	87.00	161.54	54.00	Batting Allrounder	9.67
Rilee Rossouw	South Africa	Left hand Bat	Right arm Offbreak	35.25		169.88		Top order Batter	
Sam Curran	England	Left hand Bat	Left arm Medium fast	12.00	11.38	85.71	10.46	Allrounder	6.53
Shadab Khan	Pakistan	Right hand Bat	Legbreak	24.50	15.00	168.97	14.18	Allrounder	6.35
Shaheen Shah Afridi	Pakistan	Left hand Bat	Left arm Fast	11.00	14.09	183.33	13.73	Bowler	6.16
Sikandar Raza	Zimbabwe	Right hand Bat	Right arm Offbreak	27.38	15.60	147.97	14.40	Batting Allrounder	6.50
Suryakumar Yadav	India	Right hand Bat	Right arm Medium, Right arm Offbreak	59.75		189.68		Batter	
Virat Kohli	India	Right hand Bat	Right arm Medium	98.67		136.41		Top order Batter	
Total	Australia	Left hand Bat		39.60	14.12	154.54	13.09	Allrounder	6.47



Allrounder

Aaron Finch  
Afghanistan

13.65

Avg. Balls Faced

20.16

Batting Avg

117.08

Batting S/R

0.50

Boundary %

Batting AVG

T20I # 1839

23.31

T20I # 1840

13.73

T20I # 1841

28.22

T20I # 1842

21.14

T20I # 1843

14.33

T20I # 1844

22.60

Batting S/R

T20I # 1839

135.87

T20I # 1840

90.75

T20I # 1841

120.95

T20I # 1842

122.82

T20I # 1843

107.05

T20I # 1844

150.67

AVG Ball Faced

T20I # 1839

13.94

T20I # 1840

12.61

T20I # 1841

16.15

T20I # 1842

13.39

T20I # 1843

11.48

T20I # 1844

9.38

Boundry %

T20I # 1839

0.57

T20I # 1840

0.39

T20I # 1841

0.43

T20I # 1842

0.53

T20I # 1843

0.49

T20I # 1844

0.65